SITE 18A. NORTHSHORE HAMILTON, QUEENSLAND

MULTI-RESIDENTIAL DEVELOPMENT



DRAWING LIST

TP2-0000 - PROJECT INFORMATION TP2-0001 DRAWING REGISTER TP2-0002 DEVELOPMENT SUMMARY

COMPLIANCE WITH PLANNING REQUIREMENTS

COMPLIANCE WITH PLANNING REQUIREMENTS - LANDSCAPE AREAS

COMPLIANCE WITH PLANNING REQUIREMENTS - COMMUNAL OPEN SPACES

AREA SUMMARY - TYPICAL LEVEL

TP2-0100 - SITE PLANS

LOCATION PLAN TP2-0102 SURVEY PLAN TP2-0103 PROPOSED SITE PLAN

TP2-0300 - GFA PLANS GFA PLANS TP2-0301

TP2-0302 GFA PLANS

TP2-0400 - UNIVERSAL APARTMENTS

UNIVERSAL APARTMENTS - GA PLANS TP2-0402 UNIVERSAL APARTMENTS - APT PLANS

TP2-1000 - GENERAL ARRANGEMENT PLANS

BASEMENT 01 GROUND LEVEL LEVEL 1 PODIUM LEVEL 2-8 (TYP. TOWER) TP2-1013 LEVEL 9-11

TP2-1014 ROOF

TP2-2000 - BUILDING ELEVATIONS

ELEVATION - NORTH + SOUTH TP2-2002 ELEVATION - EAST + WEST

TP2-3000 - BUILDING SECTIONS

BUILDING SECTIONS BUILDING SECTIONS

TP2-3003 BUILDING SECTIONS

TP2-4000 - MATERIAL PALETTE TP2-4001 MATERIAL PALETTE

TP2-9000 - SHADOW STUDIES

TP2-9001 SHADOW DIAGRAMS - JUNE 21 - 9AM + 12PM TP2-9002 SHADOW DIAGRAMS - JUNE 21 - 3PM

TP2-9003 SHADOW DIAGRAMS - DECEMBER 22 - 9AM + 12PM

TP2-9004 SHADOW DIAGRAMS - DECEMBER 22 - 3PM

Builders / Contractors shall verify all dimensions before any work commences. Dimensions shown are nominal. Figured dimensions shall take precedence over scaled dimensions. Any discrepancies are to be made known to the Architects / Designers studio prior to any works commencing on site. All shop drawings shall be submitted for review and manufacture shall not commence prior to the return of stamped shop drawings.

© Carr Architecture ABN 47 099 953 205 © Carr Interiors ABN 56 126 212 575

GENERAL NOTES

TP1 16/12/2024 DA ISSUE

Rev Date Chkd Reason for Issue

Based on Drawings Received:

TOWN PLANNING ISSUE

NOT FOR CONSTRUCTION



+61 3 9665 2300

melb@carr.net.au carr.net.au

Project	NORTHSHORE HAMILTON
	SITE 18A
Title	DRAWING REGISTER

Project No 24047 Date 16/12/2024 Dwg No TP2-0001 Drawn By CE Chkd CE Rev

24047 Northshore Hamilton, Queensland 16/12/2024

- The following areas relate to Site 18a, 260 Macarthur Ave, Hamilton QLD 4007

Area Summary	Area (sqm)
SITE AREA	812
TOTAL GFA ABOVE GROUND	18,79
PLOT RATIO	2.3
TOTAL NSA	15,99
TOTAL APARTMENTS	17
TOTAL INDOOR AMENITY	53
TOTAL OUTDOOR AMENITY	2,44
TOTAL CARSPACES	279
TOTAL BIKE SPACES	22

SITE ARE	EA 8120) sqm																_								
						BUILDING	GONE (EAST)			BUILDING TV	VO (NORTH)			TO	TAL APARTME	ENTS										
LEVEL	. TYPE	GFA (sqm)	NSA (sqm)	POS (sqm)	1 BED	2 BED	3 BED	TOTAL APT	1 BED	2 BED	3 BED	TOTAL APT	1 BED	2 BED	3 BED	TOTAL APT	TOTAL EDQ	INDOOR AMENITY	OUTDOOR AMENITY		SERVICES/PLANT/E	GLAR (sqm)	CARPARK AREA	CAR SPACES	CAR SPACES (Retail /	BICYCLE SPACES
																	APARTMENTS	(sqm)	(sqm)	(sqm)	QUIPMENT/STORE		(sqm)	(Residential incl	Visitors)	
																					(sqm)			Visitors)		
12	AMENITIES / PLANT	169																12	9:	2 4	9 27	7 1				
11	RESIDENTIAL	879	812	162	2	1	7	1 9					1	7	1	1 9	1			6	57	' 1				
10	RESIDENTIAL	879	812	162	2	1	7	1 9					1	7	1	1 9	1	1		6	57	'1				
9	RESIDENTIAL	879	812	162	2	1	7	1 9					1	7	1	1 9	1			6	67 41	8				
8	RESIDENTIAL	1,757	1,623	328	3	1	7	1 9		1 7	1	9	2	14	2	2 18	2	2		13	34 14	11				
7	RESIDENTIAL	1,757	1,623	328	3	1	7	1 9		1 7	1	9	2	14	2	2 18	2	2		13	34 14	11				
6	RESIDENTIAL	1,757	1,623	328	3	1	7	1 9		1 7	1	9	2	14	2	2 18	2	2		13	34 14	11				
5	RESIDENTIAL	1,757	1,623	328	3	1	7	1 9		1 7	1	9	2	14	2	2 18	2	2		13	34 14	11				
4	RESIDENTIAL	1,757	1,623	328	3	1	7	1 9		1 7	1	9	2	14	2	2 18	2	2		13	34 14	11				
3	RESIDENTIAL	1,757	1,623	328	3	1	7	1 9		1 7	1	9	2	14	2	2 18	3 2	2		13	34 14	11				
2	RESIDENTIAL	1,757	1,623	328	3	1	7	1 9		1 7	1	9	2	14	2	2 18	3 2	2		13	34 14	11				
1	RESIDENTIAL	1,777	1,366	287	7 2	2	6	1 9		5	1	6	2	11	2	2 15	5 2	24	11 2,35	5 17	70 14	6				
G	RESIDENTIAL / RETAIL	1,908	828	313	3		1	1 2		1 3	2	6	1	4	3	3 8	3	17	'8	11	18 71	8 784	978		31	38
TOTAL	ABOVE GROUND	18,790	15,991	3.382	12	2	77 1:	2 101	8	B 57	10	75	20	134	22	176	19	53	9 2447	7 1.47	6 2.68	2 784	978		31	38
		,	10,001	0,002		_				-, -, -, -, -, -, -, -, -, -, -, -, -, -	,,,			10.1			, , ,			,,,,,	-, -,-		0,0			
											APA	ARTMENT MIX	11%	76%	13%	100%	11%	3								
											, , ,							.								
B1	CARPARK	34																		3	68	0	5954	23	9	183
TOTAL	BASEMENT	34																		3	4 68	0	5954	23	9	183

- General Notes:

 1 Outdoor amenity includes Landscape and Courtyard
 2 All area calculations are advisory only and all figures should be checked and verified by a licensed surveyor
 3 Gross floor area, for a building, means the total floor area of all storeys of the building, measured from the outside of the external walls and the centre of any common walls of the building, other than areas used for
 - a. building services, plant or equipment; or
 b. access between levels; or
 c. a ground floor public lobby; or
 d. a mall; or

 - e. parking, loading or manoeuvring vehicles; or unenclosed private balconies, whether roofed or not.
 4 Plot ratio Ratio of the gross floor area of a building on a site to the area of the site. Where the development includes dedication of land for a new roadway, the site area for calculating the plot ratio does not include the land to be dedicated for the new roadway.

Builders / Contractors shall verify all dimensions before any work commences. Dimensions shown are nominal. Figured dimensions shall take precedence over scaled dimensions. Any discrepancies are to be made known to the Architects / Designers studio prior to any works commencing on site. All shop drawings shall be submitted for review and manufacture shall not commence prior to the return of stamped shop drawings.

© Carr Architecture ABN 47 099 953 205 © Carr Interiors ABN 56 126 212 575

GENERAL NOTES

TP1 16/12/2024 DA ISSUE

Rev Date Chkd Reason for Issue

Based on Drawings Received:

TOWN PLANNING ISSUE

NOT FOR CONSTRUCTION



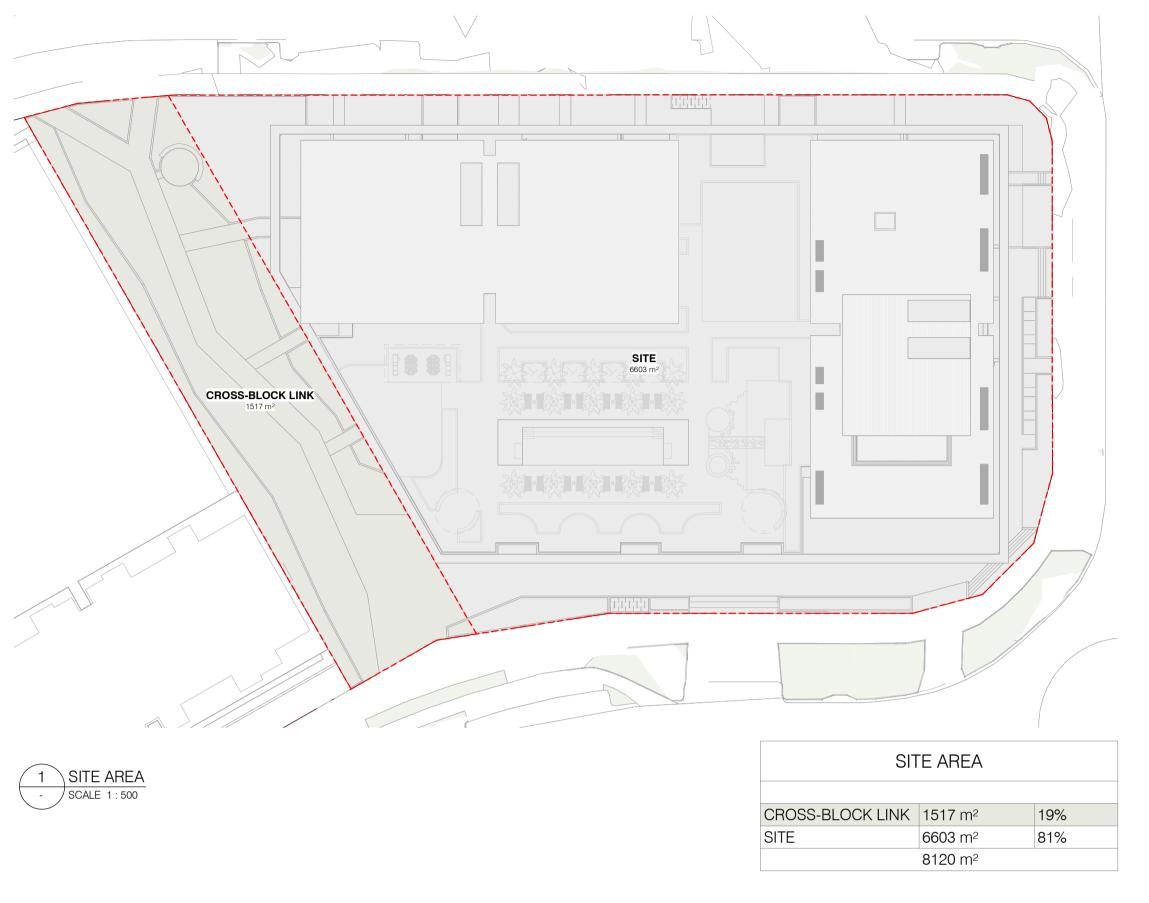
Project NORTHSHORE HAMILTON

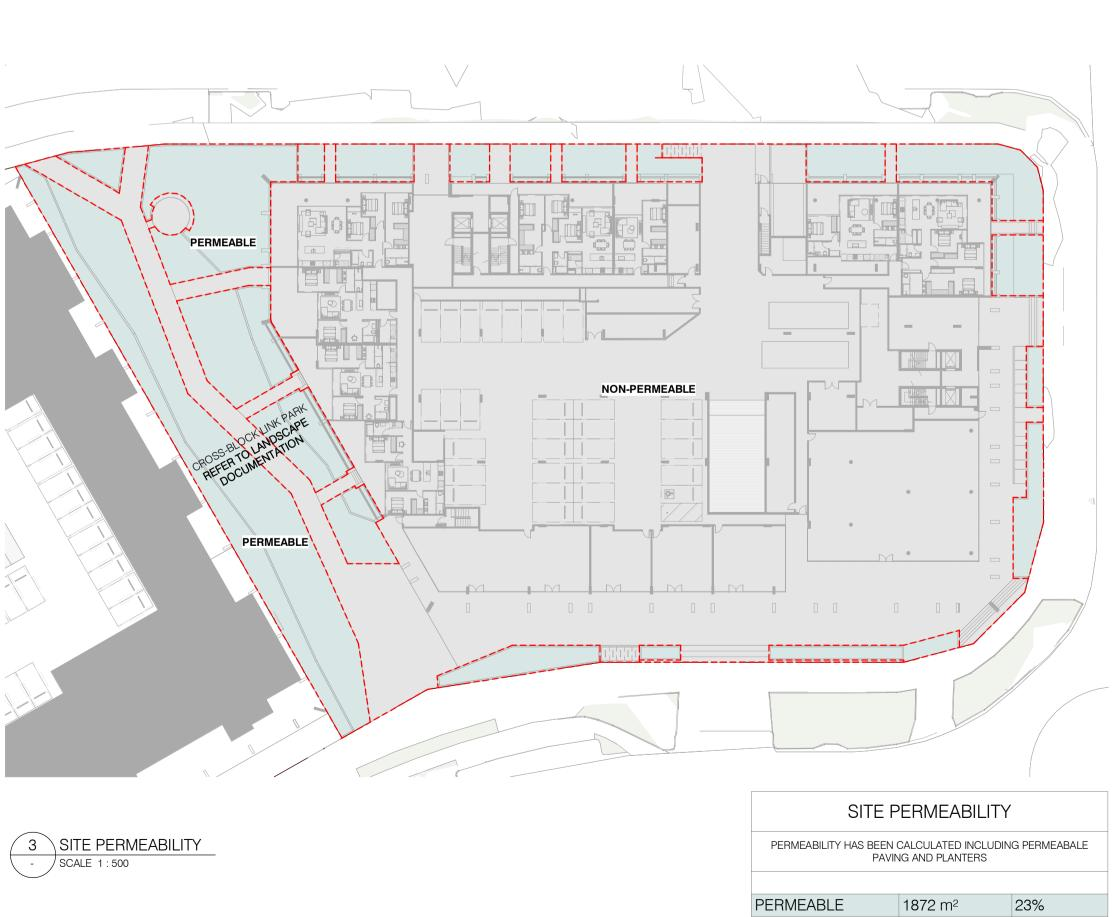
SITE 18A Title DEVELOPMENT SUMMARY

Project No 24047 Date 16/12/2024

Dwg No TP2-0002 Scale @ A1

Drawn By CE/ME Chkd ME Rev TP1

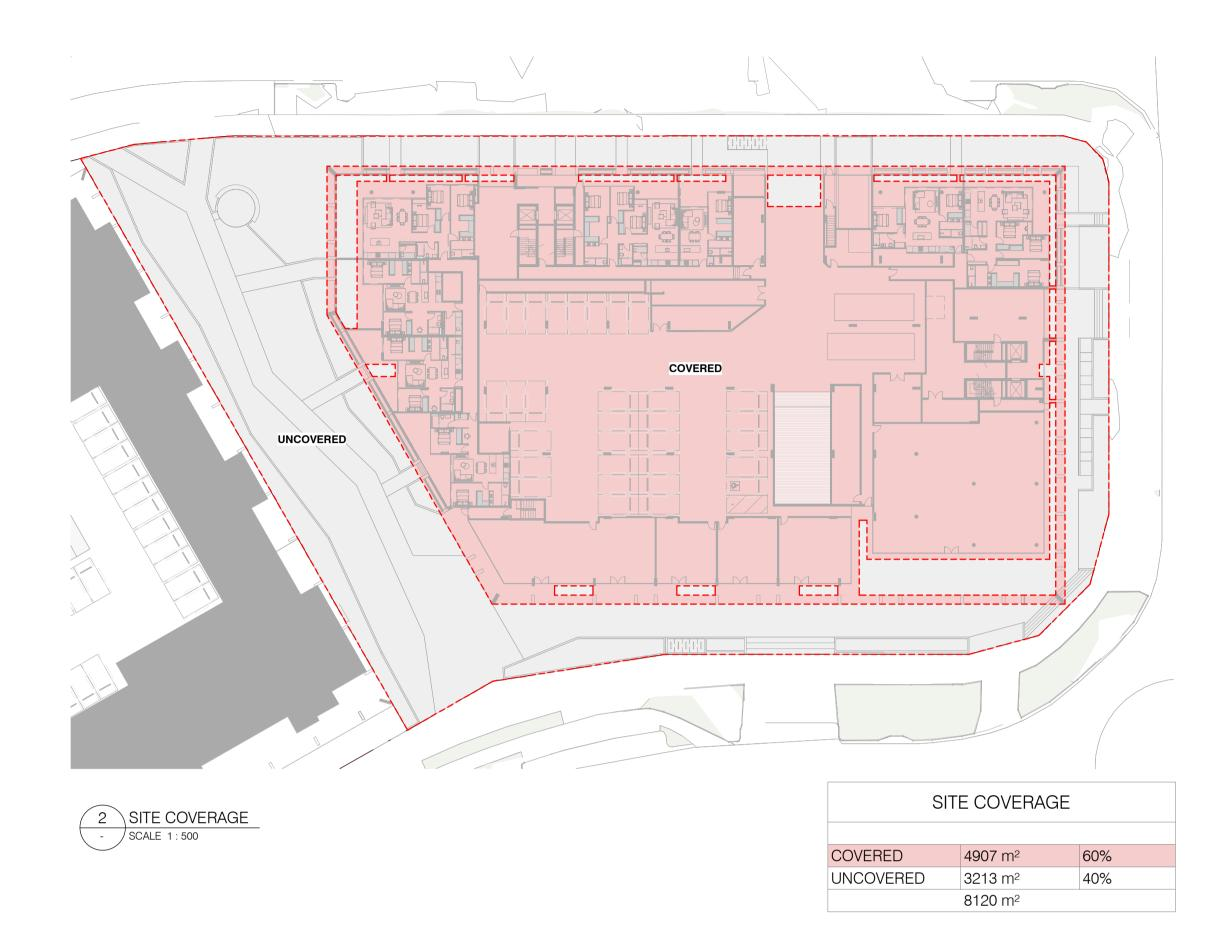


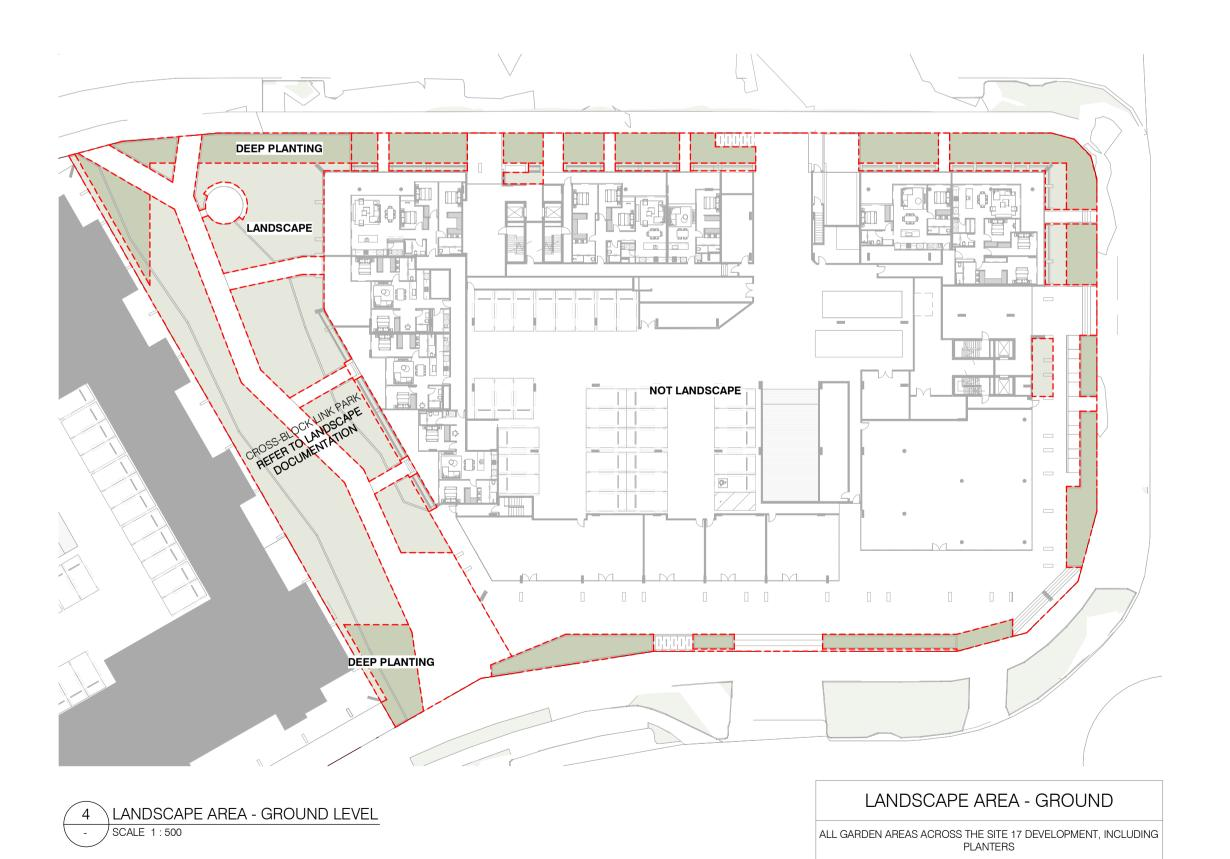


77%

NON-PERMEABLE 6248 m²

8120 m²





DEEP PLANTING

NOT LANDSCAPE

LANDSCAPE

770 m² 9% 1128 m² 14%

6222 m² 77%

8120 m²

Builders / Contractors shall verify all dimensions before any work commences. Dimensions shown are nominal. Figured dimensions shall take precedence over scaled dimensions. Any discrepancies are to be made known to the Architects / Designers studio prior to any works commencing on site. All shop drawings shall be submitted for review and manufacture shall not commence prior to the return of stamped shop drawings.

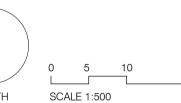
© Carr Architecture ABN 47 099 953 205 © Carr Interiors ABN 56 126 212 575

GENERAL NOTES

TP1 16/12/2024 DA ISSUE

Rev Date Chkd Reason for Issue

Based on Drawings Received:



TOWN PLANNING ISSUE

NOT FOR CONSTRUCTION

Level 4
31 Flinders Lane



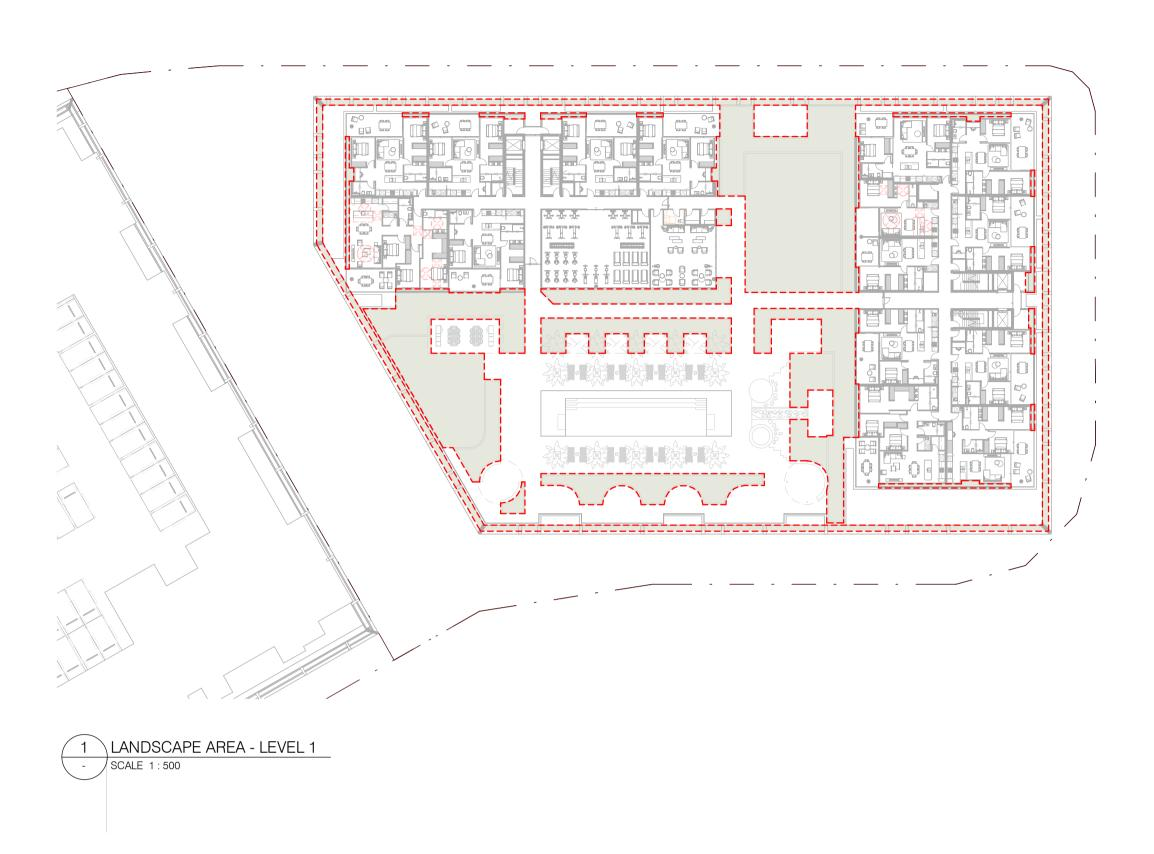
oject	NORTHSHORE HAMILTON
	SITE 18A

 Date
 16/12/2024
 Project No
 24047

 Scale @ A1 1:500
 Dwg No
 TP2-0003

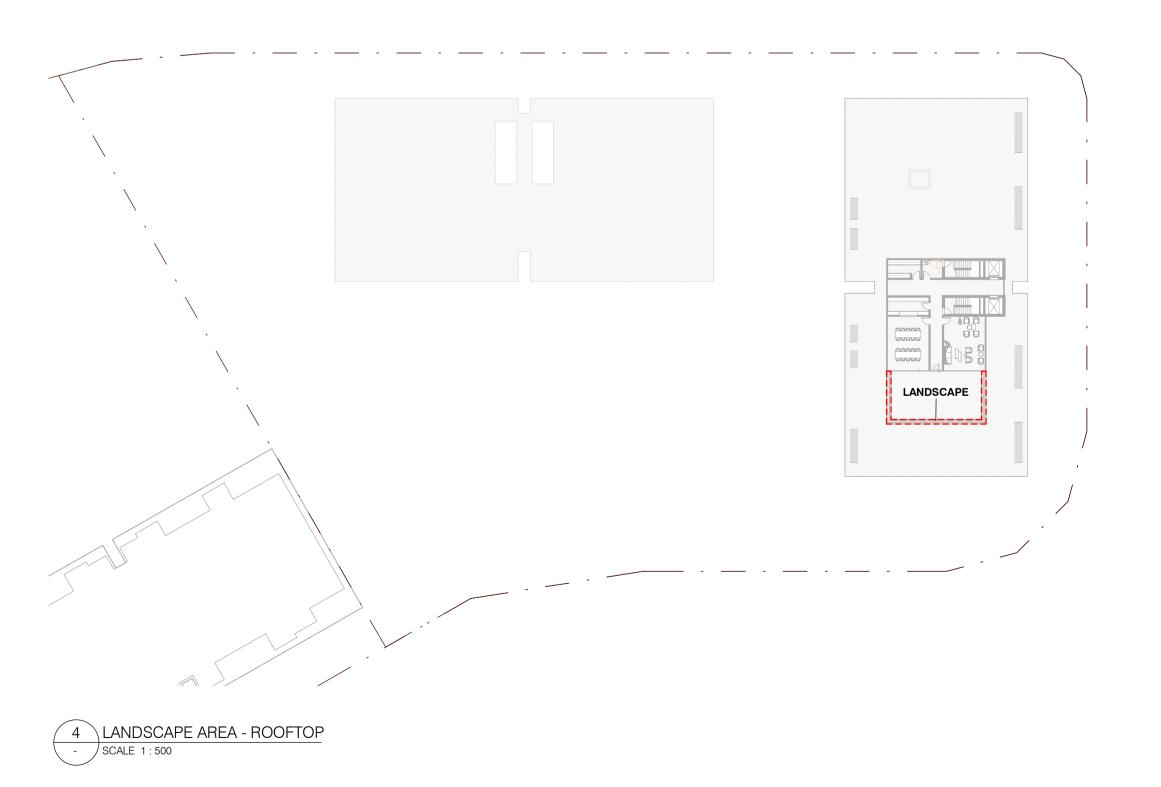
Drawn By ME Chkd CE Rev

COMPLIANCE WITH PLANNING REQUIREMENTS









PERIMETER PLANTING
 TO LEVEL 02 ONLY

Builders / Contractors shall verify all dimensions before any work commences. Dimensions shown are nominal. Figured dimensions shall take precedence over scaled dimensions. Any discrepancies are to be made known to the Architects / Designers studio prior to any works commencing on site. All shop drawings shall be submitted for review and manufacture shall not commence prior to the return of stamped shop drawings.

© Carr Architecture ABN 47 099 953 205 © Carr Interiors ABN 56 126 212 575

GENERAL NOTES

LANDSCAPE AREA - WHOLE BUILDING

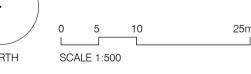
ALL GARDEN AREAS ACROSS THE SITE 17 DEVELOPMENT, INCLUDING PLANTERS

n ²
n ²
2
n ²

TP1 16/12/2024 DA ISSUE

Rev Date Chkd Reason for Issue

Based on Drawings Received:



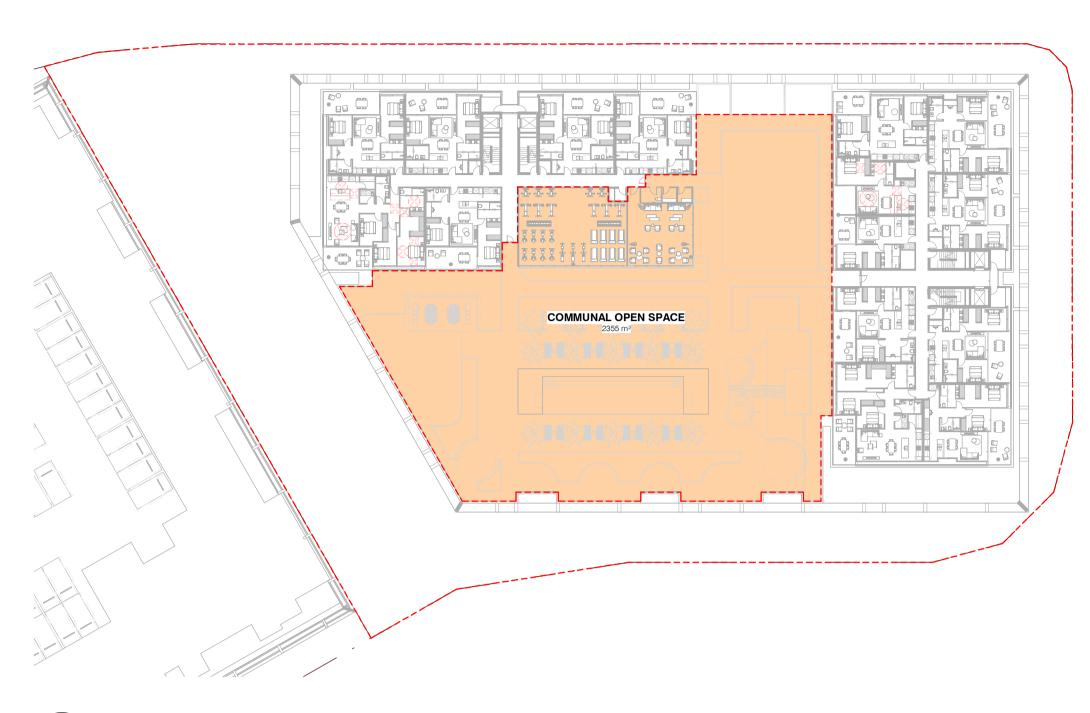
TOWN PLANNING ISSUE

NOT FOR CONSTRUCTION

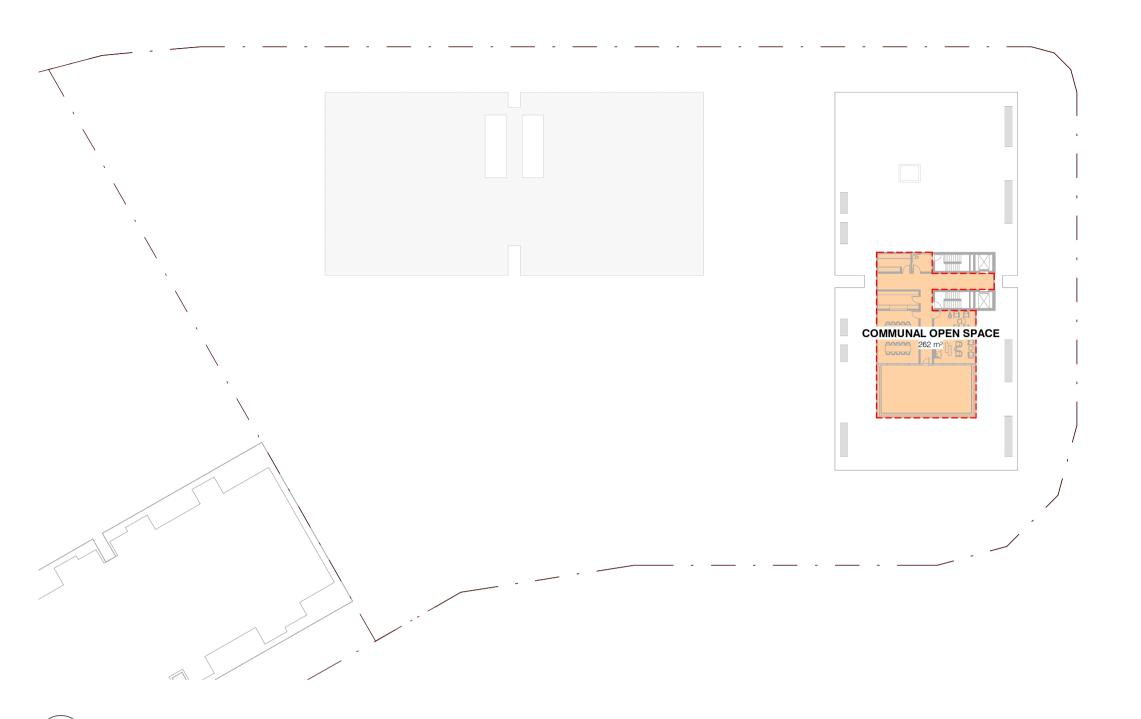


Project	NORTHSHORE HAMILTON
	SITE 18A
Title	COMPLIANCE WITH PLANNING REQUIREMENTS LANDSCAPE AREAS

Drawn By ME Chkd CE Rev







2 COMMUNAL OPEN SPACE - ROOFTOP - SCALE 1:500

Builders / Contractors shall verify all dimensions before any work Builders / Contractors shall verify all dimensions before any work commences. Dimensions shown are nominal. Figured dimensions shall take precedence over scaled dimensions. Any discrepancies are to be made known to the Architects / Designers studio prior to any works commencing on site. All shop drawings shall be submitted for review and manufacture shall not commence prior to the return of stamped shop drawings.

© Carr Architecture ABN 47 099 953 205 © Carr Interiors ABN 56 126 212 575

GENERAL NOTES

COMMUNAL OPEN SPACE

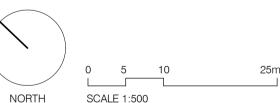
SITE 18A - LEVEL 1 2355 m² SITE 18A - LEVEL 12 262 m² 2616 m²

32.1% (OF SITE AREA INCLUDING CROSS-BLOCK LINK) 39.5% (OF SITE AREA EXCLUDING CROSS-BLOCK LINK)

TP1 16/12/2024 DA ISSUE

Rev Date Chkd Reason for Issue

Based on Drawings Received:



TOWN PLANNING ISSUE

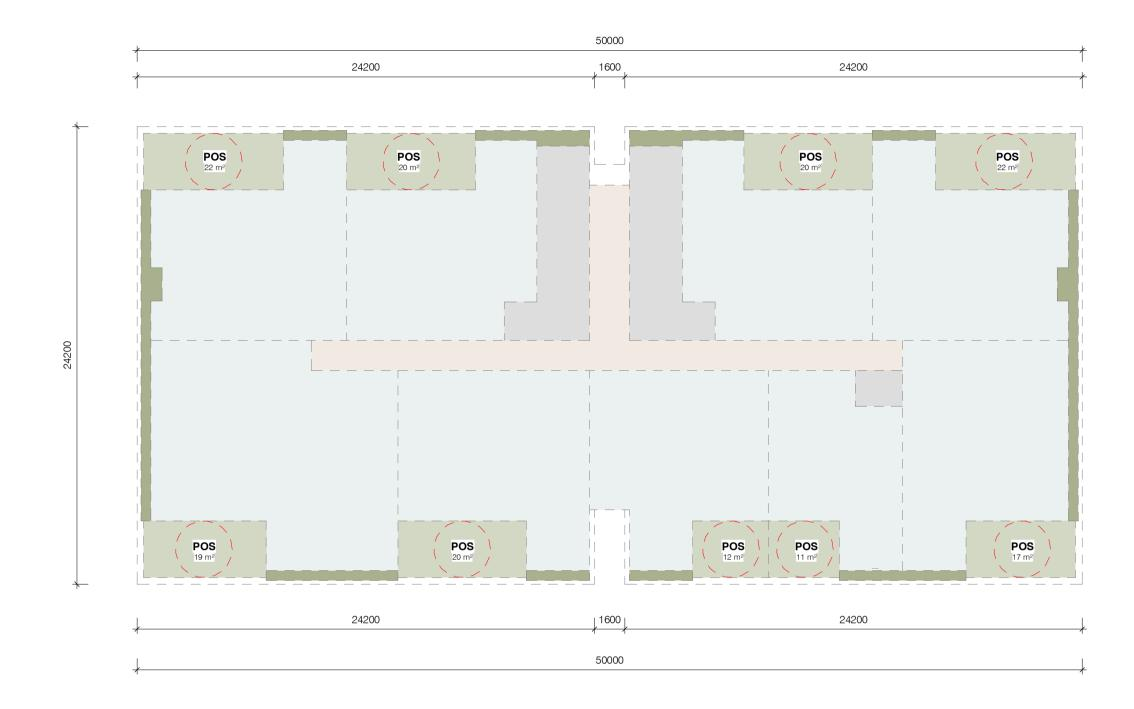
NOT FOR CONSTRUCTION



Project	NORTHSHORE HAMILTON
	SITE 18A
Title	COMPLIANCE WITH PLANNING REQUIREMENTS - COMMUNAL OPEN SPACES

Project No 24047 Date 16/12/2024 Dwg No TP2-0005 Scale @ A1 1:500

Drawn By ME Chkd CE Rev TP1



BUILDING 2 TYPICAL LEVEL AREAS							
AREA TYPE	AREA	PERCENTAGE					
APARTMENT	811 m ²	68%					
LANDSCAPE	43 m ²	4%					
LOBBY	67 m ²	6%					
OVERHANG	44 m ²	4%					
POS	166 m ²	14%					
SERVICES	69 m ²	6%					
	1200 m ²						

3M CLEAR PRIVATE OPEN SPACE ZONE



AREA TYPE	AREA	PERCENTAGE
APARTMENT	812 m ²	68%
LANDSCAPE	43 m ²	4%
LOBBY	67 m ²	6%
OVERHANG	44 m ²	4%
POS	162 m ²	14%
SERVICES	71 m ²	6%

3M CLEAR PRIVATE OPEN SPACE ZONE

Builders / Contractors shall verify all dimensions before any work Builders / Contractors shall verify all dimensions before any work commences. Dimensions shown are nominal. Figured dimensions shall take precedence over scaled dimensions. Any discrepancies are to be made known to the Architects / Designers studio prior to any works commencing on site. All shop drawings shall be submitted for review and manufacture shall not commence prior to the return of stamped shop drawings.

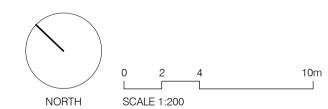
© Carr Architecture ABN 47 099 953 205 © Carr Interiors ABN 56 126 212 575

GENERAL NOTES

TP1 16/12/2024 DA ISSUE

Rev Date Chkd Reason for Issue

Based on Drawings Received:



TOWN PLANNING ISSUE NOT FOR CONSTRUCTION

Level 4 31 Flinders Lane Melbourne VIC 3000 Australia

+61 3 9665 2300

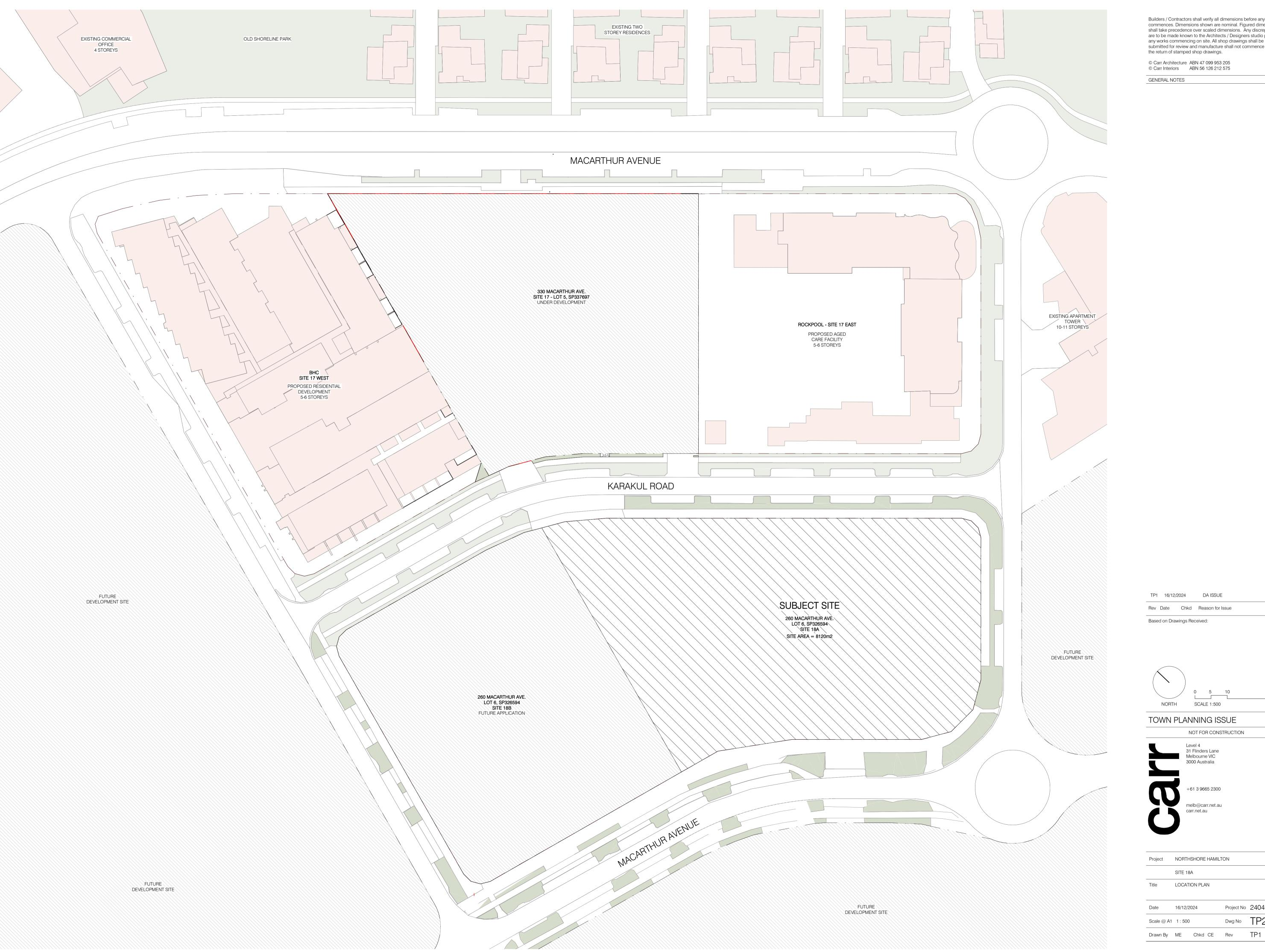
melb@carr.net.au carr.net.au

Project NORTHSHORE HAMILTON

SITE 18A Title AREA SUMMARY - TYPICAL LEVEL

Project No 24047 Date 16/12/2024 Dwg No TP2-0006 Scale @ A1 1:200

Drawn By ME Chkd CE Rev TP1

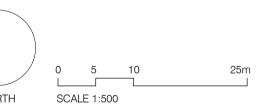


Builders / Contractors shall verify all dimensions before any work commences. Dimensions shown are nominal. Figured dimensions shall take precedence over scaled dimensions. Any discrepancies are to be made known to the Architects / Designers studio prior to any works commencing on site. All shop drawings shall be submitted for review and manufacture shall not commence prior to the return of stamped shop drawings.

© Carr Architecture ABN 47 099 953 205 © Carr Interiors ABN 56 126 212 575

GENERAL NOTES

TP1 16/12/2024 DA ISSUE Rev Date Chkd Reason for Issue



TOWN PLANNING ISSUE

NOT FOR CONSTRUCTION



NORTHSHORE HAMII	LTON	
SITE 18A		
LOCATION PLAN		
16/12/2024	Project No	24047
1 : 500	Dwg No	TP2-010
	SITE 18A LOCATION PLAN	LOCATION PLAN 16/12/2024 Project No



Builders / Contractors shall verify all dimensions before any work commences. Dimensions shown are nominal. Figured dimensions shall take precedence over scaled dimensions. Any discrepancies are to be made known to the Architects / Designers studio prior to any works commencing on site. All shop drawings shall be submitted for review and manufacture shall not commence prior to the return of stamped shop drawings.

Economic

© Carr Architecture ABN 47 099 953 205 © Carr Interiors ABN 56 126 212 575

L NOTES

	(0	Carr In	ite
	G	ENERA	L
RIPTION		CLIEN	1
CTION OPENING			
RAGE MANHOLE		LOT L	Α
T NAME SIGN			1-
KLER		REAL	F
SLUICE VALVE Y STATION MWTR. MANHOLE		NOTE i) Thi EDQ to be witho	s a u
OM PIT OM MANHOLE FORMER O/HEAD HONE POLE IC LIGHTS IC PIT R AIR VALVE R END CAP R METER		ii) The or sudeter regis iii) The engir iv) Sevisible undeed demonstrate location without the pof thi	rv me de le repolition
REDUCER			
R REFLUX VALVE			
		1	

			GEN
SYM	CODE	DESCRIPTION	Cl
۰	SGN	SIGNS	
$\overline{\Phi}$	SIO	INSPECTION OPENING	
(\$)	SM	SEWERAGE MANHOLE	LC
0_	SN	STREET NAME SIGN	
0	SPR	SPRINKLER	R
0	SPR	TREE	
S	SSV	STOP/SLUICE VALVE	N
Δ	STN	SURVEY STATION	i)
1	SW	STORMWTR. MANHOLE	t t
M	TAP	TAP	lii
(2)	TE	TELECOM PIT	0
1	TM	TELECOM MANHOLE	r
-0-	ТОН	TRANSFORMER O/HEAD	ii
•	TP	TELEPHONE POLE	i
Œ	TRL	TRAFFIC LIGHTS	0
0	TRP	TRAFFIC PIT	r li
M	WAV	WATER AIR VALVE	
C	WCU	WATER END CAP	\
	WM	WATER METER	t
W	WMH	WATER MANHOLE	(
	WPR	WATER REDUCER	
R	WRV	WATER REFLUX VALVE	
+	WSP	WATER SAMPLE POINT	
SC	WSV	WATER SCOUR VALVE	
7	WTE	WATER TEE JUNCTION	
M	WV	WATER VALVE	

SYM CODE DESCRIPTION

E EBX ELECTRICAL BOX

ECM ELEC CABLE MARKER

O BOL BOLLARD

BENCHMARK

COLUMN / PILLAR

ELEC/LIGHT POLE

ELECTRICAL PIT

FIRE HYDRANT

FHP FIRE HYDRANT PILLAR

FLAG POLE

GAS MARKER

GUIDE POST

GUIDE SIGN

GULLY TRAP

GAS VALVE

MHU MANHOLE UNKNOWN

PLM PALM TREE

PIL TELECOM PILLAR

PKM PARKING METER

SEV SEWERAGE VENT

SHB SHRUB

O PSM PERM. SURVEY MARK

HOSE BOX/REEL

HYDRANT MARKER


GMH GAS MANHOLE

ELECTRICITY POLE

ELECTRICITY STAY POLE

BM

EM



TP1 16/12/2024 DA ISSUE

Rev Date Chkd Reason for Issue

BRMM7695-000-245-1

Based on Drawings Received:

SCALE 1:500

TOWN PLANNING ISSUE

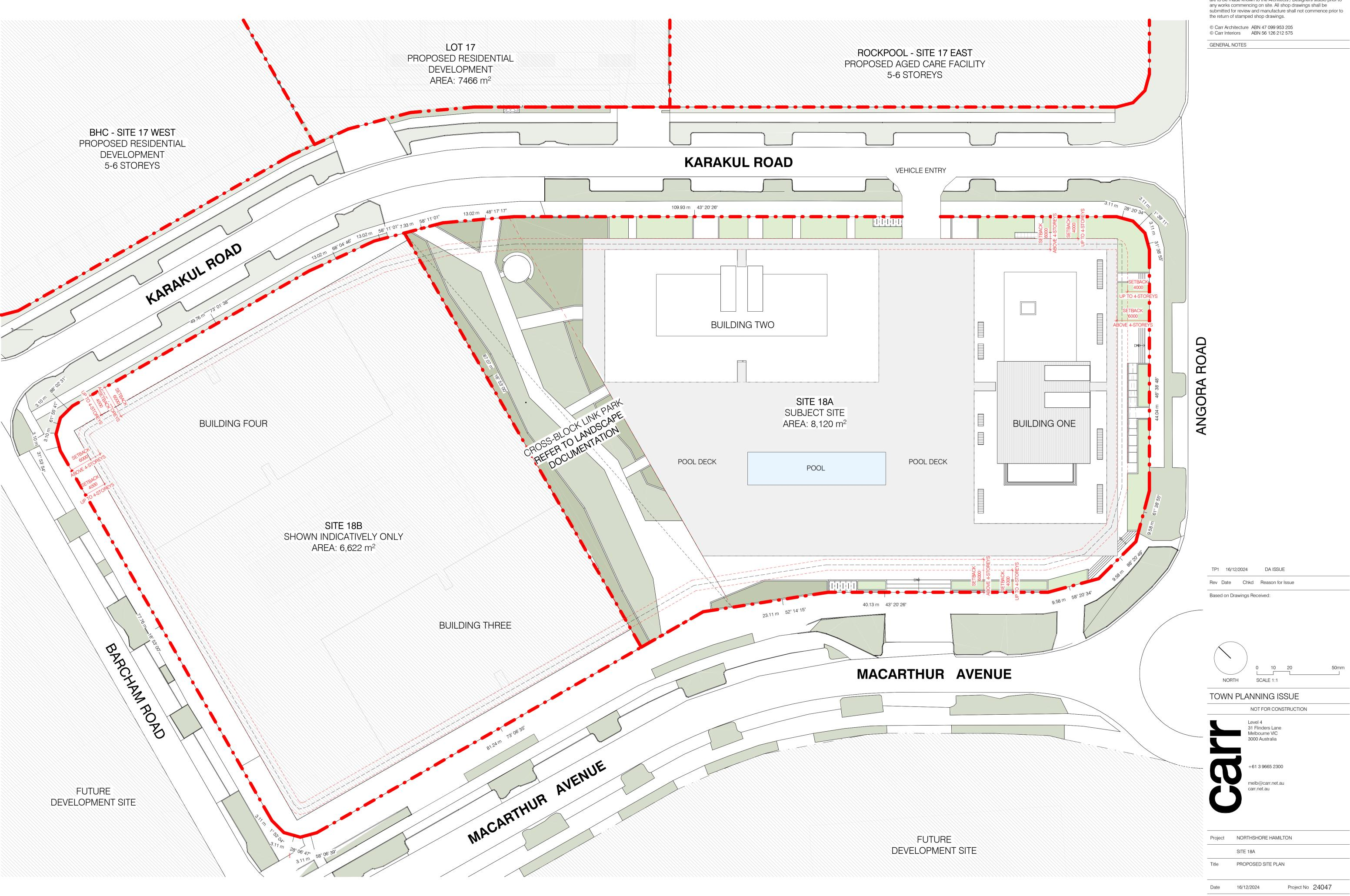
NOT FOR CONSTRUCTION



Project	NORTHSHORE HAMILTON
	SITE 18A

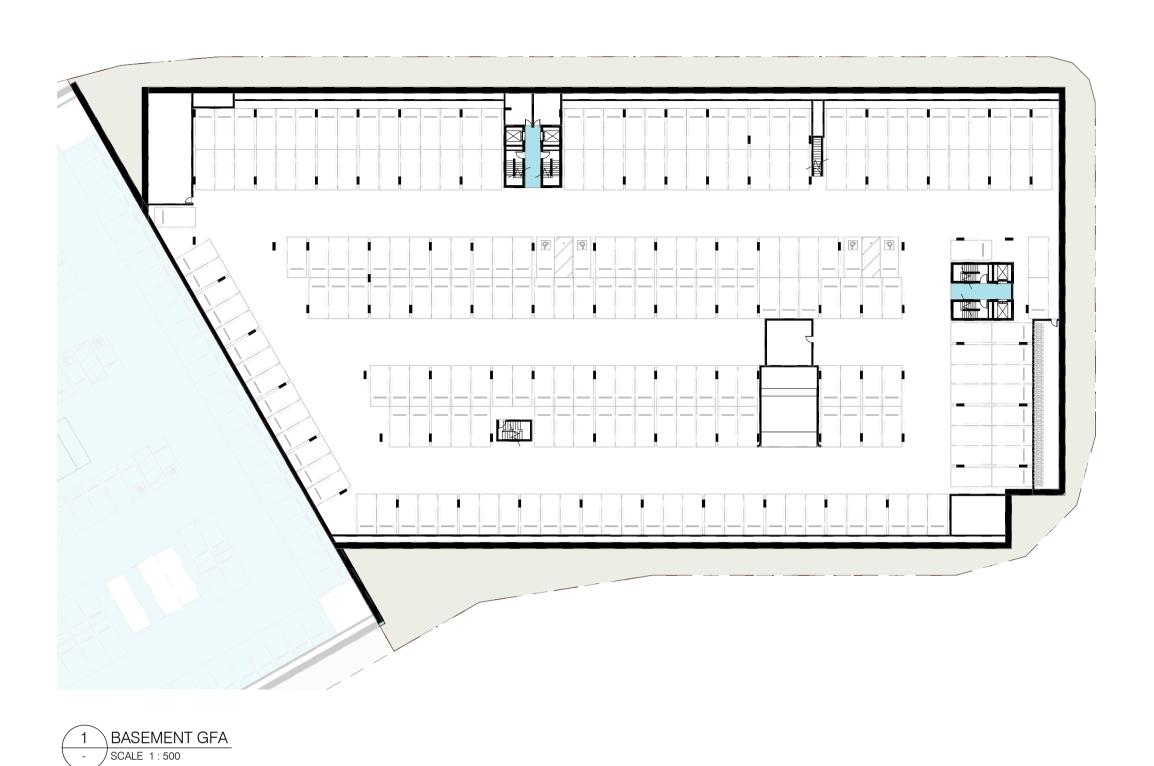
SURVEY PLAN

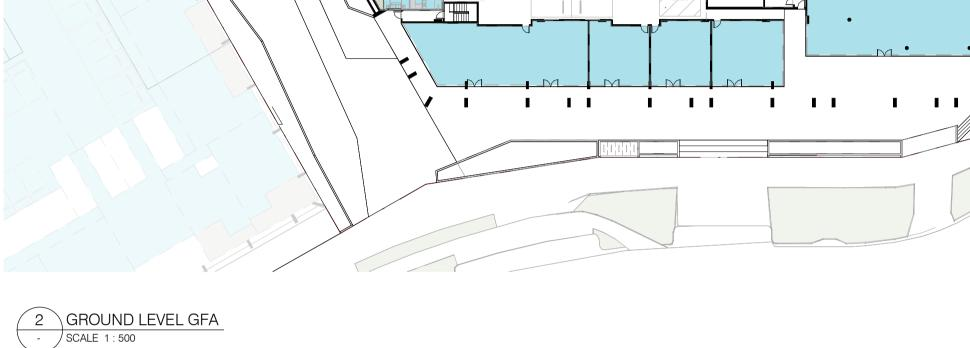
Date	16/12/20	024	Project No	24047
Scale @ A1	1 : 500		Dwg No	TP2-010
Drawn By		Chkd	Rev	TP1



Builders / Contractors shall verify all dimensions before any work Builders / Contractors shall verify all dimensions before any work commences. Dimensions shown are nominal. Figured dimensions shall take precedence over scaled dimensions. Any discrepancies are to be made known to the Architects / Designers studio prior to any works commencing on site. All shop drawings shall be submitted for review and manufacture shall not commence prior to the return of stamped shop drawings.

Dwg No TP2-0103 Drawn By AK Chkd CE Rev











Builders / Contractors shall verify all dimensions before any work commences. Dimensions shown are nominal. Figured dimensions shall take precedence over scaled dimensions. Any discrepancies are to be made known to the Architects / Designers studio prior to any works commencing on site. All shop drawings shall be submitted for review and manufacture shall not commence prior to the return of stamped shop drawings.

© Carr Architecture ABN 47 099 953 205 © Carr Interiors ABN 56 126 212 575

GENERAL NOTES

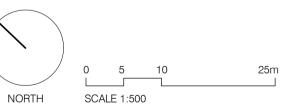
LEGEND

GROSS FLOOR AREA (GFA)

PRIVATE OPEN SPACE (POS)

TP1 16/12/2024 DA ISSUE Rev Date Chkd Reason for Issue

Based on Drawings Received:



TOWN PLANNING ISSUE

NOT FOR CONSTRUCTION Level 4 31 Flinders Lane

3000 Australia



+61 3 9665 2300

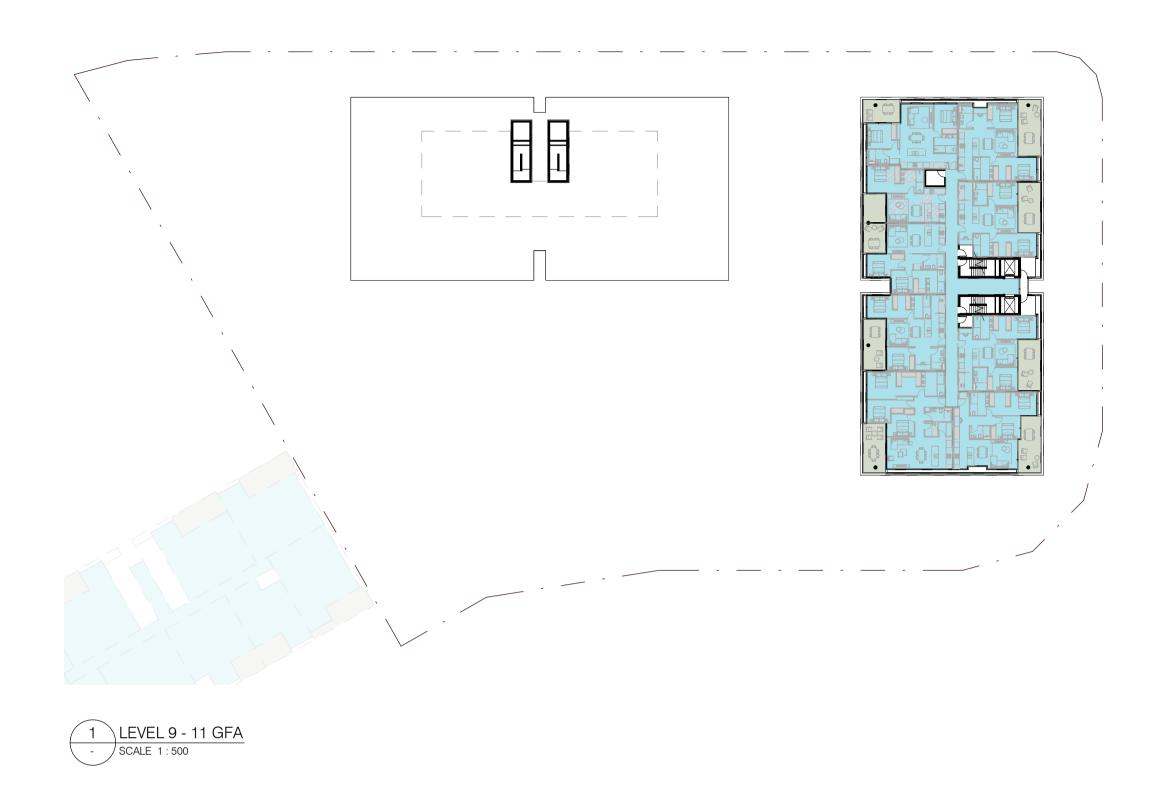
melb@carr.net.au carr.net.au

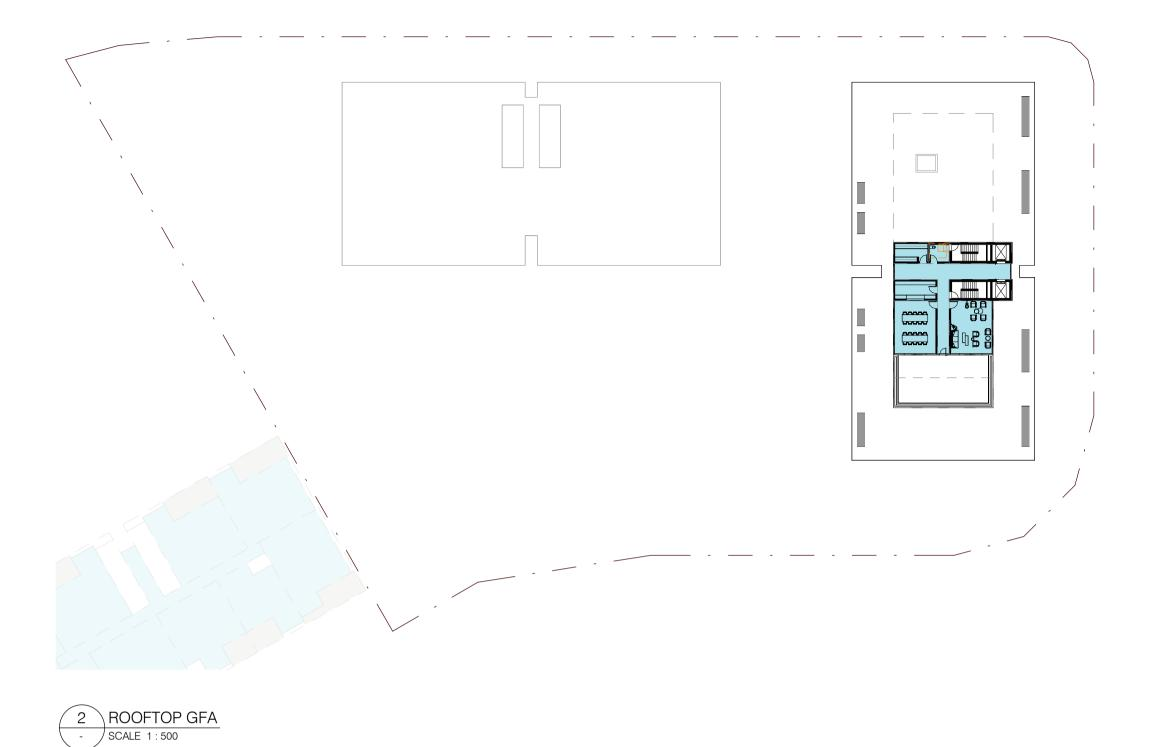
SITE 18A Title GFA PLANS Project No 24047 Date 16/12/2024

Dwg No TP2-0301 Scale @ A1 As indicated

Project NORTHSHORE HAMILTON

Drawn By ME Chkd CE Rev TP1





Builders / Contractors shall verify all dimensions before any work commences. Dimensions shown are nominal. Figured dimensions shall take precedence over scaled dimensions. Any discrepancies are to be made known to the Architects / Designers studio prior to any works commencing on site. All shop drawings shall be submitted for review and manufacture shall not commence prior to the return of stamped shop drawings.

© Carr Architecture ABN 47 099 953 205 © Carr Interiors ABN 56 126 212 575

GENERAL NOTES

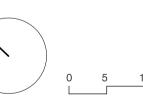
LEGEND

GROSS FLOOR AREA (GFA)

PRIVATE OPEN SPACE (POS)

TP1 16/12/2024 DA ISSUE

Rev Date Chkd Reason for Issue Based on Drawings Received:



TOWN PLANNING ISSUE

NOT FOR CONSTRUCTION

Level 4 31 Flinders Lane Melbourne VIC 3000 Australia +61 3 9665 2300 melb@carr.net.au carr.net.au

Project	NORTHSHORE HAMILTON
	SITE 18A

Project No 24047 Date 16/12/2024

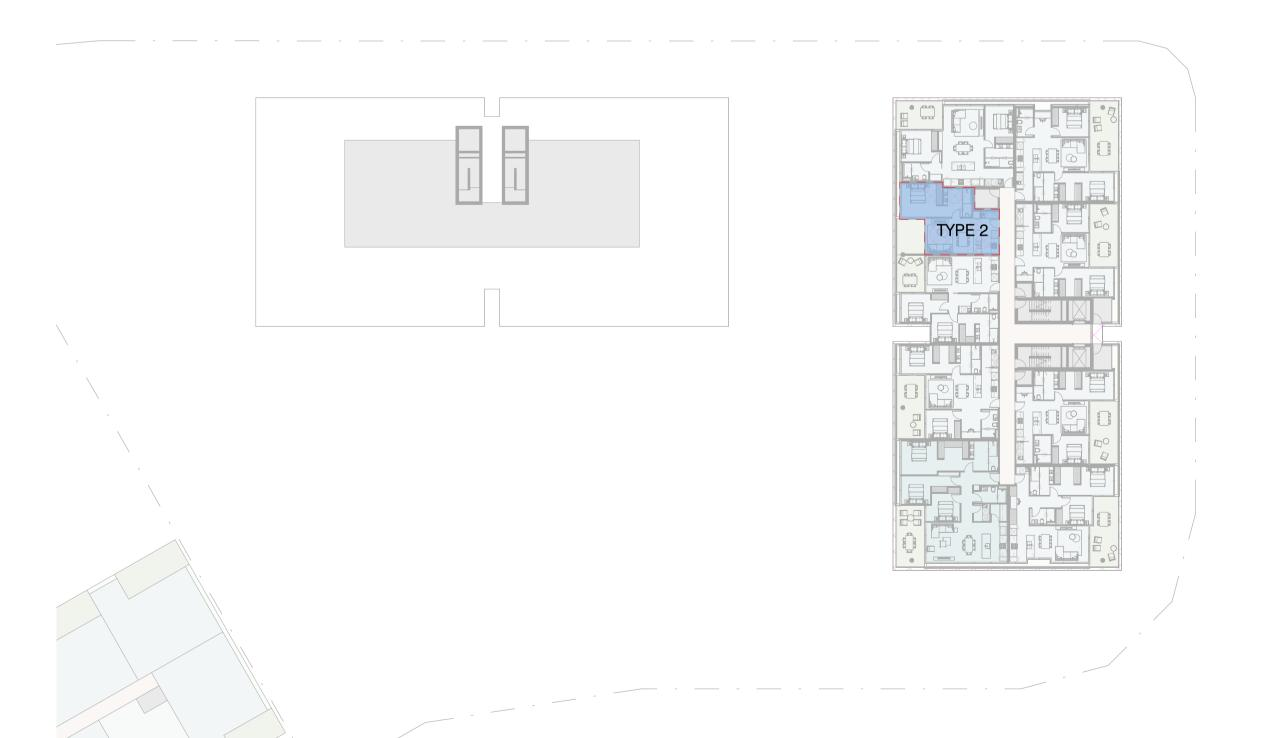
Title GFA PLANS

Dwg No TP2-0302 Scale @ A1 As indicated

Drawn By ME Chkd CE Rev TP1



1 UNIVERSAL APARTMENTS - LEVEL 1 - SCALE 1 : 400



3 UNIVERSAL APARTMENTS - LEVEL 9 -10 - SCALE 1 : 400



2 UNIVERSAL APARTMENTS - LEVEL 2 - 8
- SCALE 1:400

Builders / Contractors shall verify all dimensions before any work commences. Dimensions shown are nominal. Figured dimensions shall take precedence over scaled dimensions. Any discrepancies are to be made known to the Architects / Designers studio prior to any works commencing on site. All shop drawings shall be submitted for review and manufacture shall not commence prior to the return of stamped shop drawings.

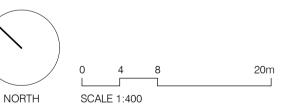
© Carr Architecture ABN 47 099 953 205 © Carr Interiors ABN 56 126 212 575

GENERAL NOTES

TP1 16/12/2024 DA ISSUE

Rev Date Chkd Reason for Issue

Based on Drawings Received:



TOWN PLANNING ISSUE

NOT FOR CONSTRUCTION

Level 4
31 Flinders Lane



Project	NORTHSHORE HAMILTON	
	SITE 18A	

Date 16/12/2024 Project No 24047

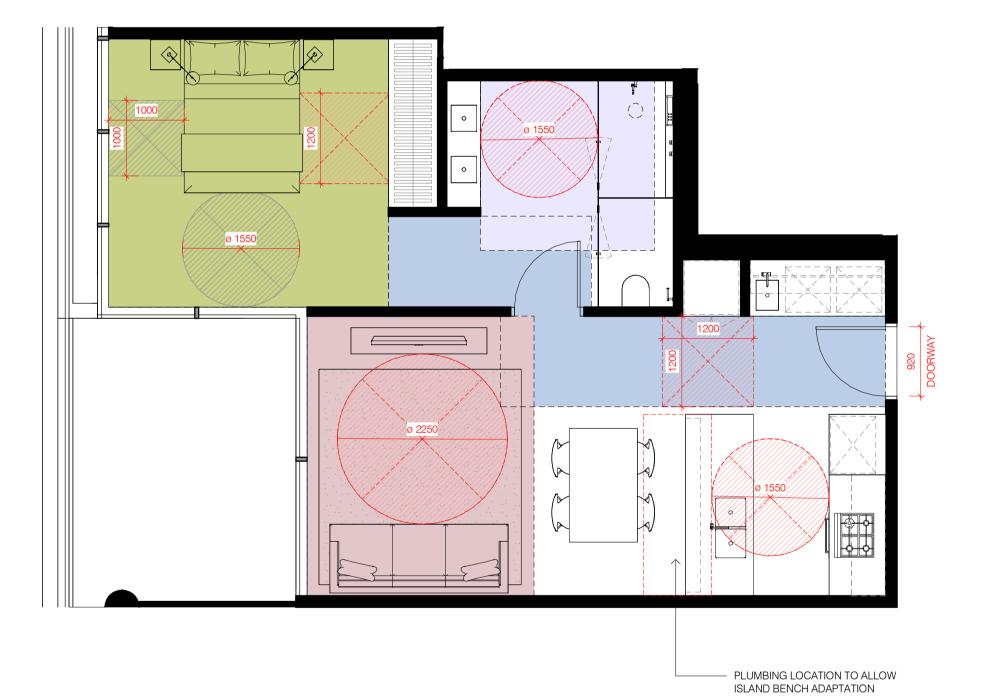
UNIVERSAL APARTMENTS - GA PLANS

 Scale @ A1 1 : 400
 Dwg No
 TP2-0401

 Drawn By
 ME
 Chkd CE
 Rev
 TP1



1 UNIVERSAL APARTMENT - TYPE 1 - SCALE 1:50



2 UNIVERSAL APARTMENT - TYPE 2
- SCALE 1:50

Builders / Contractors shall verify all dimensions before any work commences. Dimensions shown are nominal. Figured dimensions shall take precedence over scaled dimensions. Any discrepancies are to be made known to the Architects / Designers studio prior to any works commencing on site. All shop drawings shall be submitted for review and manufacture shall not commence prior to the return of stamped shop drawings.

© Carr Architecture ABN 47 099 953 205 © Carr Interiors ABN 56 126 212 575

GENERAL NOTES

1.2M WALKWAY CLEARANCE

3M X 3.7M LIVING AREA

2.3M X 2.25M BATHROOM

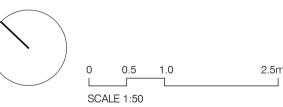
3.7M X 3.55M BEDROOM

CLEARANCES

TP1 16/12/2024 DA ISSUE

Rev Date Chkd Reason for Issue

Based on Drawings Received:



TOWN PLANNING ISSUE NOT FOR CONSTRUCTION

Melbourne VIC 3000 Australia

Level 4 31 Flinders Lane

+61 3 9665 2300

melb@carr.net.au carr.net.au

Project NORTHSHORE HAMILTON

SITE 18A Title UNIVERSAL APARTMENTS - APT PLANS

Project No 24047 Date 16/12/2024 Dwg No TP2-0402 Scale @ A1 1:50

Drawn By ME Chkd CE Rev TP1

BIKE PARKING SCHEDULE TOTAL TOTAL REQ. SUPPLY RESIDENTIAL REQUIRED AS PER DA SCHEME | 176 (36 HORIZONTAL) | 44 (9 HORIZONTAL) | 220 SUPPLY - BASEMENT 1 176 (70 HORIZONTAL) 183 38 SUPPLY - GROUND 38 (29 HORIZONTAL) 220 221

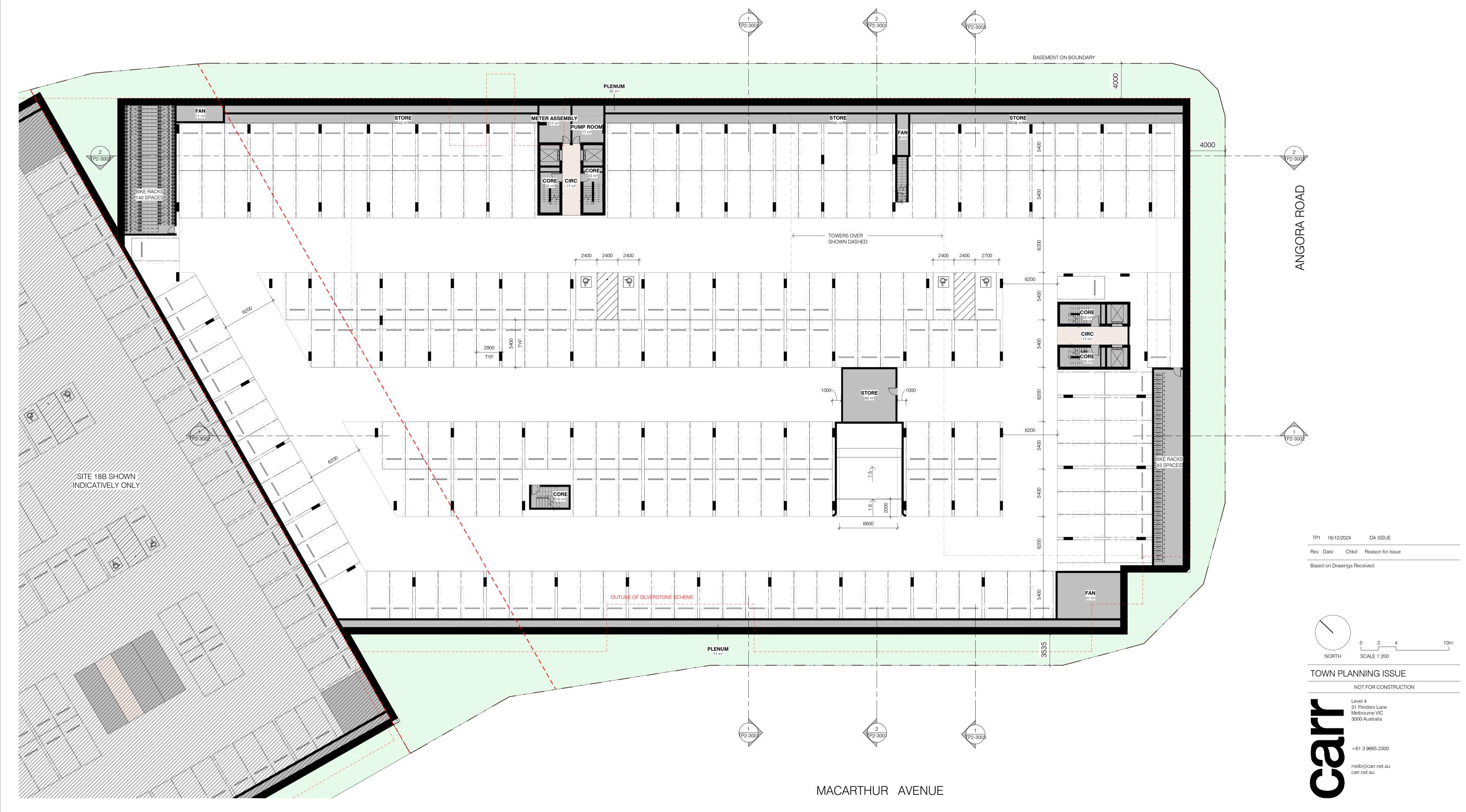
	CAR PAR	RKING SCH	EDULE		
ТҮРЕ	RESI	SHARED RETAIL / VISITOR	DDA*	TOTAL REQ	TOTAL SUPPLY
REQUIRED AS PER DA SCHEME	198	31	4	229	
SUPPLY - BASEMENT 1	239	0	4		239
SUPPLY - GROUND		31			31
	239	31	4	229	270
*DDA INCLUDED IN TOTAL COUNT					

are to be made known to the Architects / Designers studio prior to any works commencing on site. All shop drawings shall be submitted for review and manufacture shall not commence prior to the return of stamped shop drawings. © Carr Architecture ABN 47 099 953 205 © Carr Interiors ABN 56 126 212 575

Builders / Contractors shall verify all dimensions before any work

commences. Dimensions shown are nominal. Figured dimensions shall take precedence over scaled dimensions. Any discrepancies

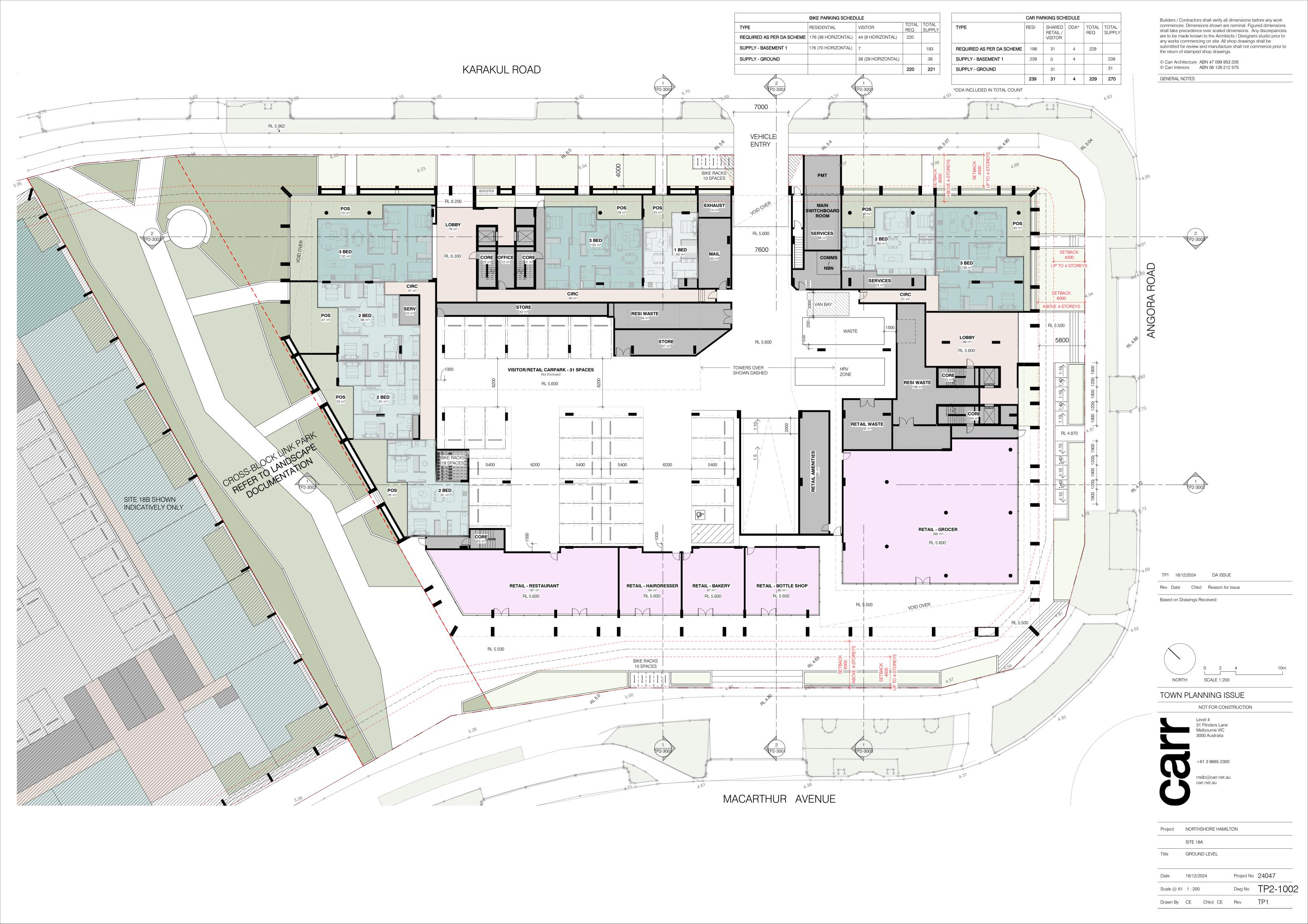
GENERAL NOTES

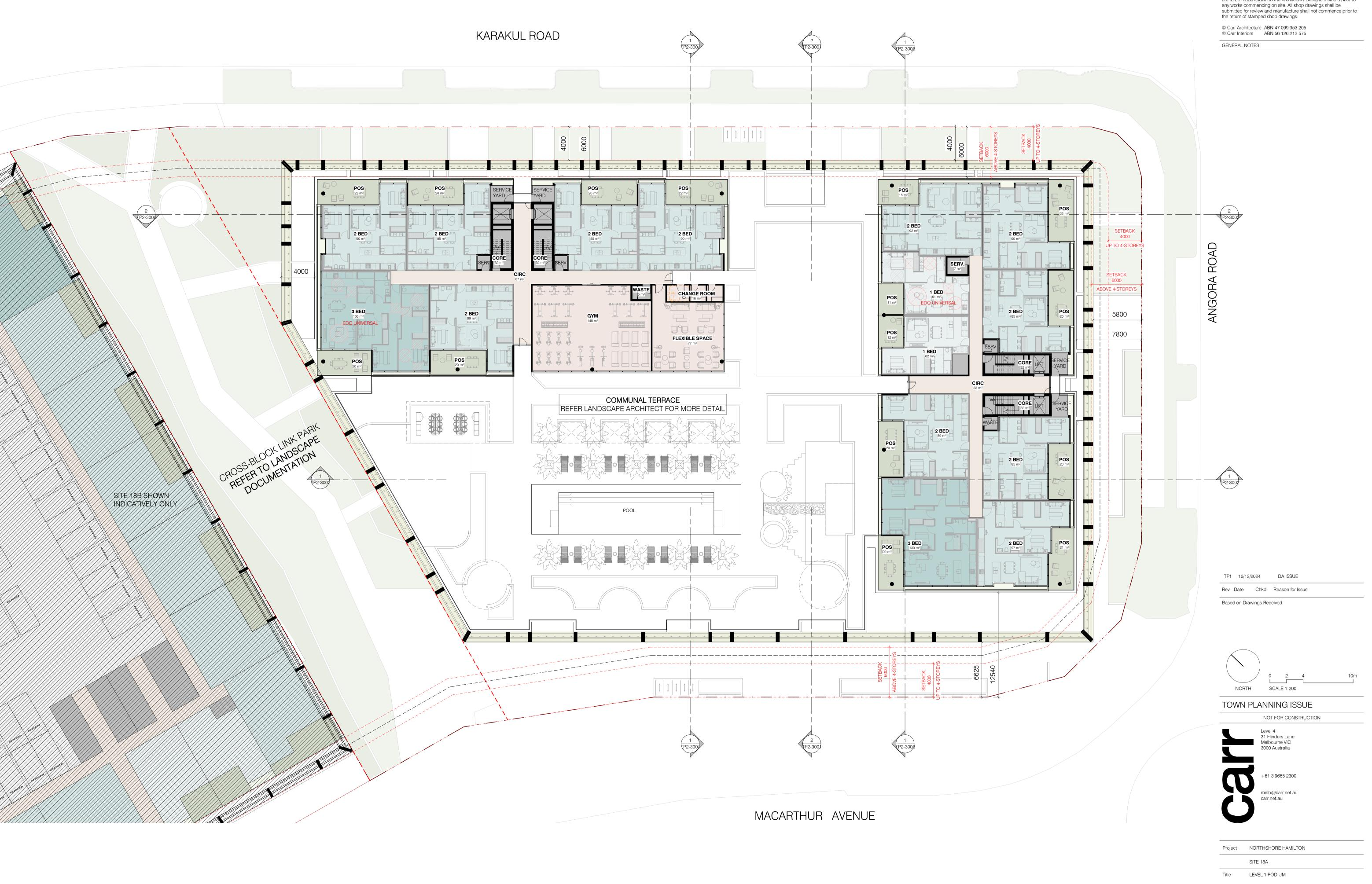


KARAKUL ROAD

Project NORTHSHORE HAMILTON SITE 18A BASEMENT 01

Project No 24047 16/12/2024 Dwg No TP2-1001 Drawn By AK/CE Chkd CE Rev



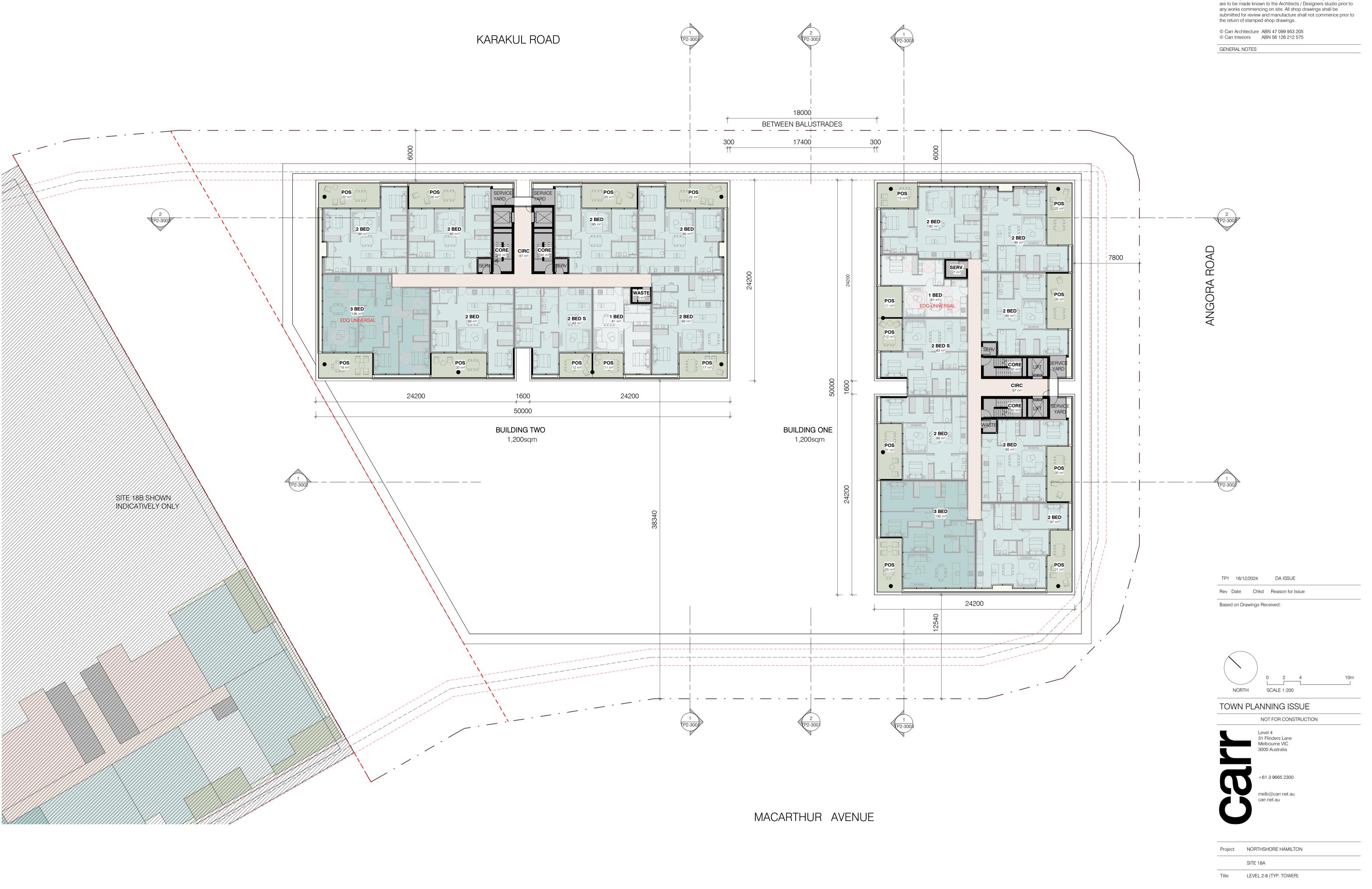


Builders / Contractors shall verify all dimensions before any work commences. Dimensions shown are nominal. Figured dimensions shall take precedence over scaled dimensions. Any discrepancies are to be made known to the Architects / Designers studio prior to any works commencing on site. All shop drawings shall be submitted for review and manufacture shall not commence prior to the return of stamped shop drawings.

 Date
 16/12/2024
 Project No
 24047

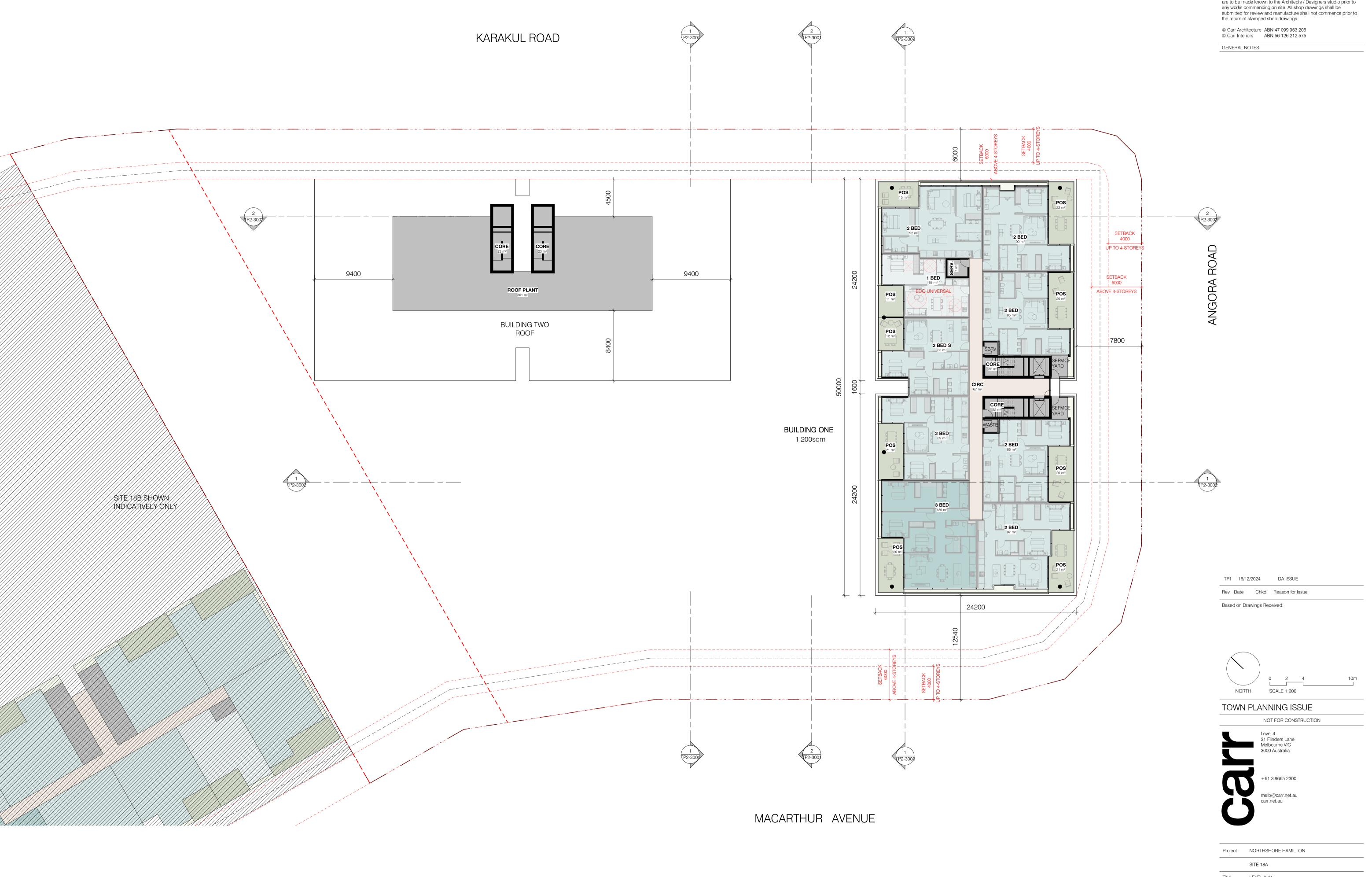
 Scale @ A1 1:200
 Dwg No
 TP2-1003

 Drawn By
 CE/AK Chkd CE Rev TP1



Builders / Contractors shall verify all dimensions before any work commences. Dimensions shown are nominal. Figured dimensions shall take precedence over scaled dimensions. Any discrepancies are to be made known to the Architects / Designers studio prior to any works commencing on site. All shop drawings shall be submitted for review and manufacture shall not commence prior to the return of stamped shop drawings.

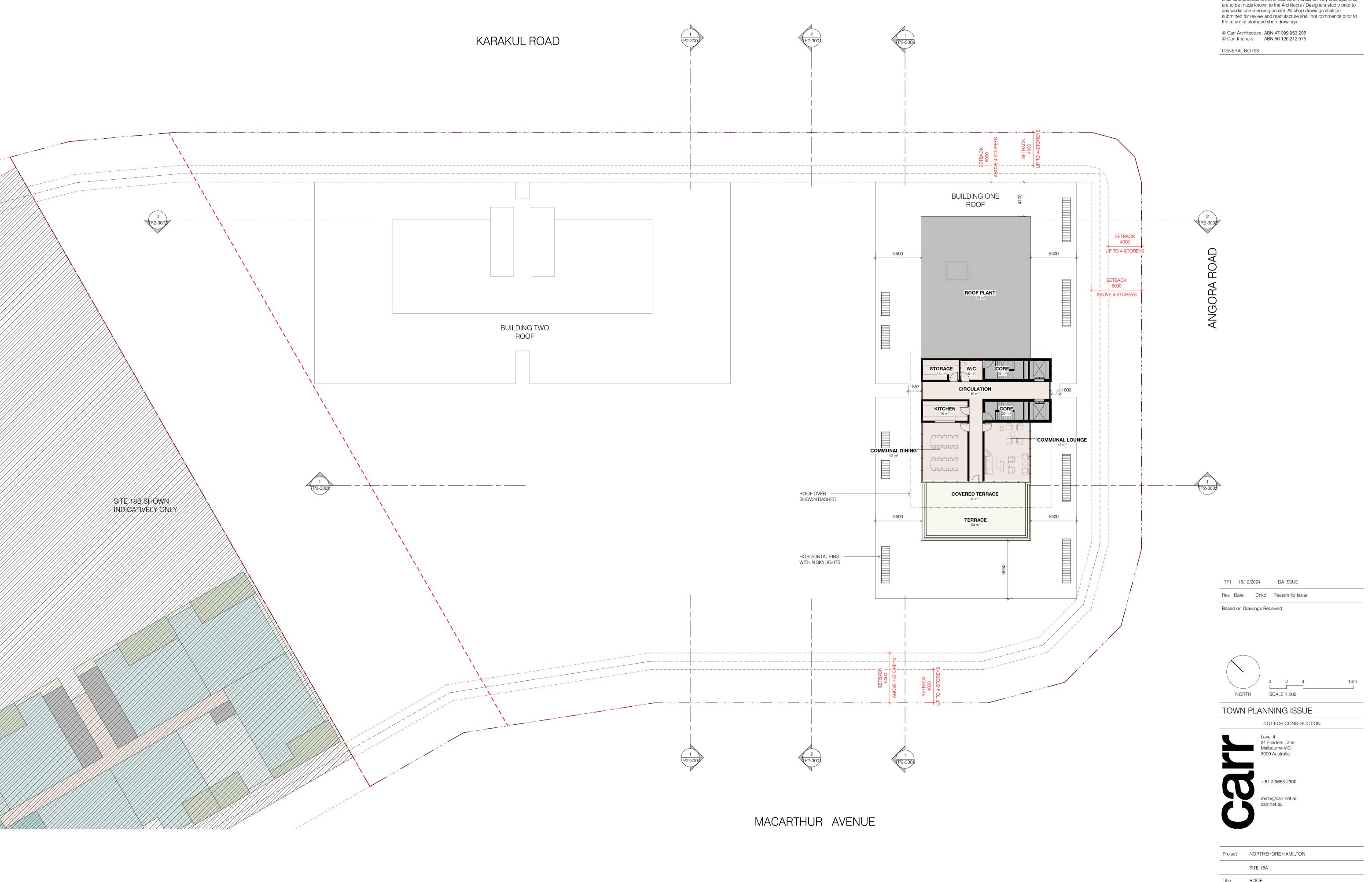
Project No 24047 16/12/2024 Dwg No TP2-1004 Drawn By CE/AK Chkd CE Rev



Builders / Contractors shall verify all dimensions before any work Builders / Contractors shall verify all dimensions before any work commences. Dimensions shown are nominal. Figured dimensions shall take precedence over scaled dimensions. Any discrepancies are to be made known to the Architects / Designers studio prior to any works commencing on site. All shop drawings shall be submitted for review and manufacture shall not commence prior to the return of stamped shop drawings.

LEVEL 9-11

Project No 24047 16/12/2024 Dwg No TP2-1013 Drawn By CE/AK Chkd CE Rev TP1



Builders / Contractors shall verify all dimensions before any work commences. Dimensions shown are nominal. Figured dimensions shall take precedence over scaled dimensions. Any discrepancies

Project	NORTHSHORE HAMILTON
	SITE 18A
Title	ROOF

Project No 24047 Dwg No TP2-1014 Drawn By CE/ME Chkd CE Rev TP1



SCR-01

MAS-01

GLS-02

SCR-04

REN-01

MAS-01

MAS-01

REN-02

REN-02

GLS-02

MAS-01

MET-01

LANDSCAPE PLANTERS AND BENCH TO PROPERTY

DOCUMENTATION

BOUNDARY. REFER LANDSCAPE

GLS-02

MAS-01

LINE OF N.G.L

SOF-01

MAS-01

REN-01

REN-01

LANDSCAPE PLANTERS AND BENCH TO PROPERTY

DOCUMENTATION

BOUNDARY. REFER LANDSCAPE

TP1 16/12/2024 DA ISSUE Rev Date Chkd Reason for Issue Based on Drawings Received: SCALE 1:200 TOWN PLANNING ISSUE NOT FOR CONSTRUCTION Level 4 31 Flinders Lane Melbourne VIC 3000 Australia +61 3 9665 2300 melb@carr.net.au carr.net.au

> Project NORTHSHORE HAMILTON SITE 18A ELEVATION - NORTH + SOUTH

Project No 24047 16/12/2024 Dwg No TP2-2001 Drawn By ME/AK Chkd CE Rev

2 PROPOSED SOUTH ELEVATION - SCALE 1:200

SITE 18A - LEVEL 5 FFL: 23.900


SITE 18A - LEVEL 4 FFL: 20.700

SITE 18A - LEVEL 3 FFL: 17.500

SITE 18A - LEVEL 2 FFL: 14.300

SITE 18A - LEVEL 1 FFL: 11.100

SITE 18 - GROUND LEVEL FFL: 5.600



PROPOSED WEST ELEVATION

SCALE 1: 200

Builders / Contractors shall verify all dimensions before any work commences. Dimensions shown are nominal. Figured dimensions shall take precedence over scaled dimensions. Any discrepancies are to be made known to the Architects / Designers studio prior to any works commencing on site. All shop drawings shall be submitted for review and manufacture shall not commence prior to the return of stamped shop drawings.

© Carr Architecture ABN 47 099 953 205 © Carr Interiors ABN 56 126 212 575

GENERAL NOTES

LEGEND

GLS-01 - CLEAR SHOPFRONT GLAZING

GLS-02 - CLEAR GLAZING

MAS-01 - TEXTURED MASONRY

MET-01] - METAL BALUSTRADE (LIGHT COLOURED)

SCR-01 - TIMBER-LOOK METAL SCREENS

SCR-02 - METAL SCREENS (ROOF PLANT)

SCR-03 - MESH METAL SCREEN

SCR-04 - METAL BATTEN SCREEN (SERVICES ENCLOSURE)

REN-01 - RENDER FINISH (WARM GREY)

REN-02 - RENDER FINISH (LIGHT GREY)

SOF-01 - TIMBER-LOOK SOFFIT

TP1 16/12/2024 DA ISSUE

Rev Date Chkd Reason for Issue Based on Drawings Received:

TOWN PLANNING ISSUE

NOT FOR CONSTRUCTION


Level 4 31 Flinders Lane Melbourne VIC +61 3 9665 2300

melb@carr.net.au

Project NORTHSHORE HAMILTON ELEVATION - EAST + WEST

Project No 24047 16/12/2024 Dwg No TP2-2002

Drawn By ME/AK Chkd CE Rev





Builders / Contractors shall verify all dimensions before any work commences. Dimensions shown are nominal. Figured dimensions shall take precedence over scaled dimensions. Any discrepancies are to be made known to the Architects / Designers studio prior to any works commencing on site. All shop drawings shall be submitted for review and manufacture shall not commence prior to the return of stamped shop drawings.

© Carr Architecture ABN 47 099 953 205 © Carr Interiors ABN 56 126 212 575

GENERAL NOTES

TP1 16/12/2024 DA ISSUE

Rev Date Chkd Reason for Issue

Based on Drawings Received:

0 2 4 L SCALE 1:200

TOWN PLANNING ISSUE

NOT FOR CONSTRUCTION

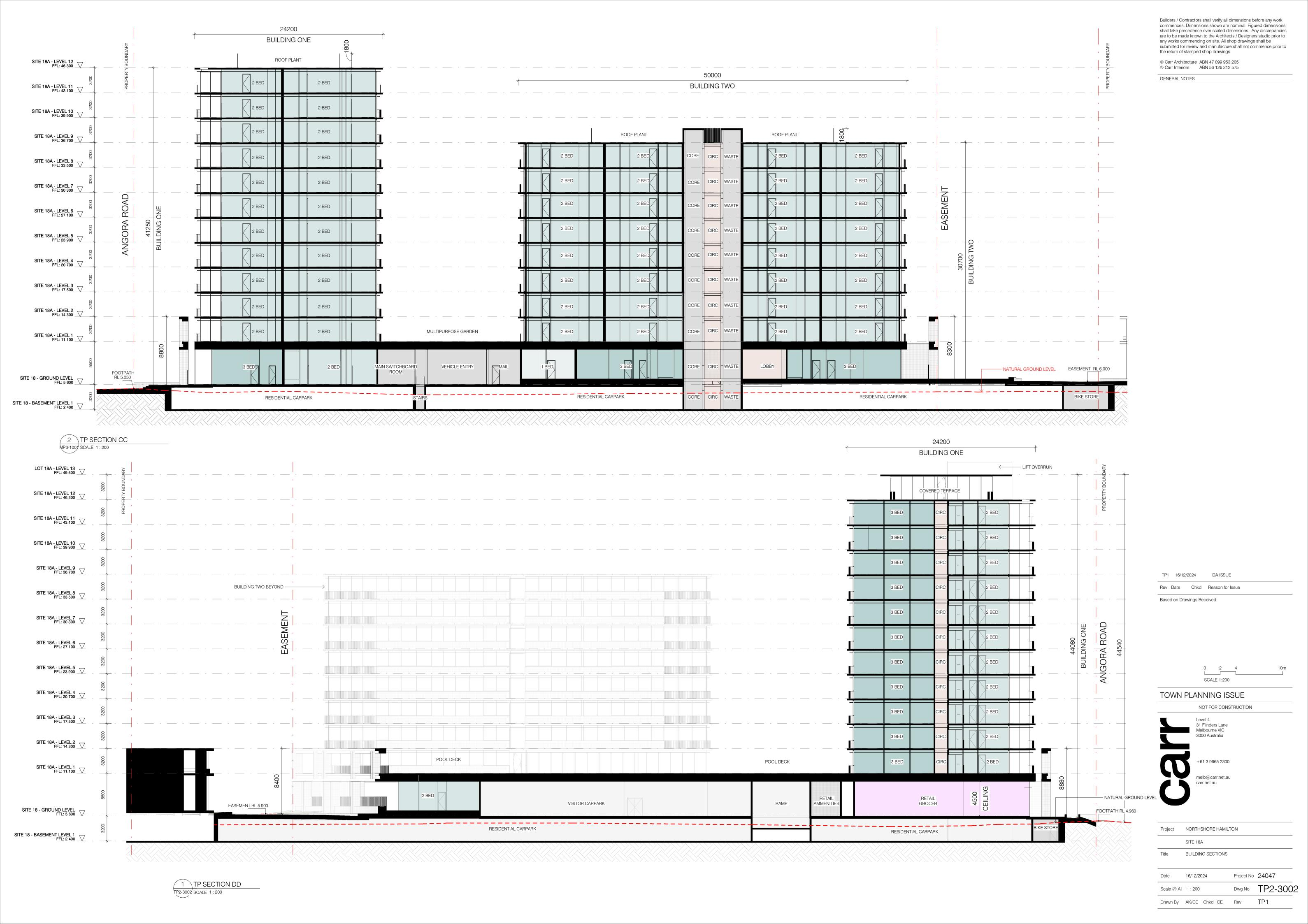


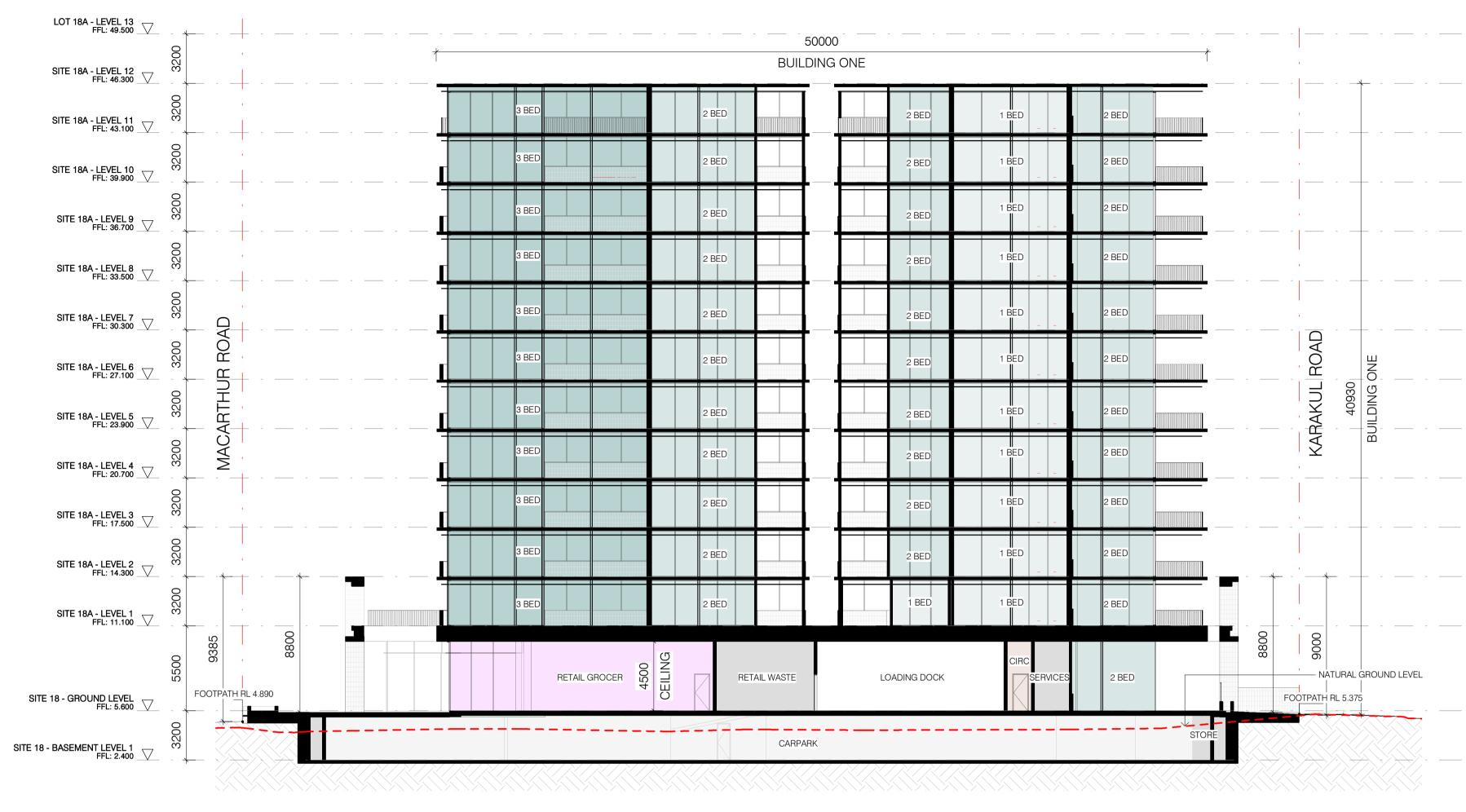
Project NORTHSHORE HAMILTON

SITE 18A **BUILDING SECTIONS**

Project No 24047 16/12/2024 Dwg No TP2-3001

Drawn By AK/CE Chkd CE Rev





TP2-3003 SCALE 1:200

Builders / Contractors shall verify all dimensions before any work commences. Dimensions shown are nominal. Figured dimensions shall take precedence over scaled dimensions. Any discrepancies are to be made known to the Architects / Designers studio prior to any works commencing on site. All shop drawings shall be submitted for review and manufacture shall not commence prior to the return of stamped shop drawings.

© Carr Architecture ABN 47 099 953 205 © Carr Interiors ABN 56 126 212 575

GENERAL NOTES

TP1 16/12/2024 DA ISSUE Rev Date Chkd Reason for Issue

Based on Drawings Received:

TOWN PLANNING ISSUE

NOT FOR CONSTRUCTION



Project NORTHSHORE HAMILTON SITE 18A

Title BUILDING SECTIONS


Project No 24047 Date 16/12/2024 Dwg No TP2-3003

Scale @ A1 1:200


Drawn By AK/CE Chkd CE Rev TP1






















LEGEND

GLS-01 CLEAR SHOPFRONT GLAZING

GLS-02 CLEAR GLAZING

MAS-01 TEXTURED MASONRY

MET-01 METAL BALUSTRADE (LIGHT COLOURED)

SCR-01 TIMBER-LOOK METAL SCREENS

SCR-02 METAL SCREENS (ROOF PLANT)

SCR-03 MESH METAL SCREEN

SCR-04 METAL BATTEN SCREEN (SERVICES ENCLOSURE)

REN-01 RENDER FINISH (WARM GREY)

REN-02 RENDER FINISH (LIGHT GREY)

SOF-01 TIMBER-LOOK SOFFIT

TP1 16/12/2024 DA ISSUE

Based on Drawings Received:

Rev Date Chkd Reason for Issue

Builders / Contractors shall verify all dimensions before any work commences. Dimensions shown are nominal. Figured dimensions shall take precedence over scaled dimensions. Any discrepancies are to be made known to the Architects / Designers studio prior to any works commencing on site. All shop drawings shall be submitted for review and manufacture shall not commence prior to

the return of stamped shop drawings.

GENERAL NOTES

© Carr Architecture ABN 47 099 953 205 © Carr Interiors ABN 56 126 212 575

TOWN PLANNING ISSUE

Level 4 31 Flinders Lane Melbourne VIC 3000 Australia

NOT FOR CONSTRUCTION

+61 3 9665 2300

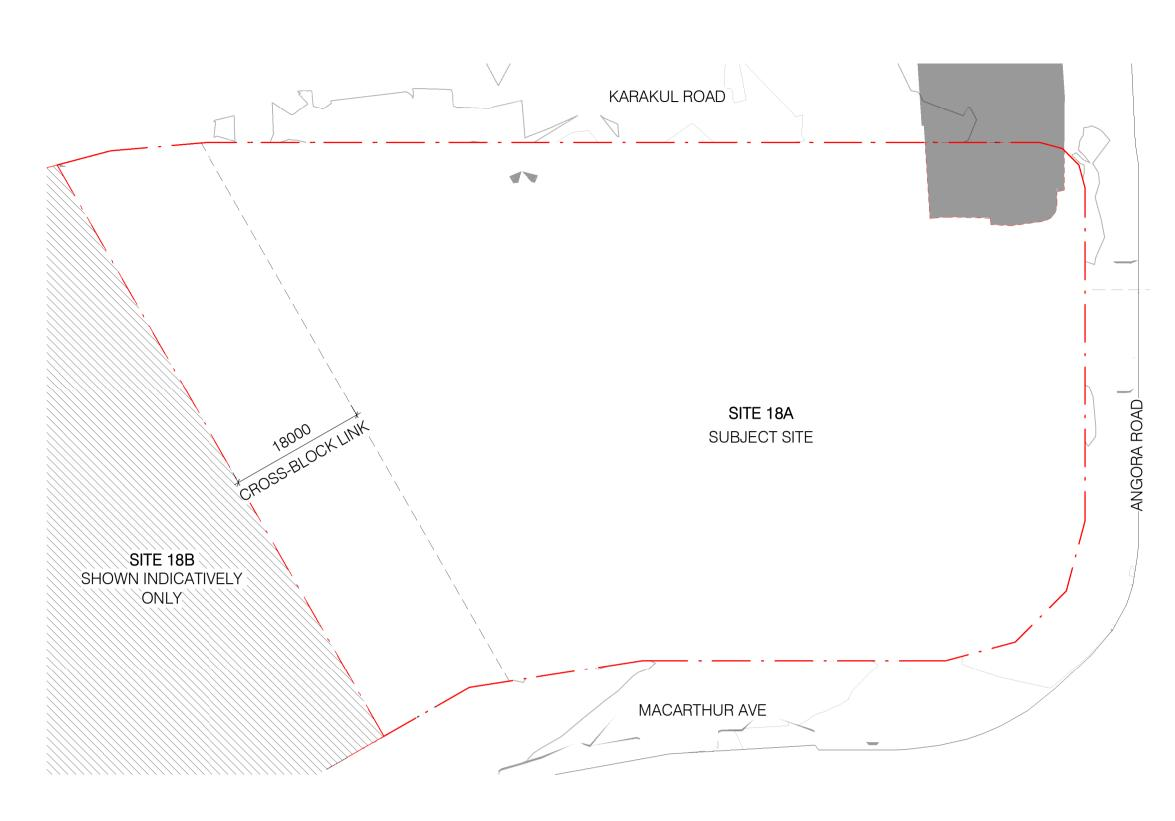
melb@carr.net.au carr.net.au

Project	NORTHSHORE HAMILTON
	SITE 18A

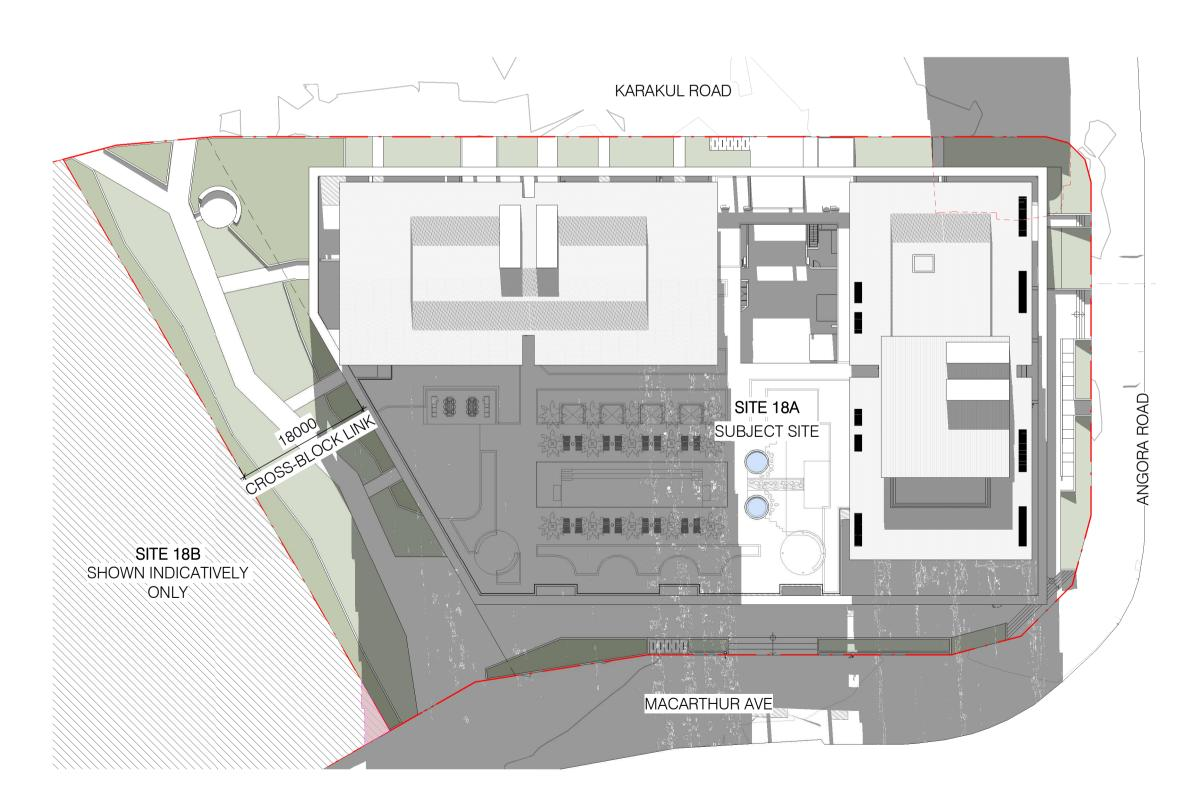
MATERIAL PALETTE

Date	16/12/2024	Project No	24047
Scale @ A1	1 : 200	Dwg No	TP2-40

Drawn By AK/ME Chkd CE Rev TP1



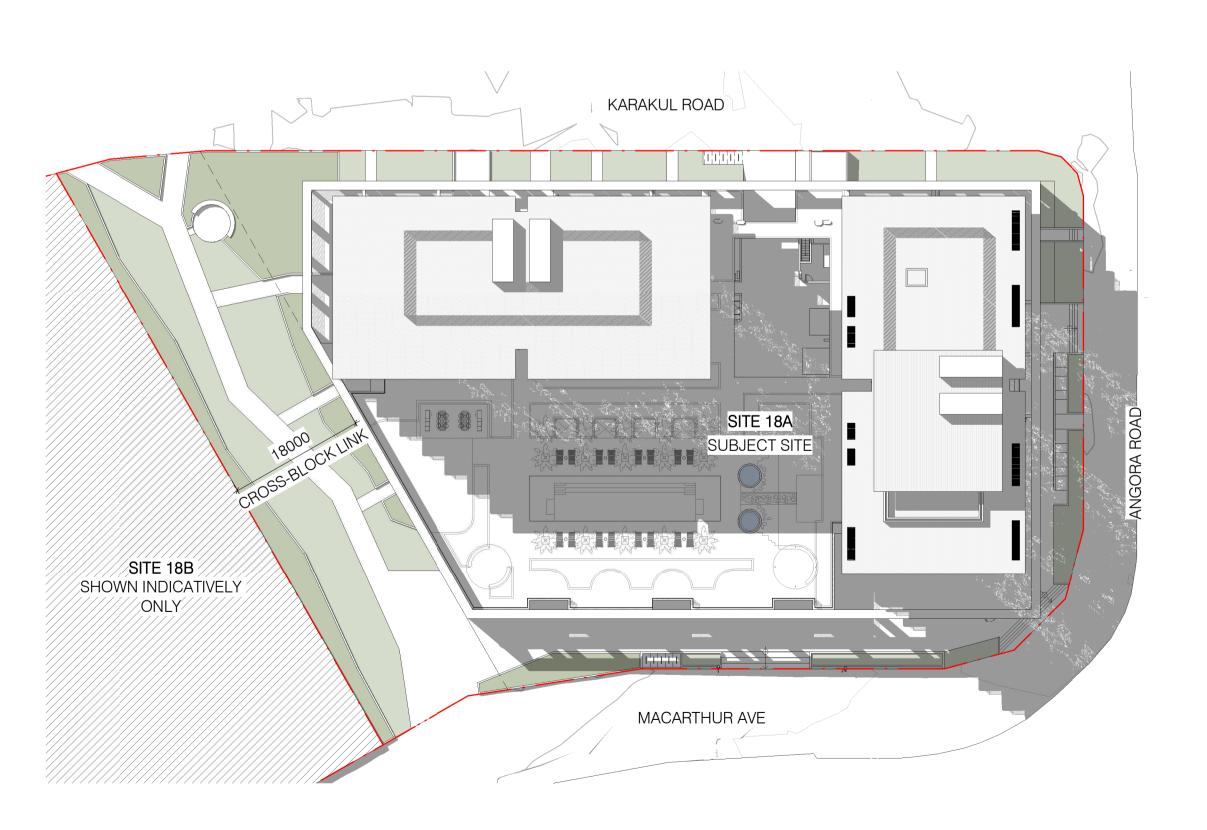




2 PROPOSED SHADOW DIAGRAM - JUNE 21 - 9AM - SCALE 1:500



3 EXISTING SHADOW DIAGRAM - JUNE 21 - 12PM



4 PROPOSED SHADOW DIAGRAM - JUNE 21 - 12PM - SCALE 1:500

Builders / Contractors shall verify all dimensions before any work commences. Dimensions shown are nominal. Figured dimensions shall take precedence over scaled dimensions. Any discrepancies are to be made known to the Architects / Designers studio prior to any works commencing on site. All shop drawings shall be submitted for review and manufacture shall not commence prior to the return of stamped shop drawings.

© Carr Architecture ABN 47 099 953 205 © Carr Interiors ABN 56 126 212 575

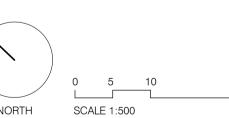
GENERAL NOTES

LEGEND

ADDITIONAL SHADOWS FROM PROPOSED DEVELOPMENT SHADOWS TO ADJACENT SITES

TP1 16/12/2024 DA ISSUE Rev Date Chkd Reason for Issue

Based on Drawings Received:



TOWN PLANNING ISSUE NOT FOR CONSTRUCTION

Level 4 31 Flinders Lane

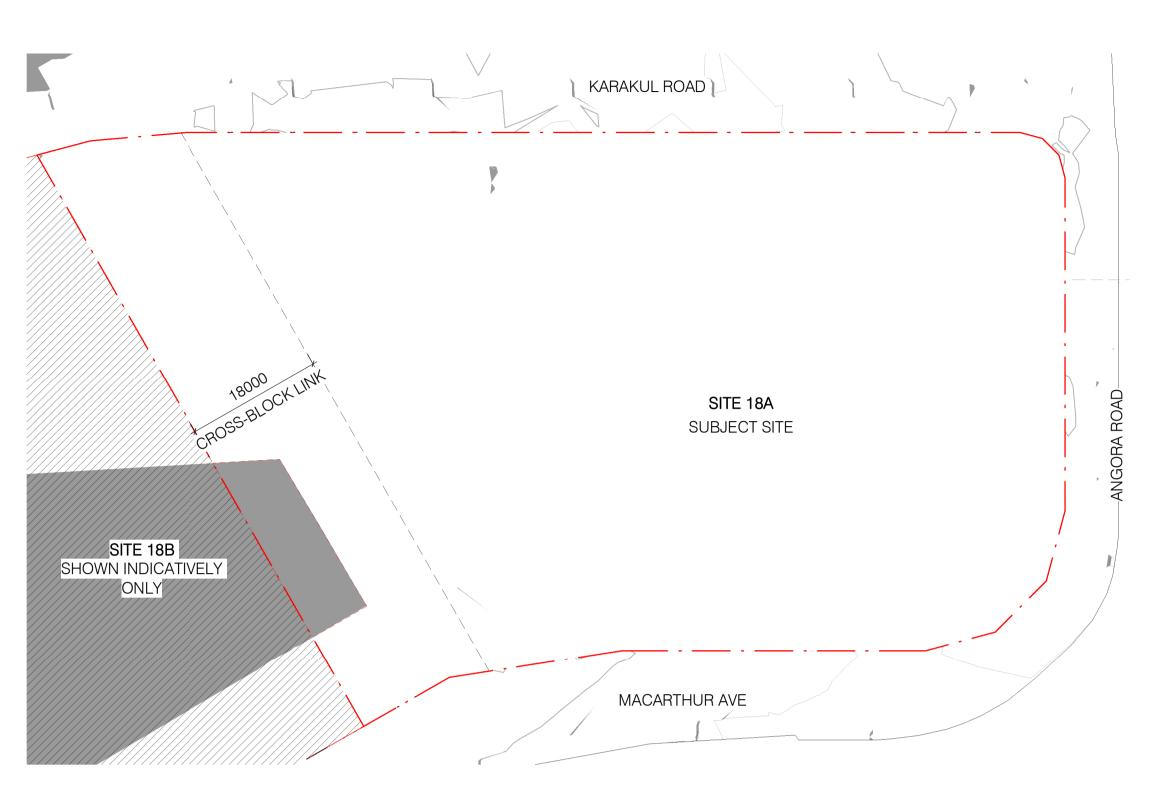
Melbourne VIC 3000 Australia

+61 3 9665 2300

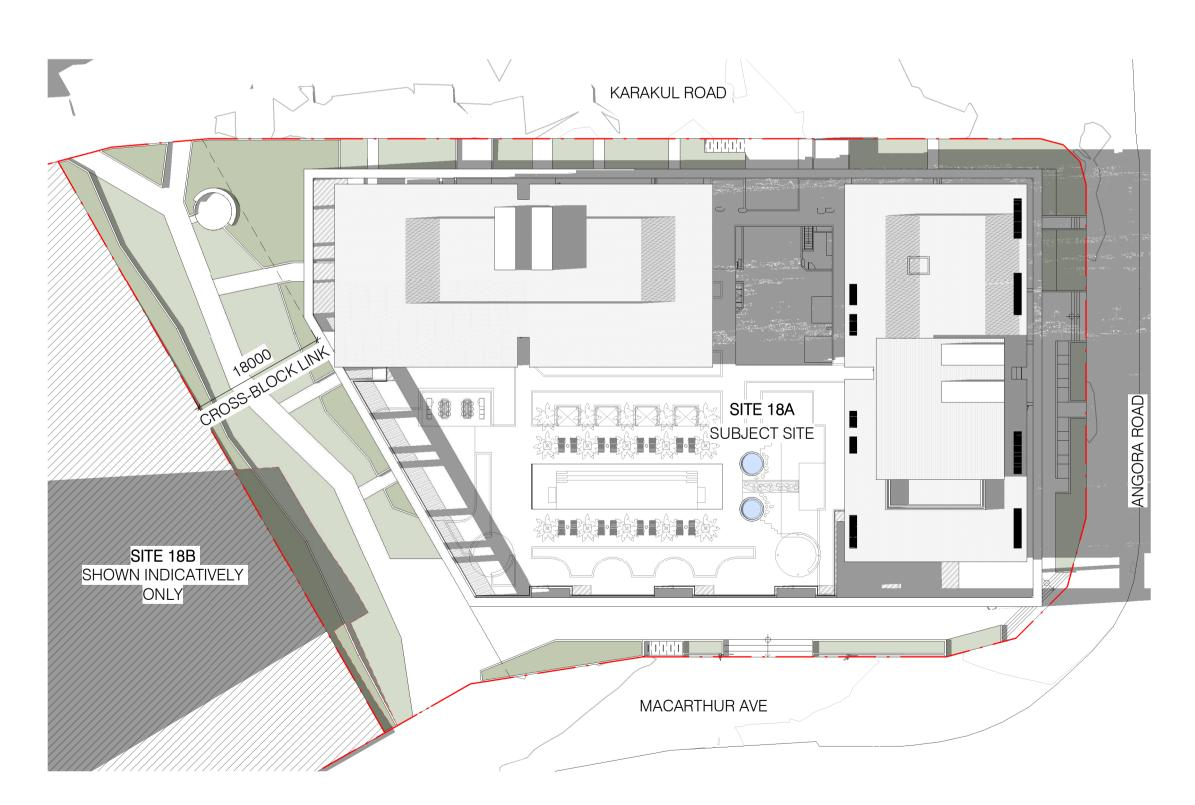
melb@carr.net.au carr.net.au

Project NORTHSHORE HAMILTON SITE 18A SHADOW DIAGRAMS - JUNE 21 - 9AM + 12PM

Project No 24047 16/12/2024 Dwg No TP2-9001 Scale @ A1 1:500 Drawn By ME Chkd CE Rev TP1



1 EXISTING SHADOW DIAGRAM - JUNE 21 - 3PM - SCALE 1:500



2 PROPOSED SHADOW DIAGRAM - JUNE 21 - 3PM - SCALE 1:500

Builders / Contractors shall verify all dimensions before any work commences. Dimensions shown are nominal. Figured dimensions shall take precedence over scaled dimensions. Any discrepancies are to be made known to the Architects / Designers studio prior to any works commencing on site. All shop drawings shall be submitted for review and manufacture shall not commence prior to the return of stamped shop drawings.

© Carr Architecture ABN 47 099 953 205 © Carr Interiors ABN 56 126 212 575

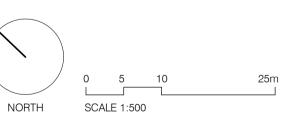
GENERAL NOTES

LEGEND

ADDITIONAL SHADOWS FROM PROPOSED DEVELOPMENT SHADOWS TO ADJACENT SITES

TP1 16/12/2024 DA ISSUE Rev Date Chkd Reason for Issue

Based on Drawings Received:

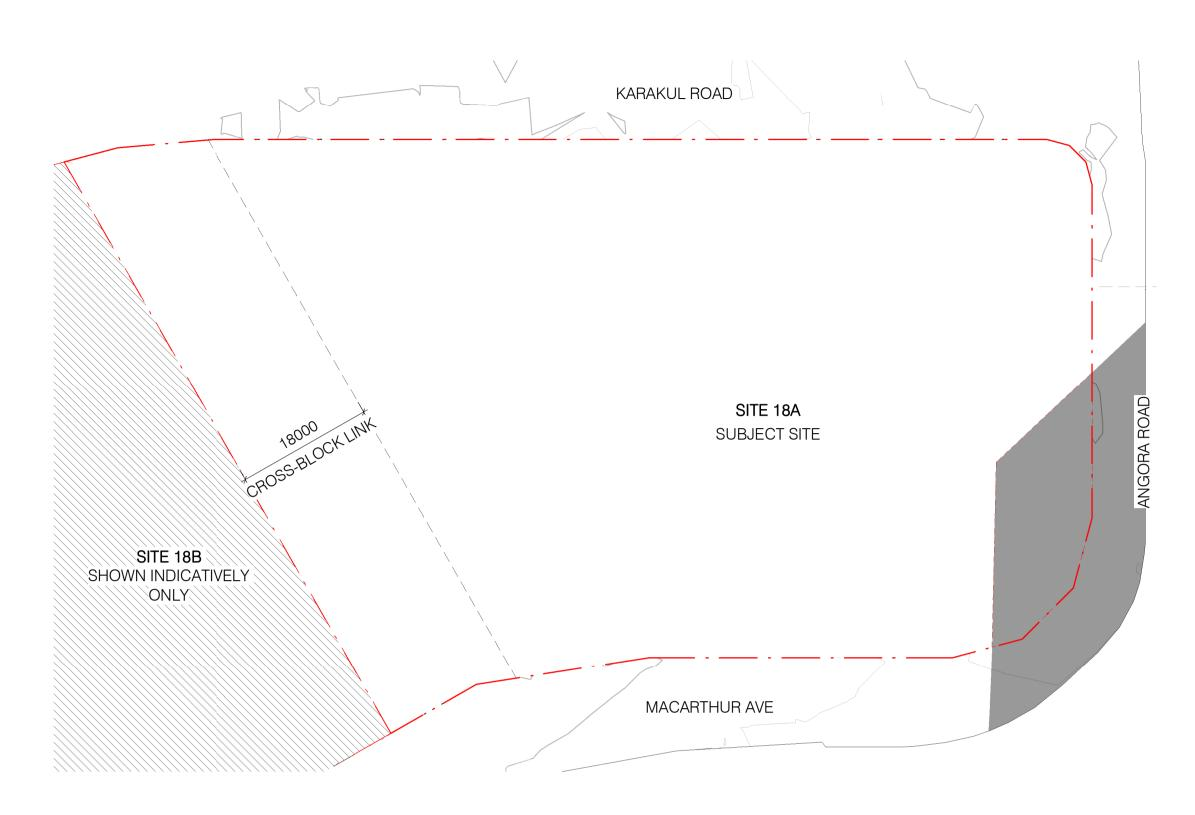


TOWN PLANNING ISSUE NOT FOR CONSTRUCTION

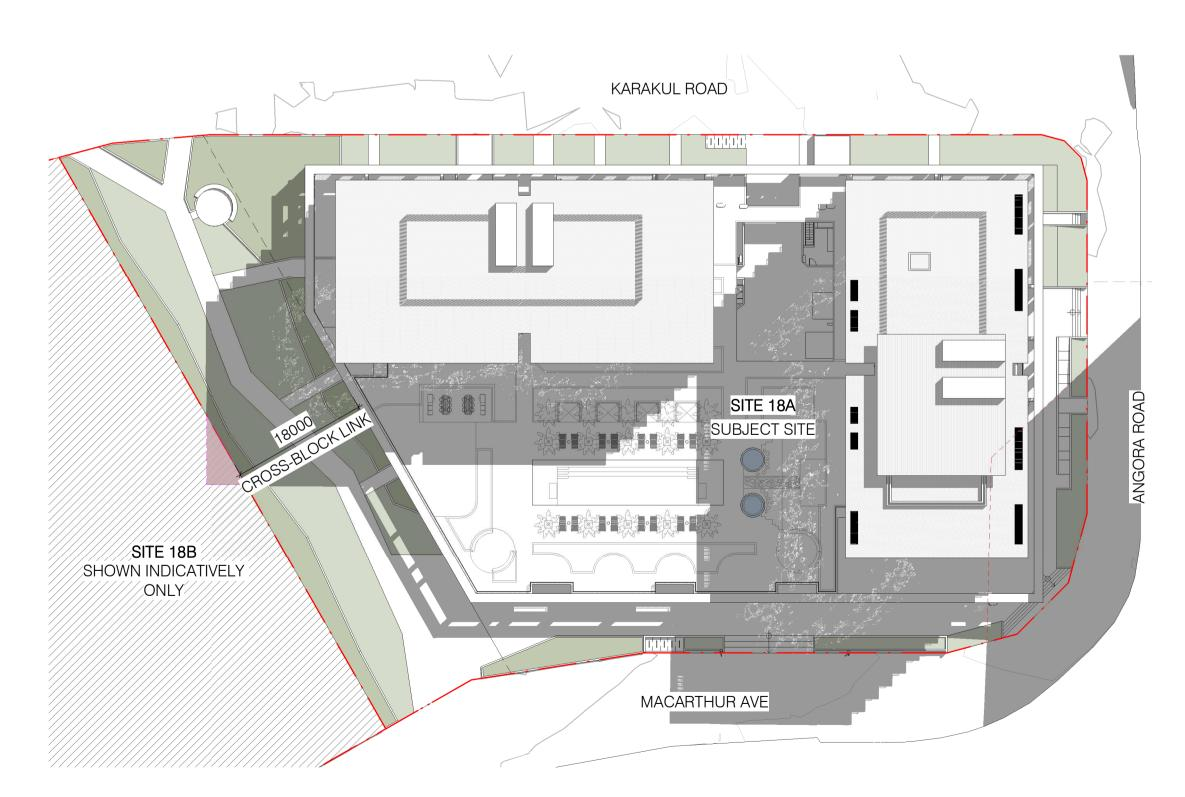


Project	NORTHSHORE HAMILTON
	SITE 18A
Title	SHADOW DIAGRAMS - JUNE 21 - 3PM

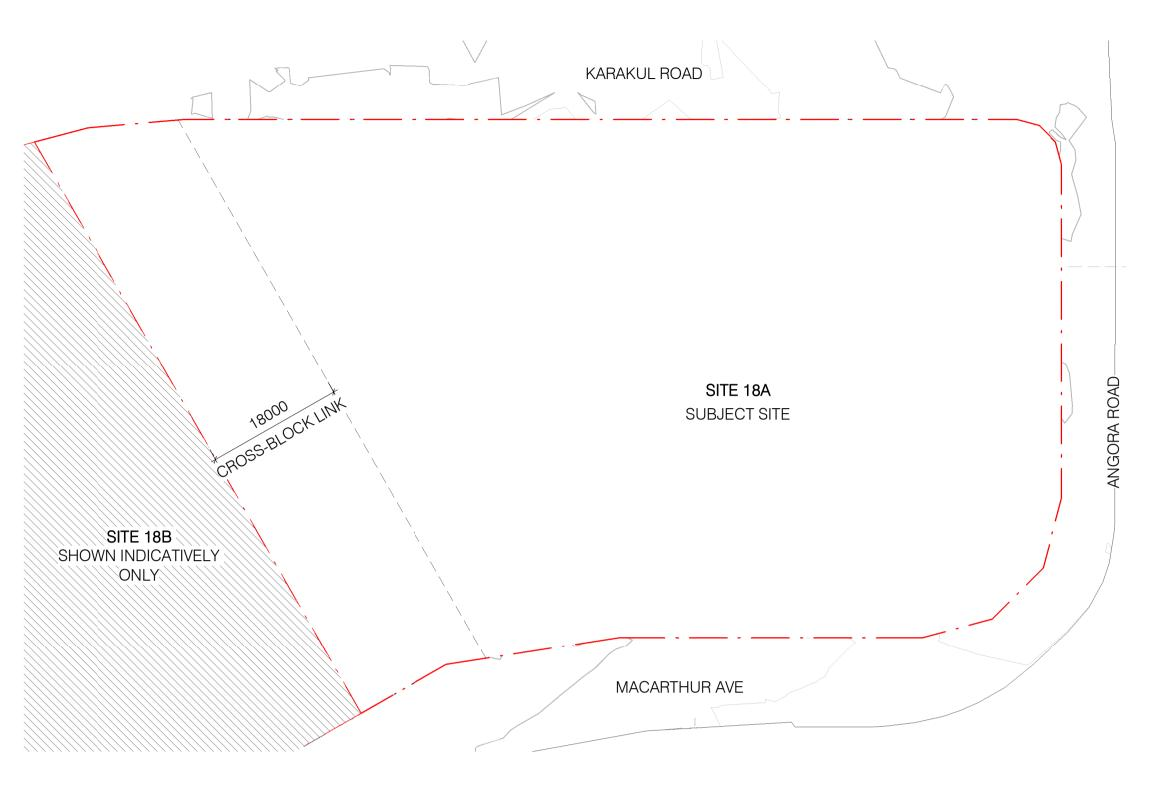
Date	16/12/20	024		Project No	24047
Scale @ A1	1 : 500			Dwg No	TP2-900
Drawn By	ME	Chkd	CE	Rev	TP1



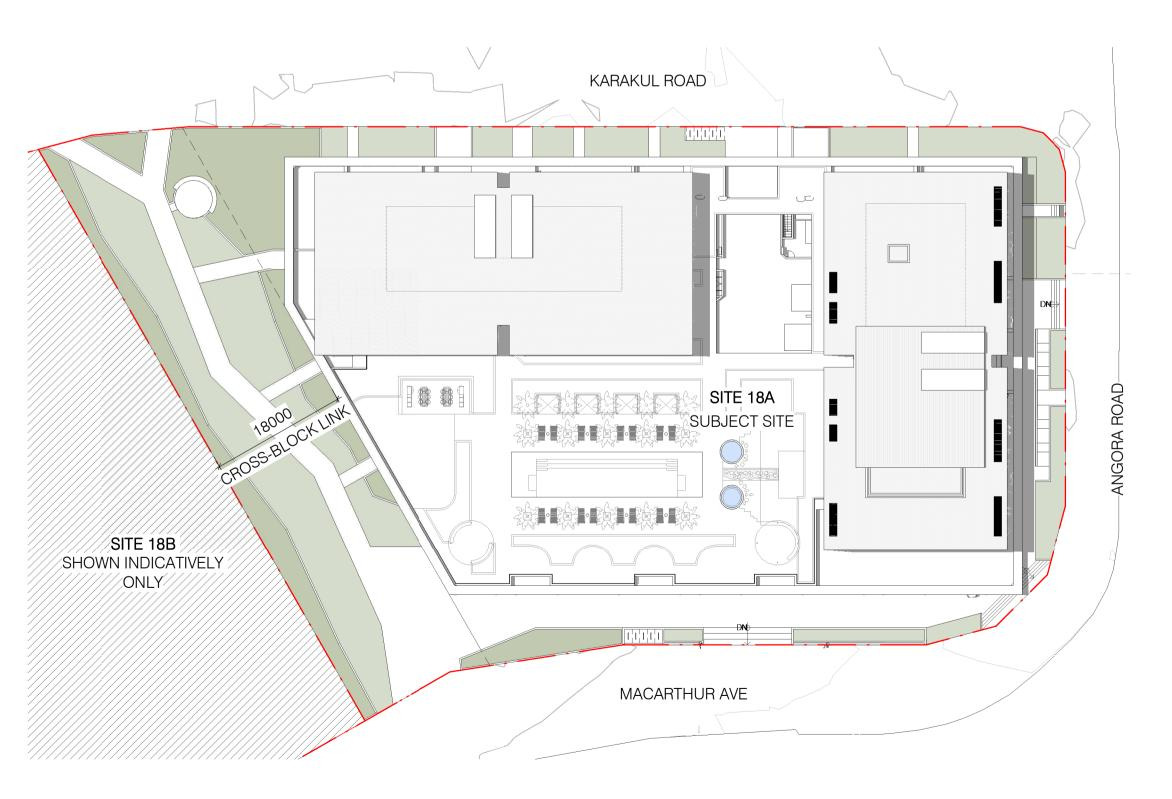




PROPOSED SHADOW DIAGRAM - DECEMBER 22 - 9AM
- SCALE 1:500



3 EXISTING SHADOW DIAGRAM - DECEMBER 22 - 12PM



4 PROPOSED SHADOW DIAGRAM - DECEMBER 22 - 12PM SCALE 1:500

Builders / Contractors shall verify all dimensions before any work commences. Dimensions shown are nominal. Figured dimensions shall take precedence over scaled dimensions. Any discrepancies are to be made known to the Architects / Designers studio prior to any works commencing on site. All shop drawings shall be submitted for review and manufacture shall not commence prior to the return of stamped shop drawings.

© Carr Architecture ABN 47 099 953 205 © Carr Interiors ABN 56 126 212 575

GENERAL NOTES

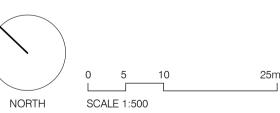
LEGEND

ADDITIONAL SHADOWS FROM PROPOSED DEVELOPMENT SHADOWS TO ADJACENT SITES

TP1 16/12/2024 DA ISSUE

Rev Date Chkd Reason for Issue

Based on Drawings Received:



TOWN PLANNING ISSUE NOT FOR CONSTRUCTION

Level 4 31 Flinders Lane Melbourne VIC

31 Flinders Lane Melbourne VIC 3000 Australia

+61 3 9665 2300

melb@carr.net.au carr.net.au

Project NORTHSHORE HAMILTON

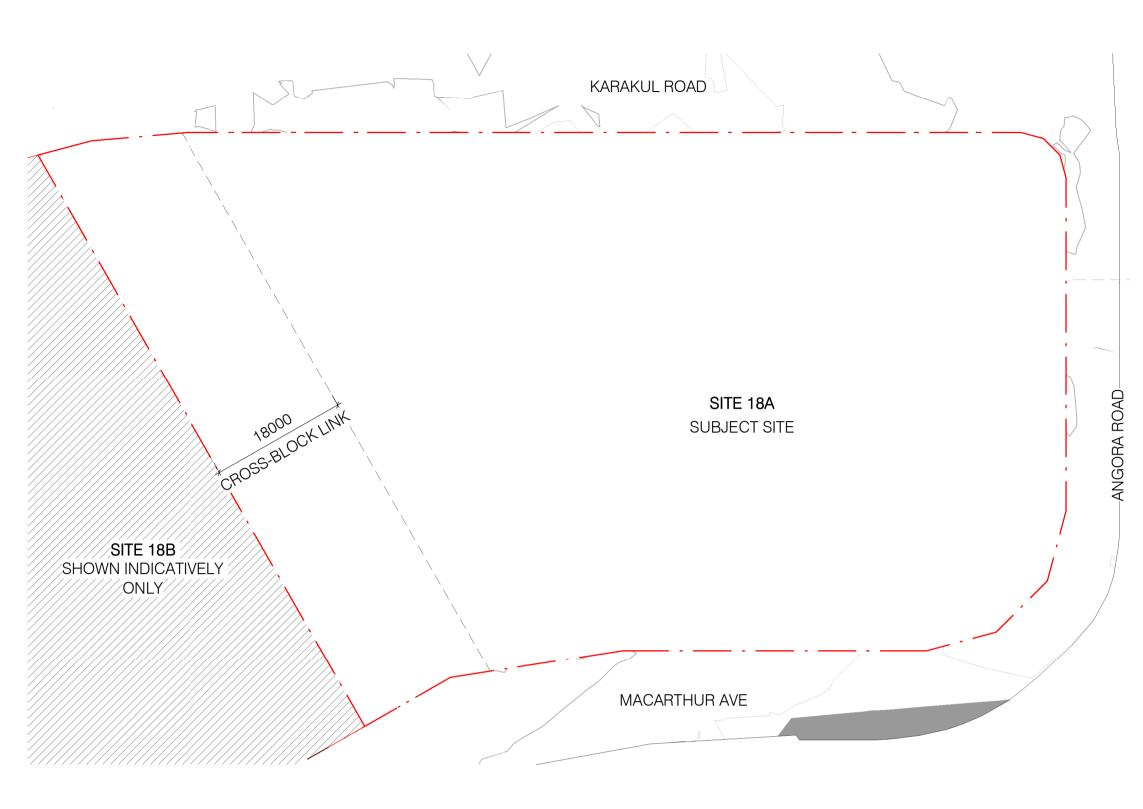
SITE 18A

Title SHADOW DIAGRAMS - DECEMBER 22 - 9AM + 12PM

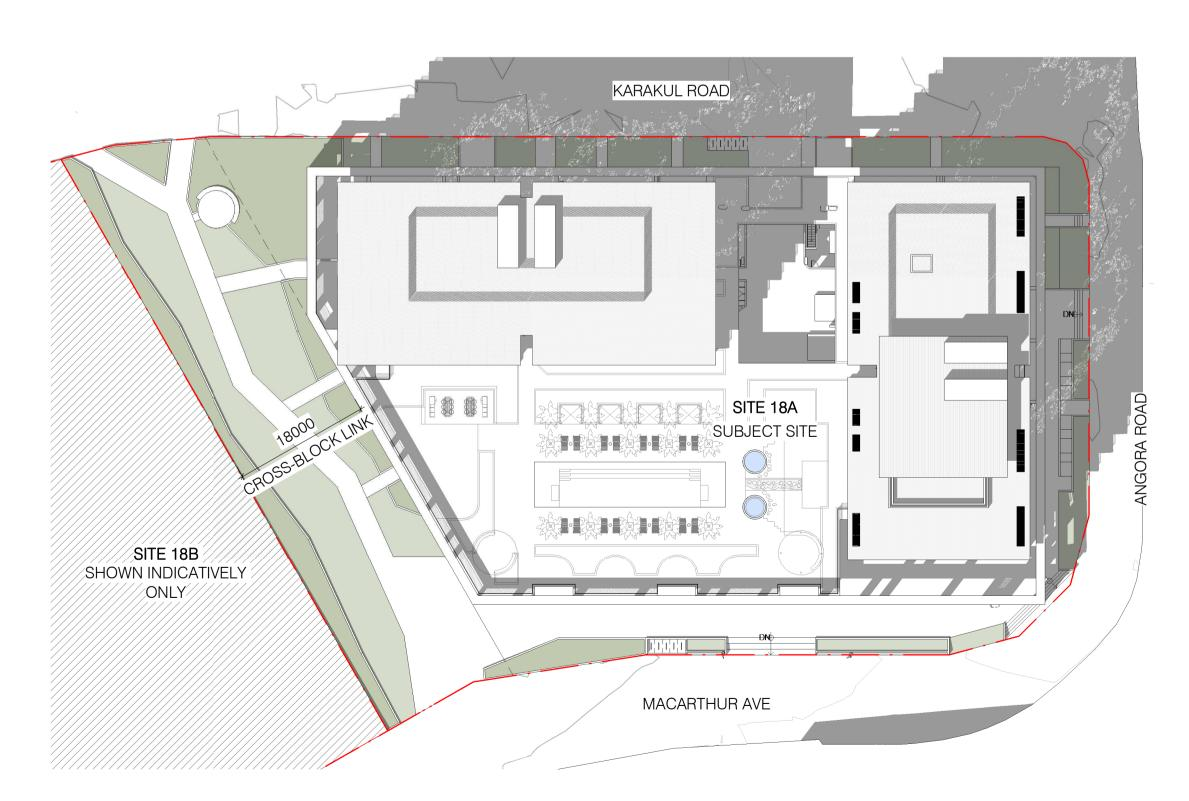
 Date
 16/12/2024
 Project No
 24047

 Scale @ A1 1:500
 Dwg No
 TP2-9003

 Drawn By
 ME
 Chkd CE
 Rev
 TP1



1 EXISTING SHADOW DIAGRAM - DECEMBER 22 - 3PM SCALE 1:500



PROPOSED SHADOW DIAGRAM - DECEMBER 22 - 3PM
- SCALE 1:500

Builders / Contractors shall verify all dimensions before any work commences. Dimensions shown are nominal. Figured dimensions shall take precedence over scaled dimensions. Any discrepancies are to be made known to the Architects / Designers studio prior to any works commencing on site. All shop drawings shall be submitted for review and manufacture shall not commence prior to the return of stamped shop drawings.

© Carr Architecture ABN 47 099 953 205 © Carr Interiors ABN 56 126 212 575

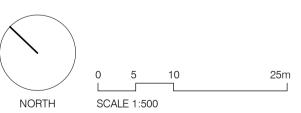
GENERAL NOTES

LEGEND

ADDITIONAL SHADOWS FROM PROPOSED DEVELOPMENT SHADOWS TO ADJACENT SITES

TP1 16/12/2024 DA ISSUE Rev Date Chkd Reason for Issue

Based on Drawings Received:



TOWN PLANNING ISSUE NOT FOR CONSTRUCTION



Project	NORTHSHORE HAMILTON
	SITE 18A
Title	SHADOW DIAGRAMS - DECEMBER 22 - 3PM

Project No 24047 Date 16/12/2024 Dwg No TP2-9004 Scale @ A1 1:500 Drawn By ME Chkd CE Rev TP1