# 5 Hercules Street, Hamilton Landscape statement of design intent

The Men

HERCULES STREET · HAMILTON

#### -CONTACT

#### **Dominic Powell**

Principal Landscape Architecture, Archipelago Architects Pty Ltd Mezzanine Floor / 33 Queen St, Brisbane City QLD 4000

T— +61 411 527 343

E— dp@archipelago.com.au

#### —DOCUMENT ISSUE RECORD

Client:	Limitless	
Report:	5 Hercules Street Hamilton	
	Statement of Landscape int	ent
File:	J:\Projects\22010_HSH_Hercules Street Hamilton	
Date:	Issue:	Checked:
06/07/22	Issued for DA_A	DP
19/12/23	Issued for DA_B	DP

#### © ARCHIPELAGO. All Rights Reserved

This work is copyright and cannot be reproduced or copied by any means without written permission of Archipelago Architects Pty Ltd. Any license, express or implied, to use this document for any purpose whatsoever is restricted to the terms of the agreement between Archipelago Architects Pty Ltd and the instructing party.

Design Approach	5
Landscape Design - Ground Level	6
Landscape Design - Level 1	9
Landscape Design - Level 2	10
Landscape Design - Level 3	11
Landscape Design - Level 4	13
Landscape Design - Level 4 Pool	15
Landscape Design - Level 22	17
Landscape Design - Rooftop	19
Landscape Design - Level 5 - 11	21
Landscape Design - Level 12	21
Landscape Design - Level 13-21	22
Landscape Design - Typical planter detail	23
Landscape Design - Proposed media depths	24
Appendix A - Irrigation Strategy report	

# **Landscape Design - Master Plan**



## **Design Approach**

The landscape design for "The Cullen" will deliver a lush subtropical haven for residents and their guests whilst concurrently contributing significantly to the local streetscape through character amenity and visual engagement.

For the Hercules Street frontage a richly textured public realm composition that embraces the sites heritage through the integration of historic wharf timber in a bespoke arbor structure engaging with the local neighbourhood to draw people in and energise their walking and cycling journeys.

Complementing the architectural facade along the lower levels a contemporary yet timeless palette of brown porphyry, olive trees and lush leafy subtropical and sculptural under-story planting in conjunction with the re-purposed historic timber features will realise a unique and visually activated frontage.

Cascading down from both the precast concrete facades at the upper level a diverse mix of attractive trailing plants within a sequence of planters will add an organic texture whilst simultaneously visually elevating the green of the ground-plane to contribute to the wider neighbourhood character.

# **Landscape Design - Ground Level**



## **Ground Level**

The public realm at ground level has been curated to celebrate both the sites unique location and its visual and physical role as an entry moment marker into the Portside precinct by creating a vibrant and engaging entry experience.

Hardscape treatments, and landscape embellishments have been designed to integrate with the built form, reference the sites history through material choices, reinforce the existing local landscape character, and contribute to the public streetscape.

In partnership with the buildings articulated and contemporary yet timeless architectural presence, the public realm deliberately blends the public realm in a seamless subtropical manner with an eclectic planting palette featuring richly textured sculptural ground-covers in partnership with the refined elegance of semi-mature olives tree resting resplendently within an elegant natural porphyry stone pavement.

A bespoke heritage wharf timber arbor featuring climbing species and cultural heritage signage will be a distinctive feature of the ground level frontage creating the possibility for a true local place to evolve through community engagement with the activated building ground floor.

#### Landscape palette

- 1. Exemplar entry statement landscape
- 2. Mixed agave species and creeping ground covers to create textural interest
- 3. Planted arbor adopting heritage wharf timbers
- 4. Feature pavement Crazy Pave
- 5. Ficus pumila Creeping fig
- 6. Subtropical shade planting mixed species
- 7. Heritage wharf timber totems
- 8. Feature seating Pico Pebble seat

















## **Ground Level - Sections**

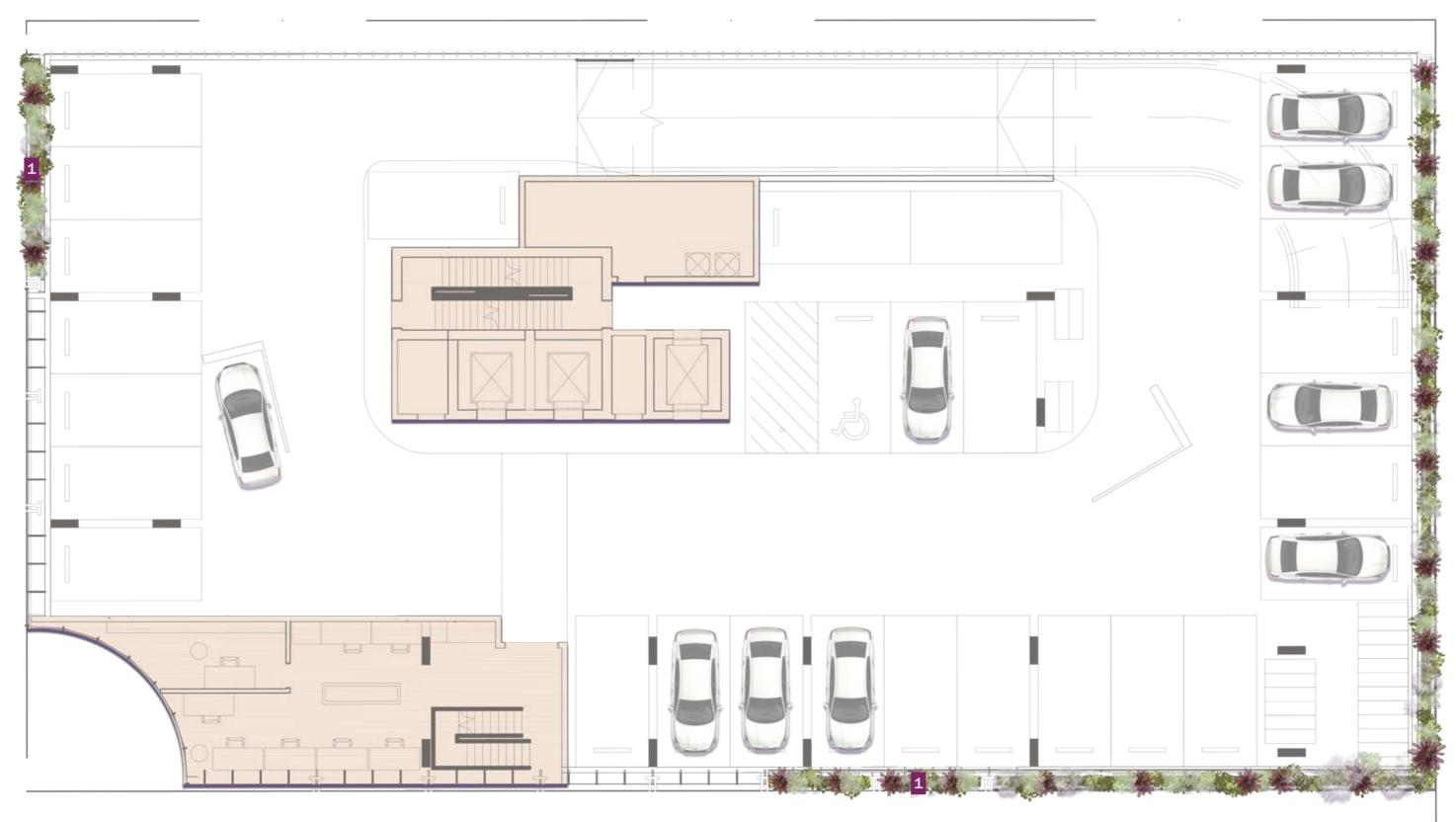
The ground level landscape is designed to celebrate the sites unique location as the secondary entry moment into the Portside precinct by creating a vibrant and engaging entry statement.

Hardscape treatments, and landscape embellishments have been designed to integrate with the built form and existing landscape character, contribute to the local streetscape and enhance the sub-tropical qualities of the site.



Section A - Main Street streetscape - Entry

# **Landscape Design - Level 1**

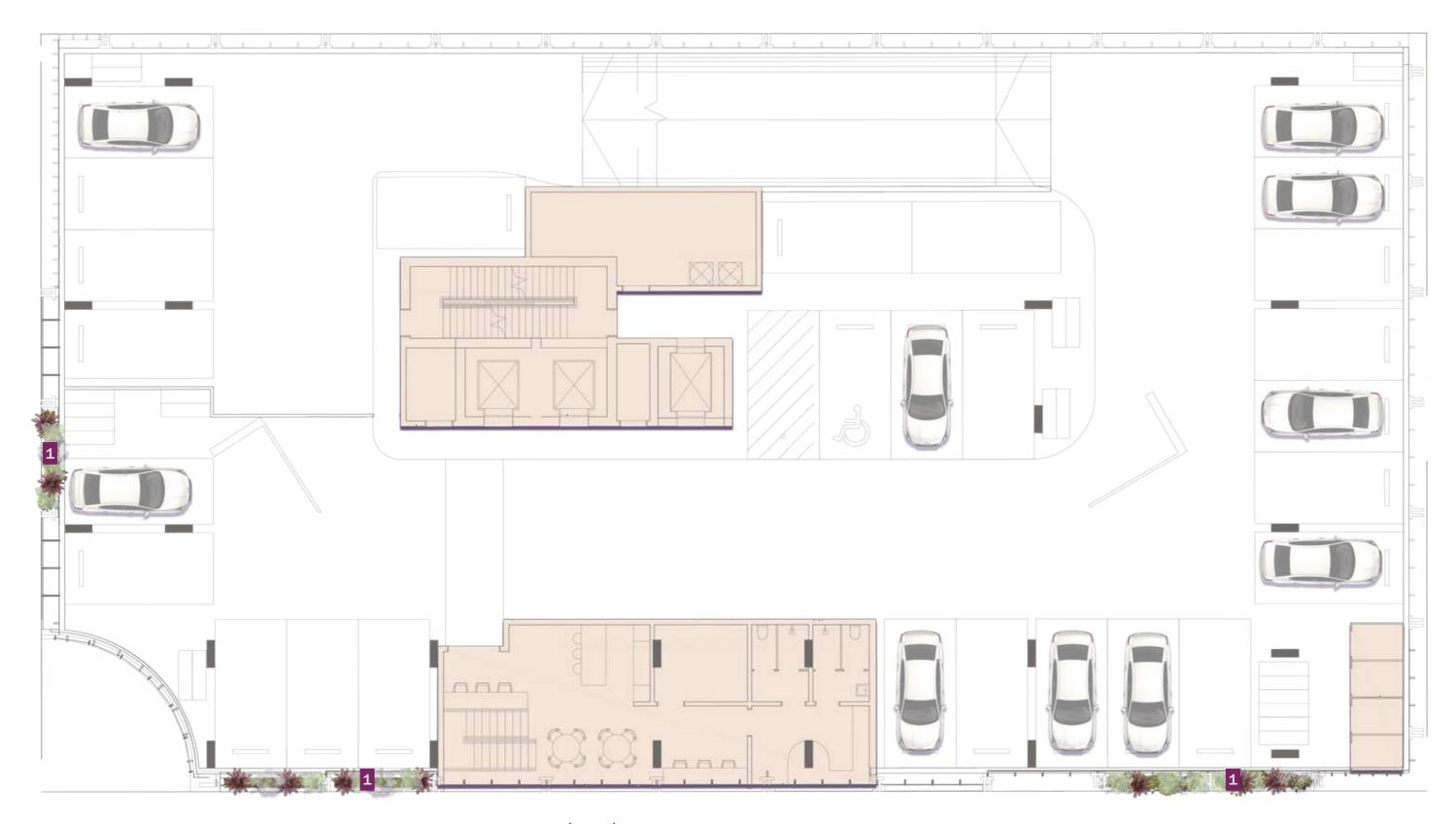


Legend

1. Subtropical feature podium planting



# **Landscape Design - Level 2**

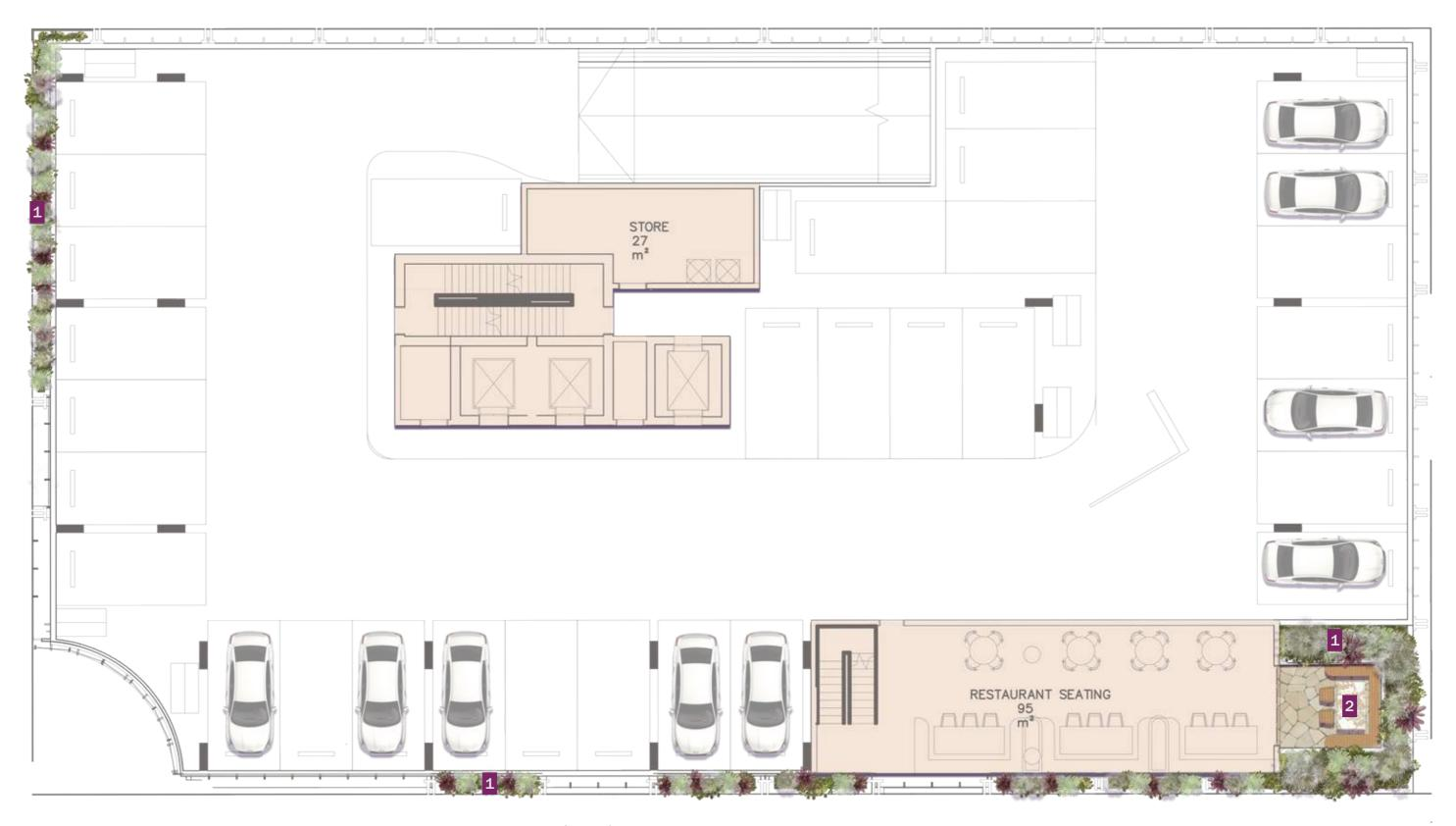


Legend

1. Subtropical feature podium planting



# **Landscape Design - Level 3 Outdoor Terrace**





1. Subtropical feature podium planting

2. Casual dining area for small groups



## **Level 3 Outdoor Terrace**

The recreation deck has been inspired by it's industrial location and brings together a combination of boutique industrial design and luxury to create a recreational space that users will want to be in.


A shaded oasis, the Level 4 amenities include a resort-style pool, cooking facilities, casual eating areas and a gym and fitness space for yoga and Pilates for residents to enjoy at their leisure.

#### **Planting palette**

Exposed to the elements with a constrained soil profile, the species chosen are tested in these conditions to complement the luxurious setting. A sample of proposed plant species is listed below.

P	lantin	g (	Indi	cativ	(e)
	MII (111	> \ '	ши	Juli	$\sim$ $^{\prime}$

1.	Alocasia macrorrhizos	Giant Taro			
2.	Alcantarea Imerialis 'Rubra'	Imperial Bromeliad			
3.	Zamia furfuracea	Cardboard Palm			
4.	Mesembryanthemum cordifolia	Baby sun rose			
5.	Casuarina glauca	Casuarina Cousin It			
6.	Dichondra argentea	Silver Falls			
7.	Philodendron congo	Rojo			
8.	Rhapis excelsa	Lady Palm			

















# **Landscape Design - Level 4 Recreation**





1. Subtropical feature podium planting

2. Casual seating areas for small groups

Feature pavement

5. Pool6. Poolside Lounge7. Pool fencing and gate

8. Stairs up from (19.1 - 20.150m FSL)

9. Wheelchair lift

O. Steps up to pool (20.15 - 20.60m FSL)

## **Level 4 Recreation**

The recreation deck has been inspired by it's industrial location and brings together a combination of boutique industrial design and luxury to create a recreational space that users will want to be in.

The Level 4 amenities include a resort-style pool, casual eating areas and a gym and fitness space for residents to enjoy at their leisure.

#### **Planting palette**

Exposed to the elements with a constrained soil profile, the species chosen are tested in these conditions to complement the luxurious setting. A sample of proposed plant species is listed below.

Planting (Indicative)		
1.	Alocasia macrorrhizos	Giant Taro
2.	Alcantarea Imerialis 'Rubra'	Imperial Bromeliad
3.	Zamia furfuracea	Cardboard Palm
4.	Anthurium Great Red	Flamingo Lilly
5.	Rosmarinus officinalis 'Prostratus'	Prostrate Rosemary
6.	Trachelospermum	Star jasmine
7.	Bismarck Palm	Bismarck Palm
8.	Rhapis excelsa	Lady Palm







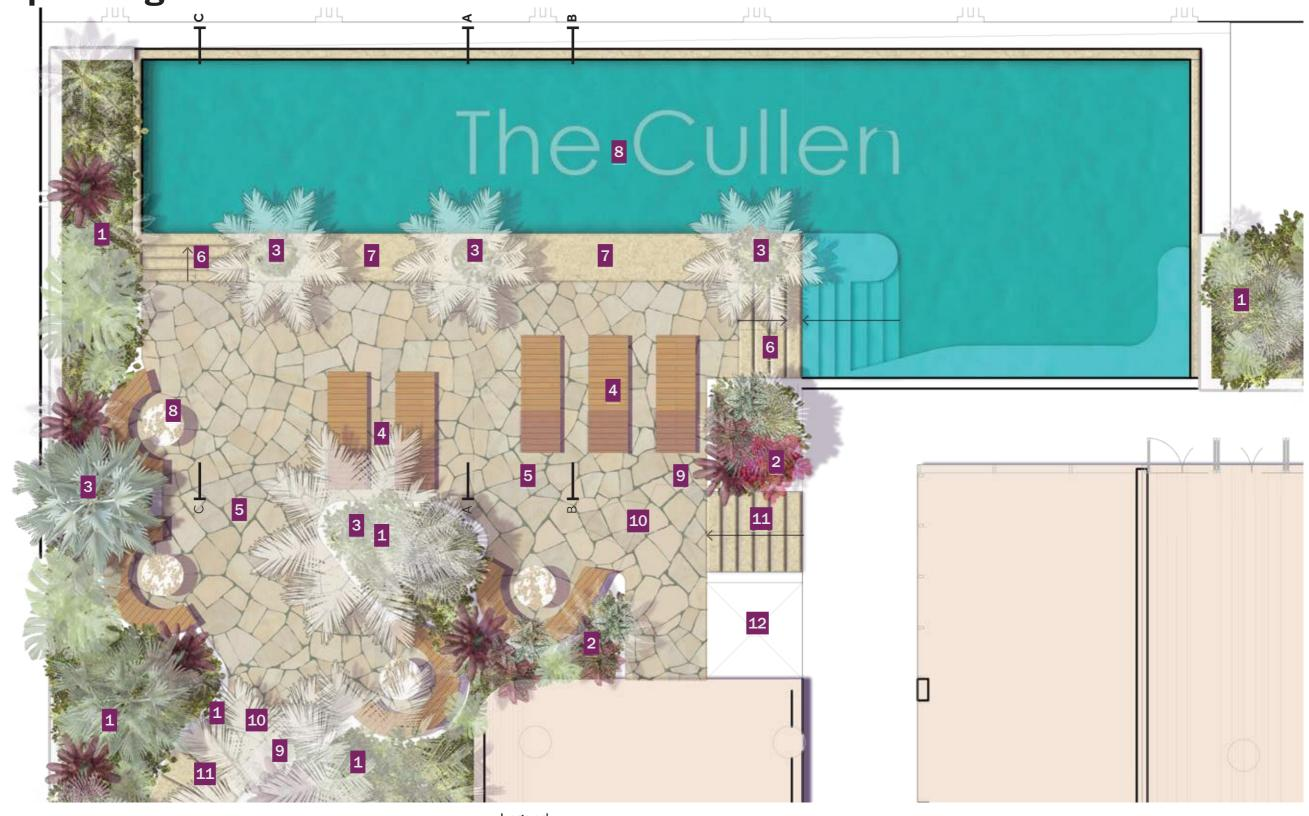








Landscape Design - Level 4 Pool





1.	Podium planting	5.
2.	Podium shade planting	6.
3.	Palm planting	7.
4.	Day bed	8.

Feature paving
Pool entry stairs up (20.15 - 20.60m FSL)
0.9m Pool seating ledge
Pool

9.	Pool fence
10.	Pool Gate
11.	Stairs up from (19.1 - 20.150m FSL)
12.	Wheelchair lift

## **Level 4 Pool**

Planting surrounding the pool will be in planters flush with the pool coping with edge protection through a glass balustrade to give a sense of expansiveness. Planting will cascade from the pool edge over the facade to soften the built form edge whilst providing a green skirt to the recreation terraces viewlines out.


The pool has been articulated to provide for 20m lap and casual swimming

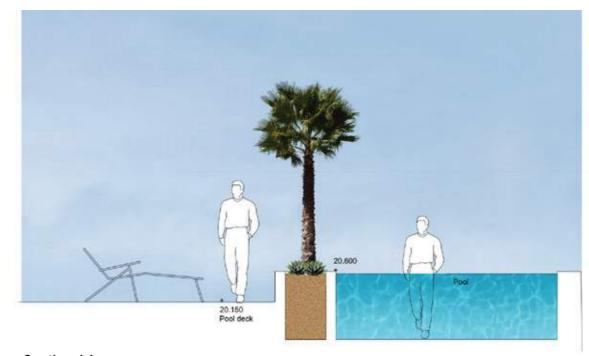
#### **Planting palette**

Pool friendly plants will be chosen for their low maintenance, drought tolerance, non invasive roots and ability to cope with the challenges of pool adjacency.

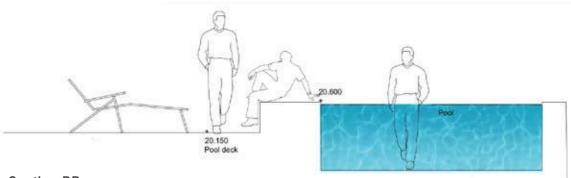
Plan	Planting (Indicative)		
1.	Livistona australis	Cabbage Palm	
	Phoenix canariensis	Canary Island date pal	
	Philodendron 'xanadu'	Xanadu	
	Senecio serpens	Blue chalk sticks	
	Dichondra argentea	Silver Falls	
2.	Mixed shade species (Eppipremnum aureum, Peperomia obtusifolia, Syngonium podophyllum)		



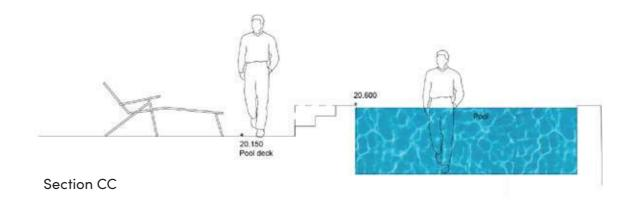




Section AA



Section BB



# **Landscape Design - Level 22**



#### Legend

- Penthouse open plan outdoor terrace
- Integrated seating
- Outdoor kitchen
- Podium planting mixed species



## Level 22

The Penthouse Terraces provide the opportunity to experience local and long views from behind a parapet of subtropical planting. The edge planters will provide a safe sold "green" edge with low ground-covers and cascading planting softening the roof profile whilst also providing a sense of prospect and refuge - allowing the viewer to see but not feel exposed.

#### **Planting palette**

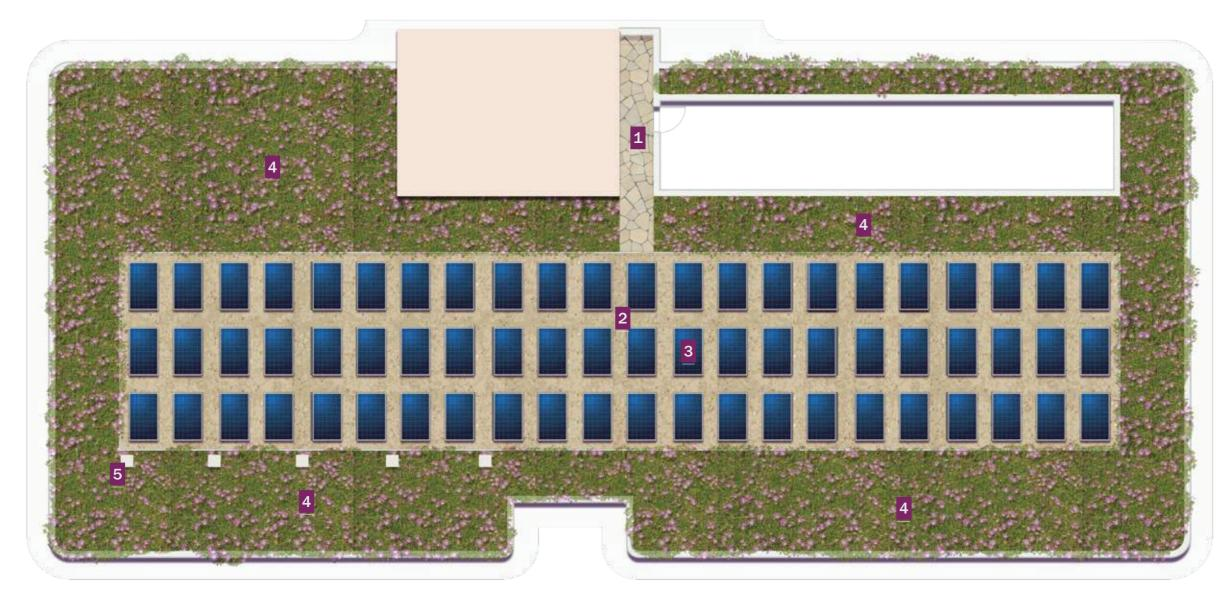
The planting palette for the roof text will feature a diversity of native and exotic species suited to the challenging conditions present on higher building levels.

Planting (Indicative)		
1. Russelia equisetiformis	Fire cracker fern	
2. Casuarina glauca	Casuarina Cousin It	
3. Carpobrotus glaucencens	s Pig face	
4. Brachyscome multifida	Native Daisy	
5. Dichondra argentea	Silver Falls	
6. Epipremnum aureum	Devils ivy	
7. Senecio serpens	Blue Chalk Sticks	
8. Westringia fruticosa	Native Rosemary	





# **Landscape Design - Level 23 Rooftop**



## Legend

1.	Pavement
2.	Decorative Gravel
3.	Solar panel
4.	Fytogreen extensive green roof system
5.	Urban Bee hives



## **Level 23 Rooftop**

The Roof top offers the opportunity for the integration of solar panels with a extensive green roof system (Fytogreen), creating a biosolar rooftop.

## **Planting palette**

The planting palette for the roof will be designed with Fytogreen.

Planting (Indicative)

1. Sedum Sp.



Biosolar rooftop exemplar



Exemplar Urban Beekeeping

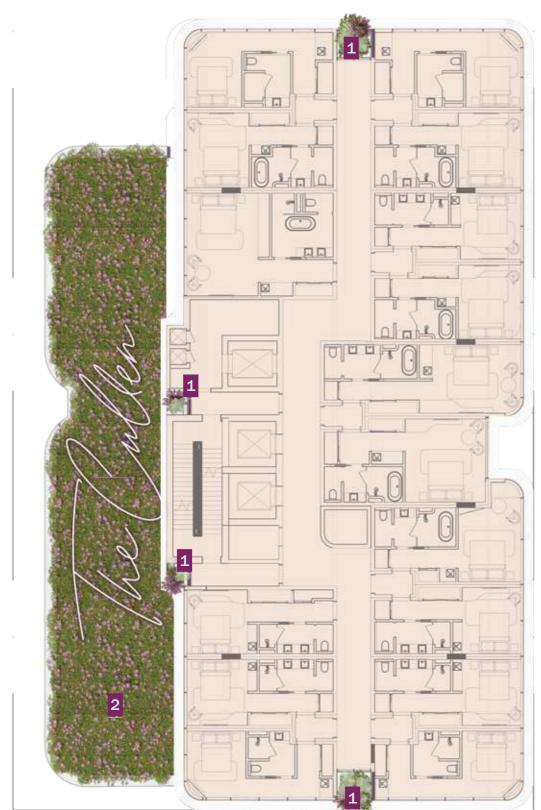


Exemplar rooftop planting



Exemplar rooftop planting

# **Landscape Design - Upper Levels Levels 5-11**

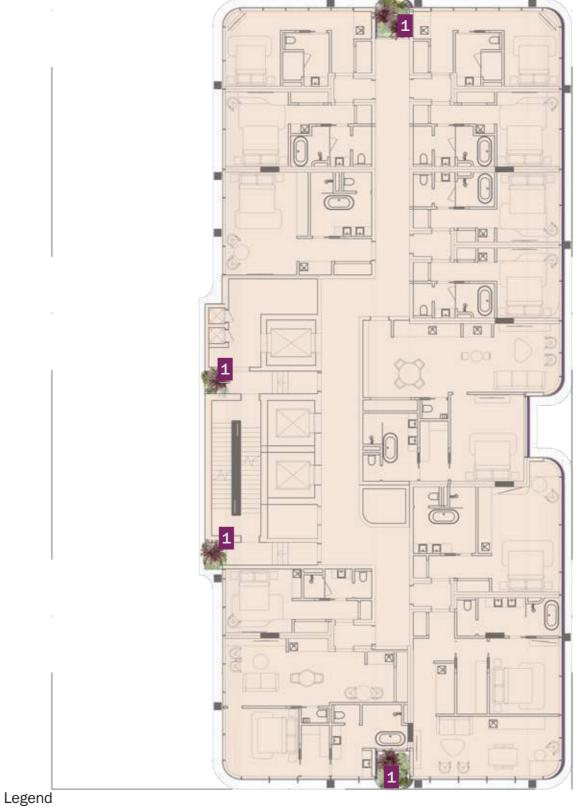


Legend

Podium edge planting

Extensive green roof system (Fytogreen). to Level 4 Rooftop with intergrated signage

## Levels 12

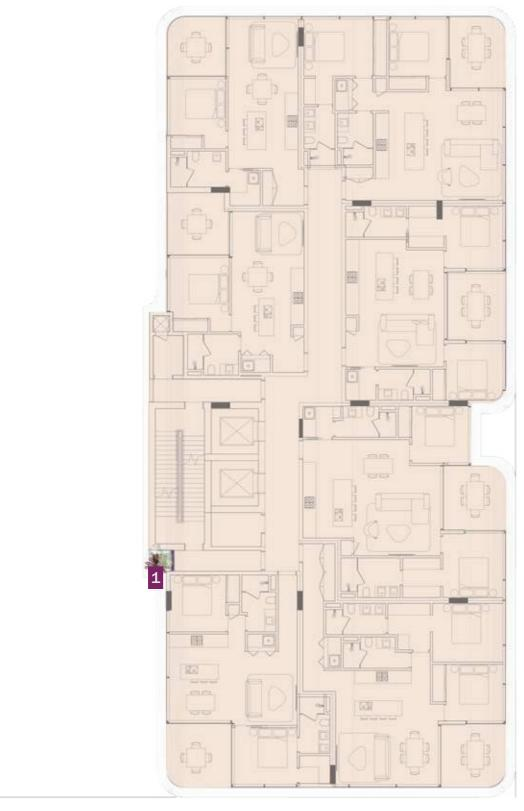




Podium edge planting



# Landscape Design - Upper Levels Levels 13-21



Legend

1. Podium edge planting



## **Planting palette**

#### **Cascading plants**

1.	Convolvulus sabatius	
⊥.	Corivorvarus sabatius	

- Rosmarinus Prostrate Rosemary
- Epopremnum 'devils ivy' 3.
- Dichondra 'Silver Falls'









#### Climbers

- Stephanotis floribunda 5.
- 6. Ficus pumila
- Monstera deliciosa 7.
- Chonemorpha fragrans 8.

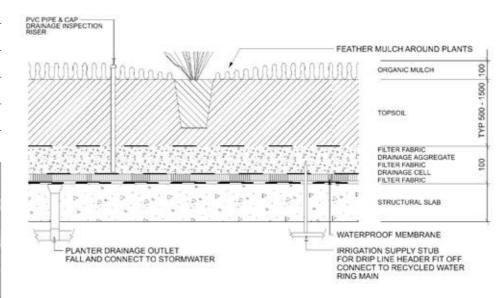








## Typical planter detail



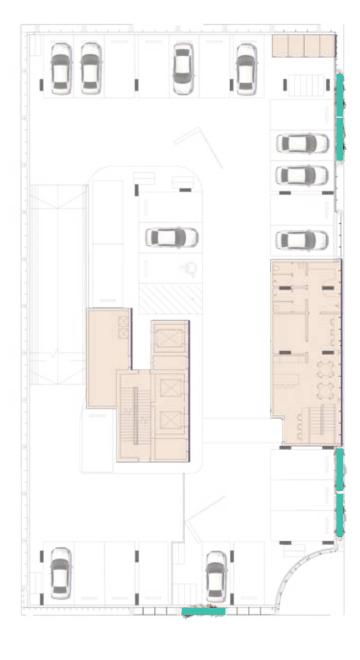
#### Legend

- Podium edge planting
- Feature podium planting

# **Landscape Design - Media depths**







**Ground Floor** NTS (

Legend

Podium planting 600mm depth

Planting on natural ground

On Podium planting - levels 01.

Legend

Podium planting 600mm depth

On Podium planting - Level 2 NTS (

Legend

Podium planting 600mm depth







On Podium planting - Level 4 NTS (

Legend

Podium planting 600mm depth Podium planting 1200mm depth On Podium planting - Level 05-11 NTS (

Legend

Podium planting 600mm depth Podium planting 200mm depth (Fytogreen system) to level

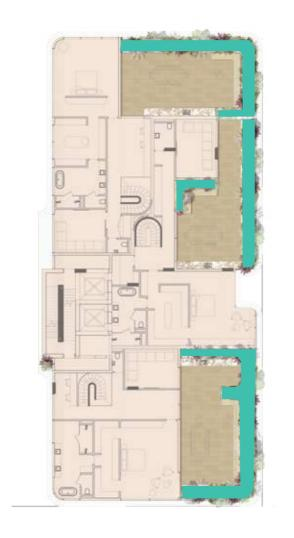
On Podium planting - Level 12


Legend

Podium planting 600mm depth Podium planting 200mm depth (Fytogreen system)









On Podium planting - Level 13-21 NTS (

Legend

Podium planting 600mm deptH

On Podium planting - Level 22 NTS (

Legend

Podium planting 600mm depth

On Podium planting - Level 23 NTS (

Legend

Podium planting 200mm depth (Fytogreen system)

# 5 Hercules Street Hamilton

# **Irrigation Strategy Report**