HERCULES STREET

19 HERCULES ST HAMILTON, BRISBANE QLD 4000

DEVELOPMENT APPLICATION

PLANS AND DOCUMENTS referred to in the PDA **DEVELOPMENT APPROVAL**



Approval no: DEV2020/1165

9th December 2021 Date:

NO.	DESCRIPTION	Drawing Scales
DA 000	COVER SHEET	
DA 001	LEGEND AND BASIX	
DA 002	LOCATION PLAN	1:500
DA 003	SITE ANALYSIS	
DA 101	BASEMENT 5	1:200
DA 102	BASEMENT 4	1:200
DA 103	BASEMENT 3	1:200
DA 104	BASEMENT 2 PLAN	1:200
DA 105	BASEMENT 1 PLAN	1:200
DA 106	GROUND FLOOR	1:200
DA 107	MEZZANINE	1:200
DA 108	LEVEL 1	1:200
DA 109	LEVELS 2, 9,+10 PLANS (TYP LOWER W/ SKYGARDENS TO EAST)	1:200
DA 110	LEVELS 3, 4, 7, 8, 11, 12 + 15 PLANS (TYP LOWER)	1:200
DA 111	LEVELS 5, 6,13+14 PLANS (TYP LOWER W/ SKYGARDENS TO WEST)	1:200
DA 112	LEVELS 16, 19, 20 (TYP UPPER)	1:200
DA 113	LEVELS 17 + 18 (TYP UPPER W/ SKYGARDENS TO EAST)	1:200
DA 114	LEVELS 21 + 22 (TYP UPPER W/ SKYGARDENS TO WEST)	1:200
DA 115	LEVEL 23	1:200
DA 116	LEVEL 24	1:200
DA 117	LEVEL 25	1:200
DA 118	LEVEL 26	1:200
DA 119	LEVEL 27	1:200
DA 120	LEVEL 28	1:200
DA 121	ROOF	1:200
DA 201	NORTH ELEVATION HERCULES STREET	1:200
DA 202	EAST ELEVATION	1:200
DA 203	SOUTH ELEVATION	1:200
DA 204	WEST ELEVATION	1:200
DA 301	SECTION AA	1:200
DA 302	SECTION BB	1:200
DA 303	SECTION CC	1:200
DA 401	ADAPTABLE UNIT	
DA 402	AREA CALCULATIONS DIAGRAMS	
DA 403	SUNSTUDIES @ JUNE 21st	
DA 404	SUNSTUDIES @ JUNE 21st	
DA 701	MATERIALS AND FINISHES SCHEDULE	
DA 801	PHOTOMONTAGE	
DA 802	PHOTOMONTAGE	
DA 803	PHOTOMONTAGE	

DESCRIPTION

© FUSE ARCHITECTURE. © FUSE ARCHITECTURE.

*NO REPRODUCTION WITHOUT PERMISSION
UNLESS NOTED OTHERWISE.

*THIS DRAWING IS NOT FOR CONSTRUCTION.

*ALL DIMENSIONS AND LEVELS ARE TO BE CHECKED ON SITE
PRIOR TO THE COMMENCEMENT OF WORK.

*INFORM FUSE ARCHITECTURE OF ANY *DISCREPANCIES FOR
CLARIFICATION BEFORE PROCEEDING WITH WORK.

*DRAWINGS ARE NOT TO BE SCALED.

*USE ONLY FIGURED DIMENSIONS.

*REFER TO CONSULTANT DOCUMENTATION FOR FURTHER
INFORMATION.

file:

1944 HAMILTON

print date and time: Monday, 7 December 2020

1944_HAMILTON

NO STRUCTURAL OR SERVICE ENGINEERING INPUT OR COORDINATION HAS BEEN PROVIDED IN THE PREPARATION OF THE DRAWINGS. DRAWINGS CANNOT BE RELIED UPON FOR THE BASIS OF MARKETING SALES OR CONSTRUCTION QUOTATION.

LEGEND

REVISION ID AMENDMENT 7/02/2020 FOR INFORMATION PRELIMINARY 16/10/2020 PRELIMINARY 30/10/2020 ISSUE FOR DA 7/12/2020

FUSE ARCHITECTURE | URBAN DESIGN | INTERIOR DESIGN

STUDIO 64 61 MARLBOROUGH STREET SURRY HILLS NSW 2010 MAIL@FUSEARCHITECTURE.COM.AU ABN 81 612 046 643 NOMINATED ARCHITECT RACHID ANDARY 8627



Level 1, 8 Knox Lane Double Bay NSW 2028

HERCULES STREET

19 HERCULES ST HAMILTON, BRISBANE QLD 4000

1944 CHECKED

DATE 7/12/2020

PROJECT STATUS DEVELOPMENT APPLICATION

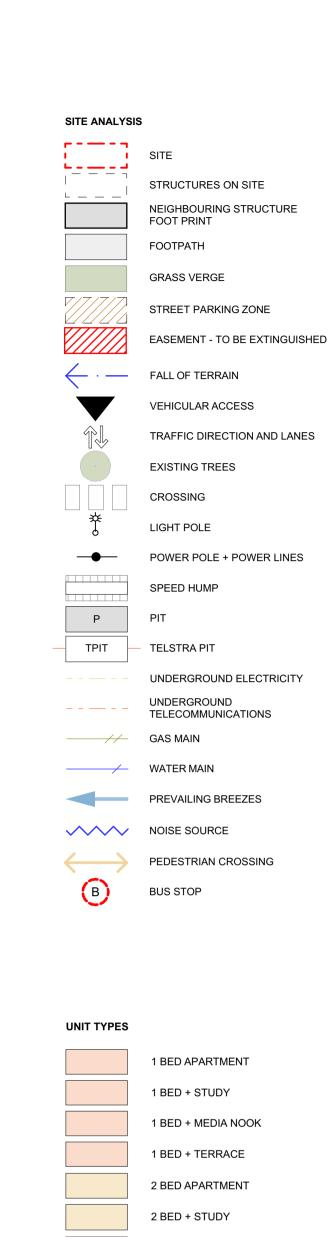
DRAWING TITLE **COVER SHEET**

DA 000

REVISION.

Α	A ALIGN	GA	G GREASE ARRESTOR
(A) AC	ACOUSTIC AIR CONDITIONING	GB GBC	GAS BAYONET GARBAGE CHUTE
ACC	ACCESSIBLE ACCESS CONTROL SYSTEM	GBR	GARBAGE ROOM
AD	ACCESS DECK	GC GD	GLASS CLEAR GLASS, DECORATIVE
	ADJUSTABLE ADAPTABLE	GDR GE	GRATED DRAIN GROOVED EDGE
	ACCESS HATCH AUSTRALIAN HEIGHT DATUM	GHR GL	GARBAGE HOLDING ROOM GLASS TYPE
	ALUMINIUM AMBULANT	GLR GM	MECHANICAL GRILLE GAS METER
AP	ACCESS PANEL FIXED VERTICAL LADDER	GP GPO	GLASS PANEL
ASP	ANTI-SLIP PLATE AWNING	GPT GR	GROSS POLLUTANT TRAP GRAB RAIL
AVVIN		GRL	GROUND LINE
В	B BATHROOM BEDDOOM	GS GT	GLAZING SUITE GLASS, TRANSLUCENT
BD BG	BEDROOM BOX GUTTER		H
BGS BH	BOOM GATE SYSTEM BULKHEAD	H HC	HYDRAULIC SERVICES HOSE COCK
BJ BKP	BUTT JOINT BICYCLE PARKING	HD HDR	,
BKR BKS	BICYCLE RACK BICYCLE STORAGE	HDO HIR	HANDLE HIGH IMPACT RESISTANT
BL BLK	BALUSTRADE BLOCK WALL	HK HMR	
BOL BSN	BOLLARD BASIN	HP HR	HIGH POINT HANDRAIL
BSP BST	BATH SPOUT BALLAST	HRV HWS	
BT BTH	BENCHTOP BATHTUB	HWU	HOT WATER UNIT
BTN BTP	ALUMINIUM BATTEN BOTTLE TRAP	ID	I INSIDE DIAMETER
BTR	BOUNDARY TRAP BRICK (FACE BRICK)	IL (INA)	INVERT LEVEL
	BRICK (GLAZED FEATURE BRICK) BALCONY	ÌNS	INSULATION
БТ		INT IO	INTERCOM INSPECTION OPENING
C	COMMERCIAL	-	J JOHNEDY TYPE
CBC	CAPPING CUBICLE SYSTEM	J JF	JOINERY TYPE JOINERY FINISH
CBF CEA	CONCRETE BROOM FINISH CONCRETE EXPOSED AGGREGATE FINISH	JP	JOINERY PULL
CF CFC	CRITICAL FACE COMPRESSED FIBRE CEMENT	K	K KITCHEN
CFF CGF	CONCRETE FLOAT FINISH CONCRETE GROOVE FINISH	KB KE	KERB KITCHEN EXHAUST
CH CHE	CEILING HEIGHT CHAMFERED EDGE		L
CHS (CI)	CIRCULAR HOLLOW SECTION CAST IN	L LB	LIVING LETTER BOX
CIS CJ	CISTERN CONTROL JOINT	LBY LCB	LOBBY LIFT CALL BUTTON
CKT	COOK TOP CENTRE LINE	LCL LG	LIFT CALL BOTTON LIFT CALL LANTERN LOWER GROUND
CLD	CLADDING	LM	PLASTIC LAMINATE
CLNR	CLOACK ROOM CLEANER STORE	LP LRA	LOW POINT LOBBY RELIEF AIR
CNR	CEMENT RENDER/ ACRYLIC CORNER	LSA LT	LOBBY SUPPLY AIR LAUNDRY TUB
COL	CONCRETE OFF-FORM FINISH COLUMN	LV LY	LOUVRES LAUNDRY
COMS	COMMERCIAL COMMUNICATIONS SERVICES		M
cos	CONCRETE FINISH CHECK ON SITE	M MATV	MECHANICAL SERVICES MASTER ANTENNA TELEVISION SERVICE
	CAR PARK SPACE CONCRETE PRECAST	MBP MBX	
CPE	CUPBOARD CAR PARK EXHAUST	MCP MDR	
CPL CPS	COVER PLATE CARPARK SUPPLY	MDSP MGB	MULTI-USE DISPENSER UNIT MOBILE GARBAGE BIN
CPT CS	CARPET CEILING FINISH	MJ MOV	MITRE JOINT MICROWAVE OVEN
	CEMENTITIOUS SCREED FINISH COUNTERSUNK	MR MRR	MIRROR
CSNK	CLEANERS SINK CONCRETE STEEL TROWEL FINISH	MRV MS	MEDIUM RIGID VEHICLE MASONRY WALL TILES
CTF	CERAMIC TILE FLOOR FINISH CERAMIC TILE WALL FINISH	MSB MTR	MAIN SWITCH BOARD SERVICES METER
CVJ	CONDENSER UNIT COVED JUNCTION	MV MVJ	MECHANICAL VENT MOVEMENT JOINT
CW	COLD WATER	IVIVJ	
CWS	CAR WASH BAY COLD WATER SUPPLY	NGL	N NATURAL GROUND LEVEL
CY	COURTYARD	NOM	NOMINAL
D	D Dining	(O)	O OPERABLE
	DRIP GROOVE DOUBLE WEATHERPROOF POWER POINT	OD OFS	OVERHEAD DOOR OVER FLOW SPOUT
DJ DM	DUMMY JOINT DOOR MAT	OSD OSR	ON SITE DETENTION TANK ON SITE RETENTION TANK
DP DPC	DOWN PIPE DAMP PROOF COURSE	OV	OVEN
	DRAWER DRYER	Р	P PANTRY
JΚΥ	DISHWASHER	PB PC	PLASTERBOARD POWDER COAT FINISH
	E ENTRY	PD PDO	PIVOT DOOR PLANTER DRAINAGE OUTLET
DW	EQUAL ANGLE	PEL PF	PELMET PAINT FINISH
DW E EA	ELECTRICAL DISTRIBUTION BOARD		PARALLEL FLANGE CHANNEL
DW E EA EDB EFF	ELECTRICAL DISTRIBUTION BOARD EPOXY FLOOR FINISH	PFC	
DW EA EDB EFF EJ ELEC	EPOXY FLOOR FINISH EXPANSION JOINT SYSTEM ELECTRICAL SERVICE	PLT PP	PLATFORM LIFT TRAFFIC ROAD MARKING PAINT
DW E EA EDB EFF EJ ELEC EM EN	EPOXY FLOOR FINISH EXPANSION JOINT SYSTEM ELECTRICAL SERVICE ENTRY MAT ENSUITE	PLT	
DW EAAEDB EFF EJ ELEC EM EN EP	EPOXY FLOOR FINISH EXPANSION JOINT SYSTEM ELECTRICAL SERVICE ENTRY MAT	PLT PP PRC	TRAFFIC ROAD MARKING PAINT PRE CAST CONCRETE
DW E EA EDB EFF EJ ELEC EM EN EP EPO	EPOXY FLOOR FINISH EXPANSION JOINT SYSTEM ELECTRICAL SERVICE ENTRY MAT ENSUITE EDGE PROTECTION	PLT PP PRC PV R	TRAFFIC ROAD MARKING PAINT PRE CAST CONCRETE PAVING
E EA EDB EFF EJ ELEC EM EN EP EPO (EX)	EPOXY FLOOR FINISH EXPANSION JOINT SYSTEM ELECTRICAL SERVICE ENTRY MAT ENSUITE EDGE PROTECTION EPOXY FLOOR FINISH WITH COVERED CORNER	PLT PP PRC PV R (R) RA	TRAFFIC ROAD MARKING PAINT PRE CAST CONCRETE PAVING R ROBE
DW E EA EDB EFF EJ ELEC EM EN EP EP O (EX) EXH EXJ	EPOXY FLOOR FINISH EXPANSION JOINT SYSTEM ELECTRICAL SERVICE ENTRY MAT ENSUITE EDGE PROTECTION EPOXY FLOOR FINISH WITH COVERED CORNER EXISTING EXHAUST	PLT PP PRC PV R (R) RA	TRAFFIC ROAD MARKING PAINT PRE CAST CONCRETE PAVING R ROBE RECESSED RETURN AIR
E EA EDB EFF EJ ELEC EM EN EP EPO (EX) EXH EXJ (EXP)	EPOXY FLOOR FINISH EXPANSION JOINT SYSTEM ELECTRICAL SERVICE ENTRY MAT ENSUITE EDGE PROTECTION EPOXY FLOOR FINISH WITH COVERED CORNER EXISTING EXHAUST EXPRESS JOINT EXPOSED	PLT PP PRC PV R (R) RA RASS RC	TRAFFIC ROAD MARKING PAINT PRE CAST CONCRETE PAVING R ROBE RECESSED RETURN AIR ROOF ACCESS SAFTEY SYSTEM REINFORCED CONCRETE ROLLER DOOR RECESSED EDGE PULL
DW E E A E D B E F F E J E L E C E M E N E P E P C E C E C E C E C E C E C E C E	EPOXY FLOOR FINISH EXPANSION JOINT SYSTEM ELECTRICAL SERVICE ENTRY MAT ENSUITE EDGE PROTECTION EPOXY FLOOR FINISH WITH COVERED CORNER EXISTING EXHAUST EXPRESS JOINT EXPOSED	PLT PP PRC PV R (R) RA RASS RC RD REP	TRAFFIC ROAD MARKING PAINT PRE CAST CONCRETE PAVING R ROBE RECESSED RETURN AIR ROOF ACCESS SAFTEY SYSTEM REINFORCED CONCRETE ROLLER DOOR
DW E EA EDB EFF EJ ELEC EM EN EP (EX) EXH EXJ (EXP) F FB FBV FC	EPOXY FLOOR FINISH EXPANSION JOINT SYSTEM ELECTRICAL SERVICE ENTRY MAT ENSUITE EDGE PROTECTION EPOXY FLOOR FINISH WITH COVERED CORNER EXISTING EXHAUST EXPRESS JOINT EXPOSED F FIRE SERVICES FLUSH BUTTON (CISTERN) FIRE BOOSTER VALVE FIBRE CEMENT	PLT PP PRC PV R (R) RASS RC RD REP RES RF RFF RH	TRAFFIC ROAD MARKING PAINT PRE CAST CONCRETE PAVING R ROBE RECESSED RETURN AIR ROOF ACCESS SAFTEY SYSTEM REINFORCED CONCRETE ROLLER DOOR RECESSED EDGE PULL RESIDENTIAL REFRIGERATOR RESILIENT FLOOR FINISH RANGE HOOD
DW E E A E B B E F F E J E L E C E M E P E P C E C E X J E F B C E C F C C F C L E F B C F C C F C L E F B C F C C F C L E F C C F C L E F B C F C C F C L E F C C C F C L E F C C C F C L E F C C C F C L E F C C C F C L E F C C C F C L E F C C C F C L E F C C C F C L E F C C C F C L E F C C C F C L E F C C C F C L E F C C C F C C C F C C C F C C C F C	EPOXY FLOOR FINISH EXPANSION JOINT SYSTEM ELECTRICAL SERVICE ENTRY MAT ENSUITE EDGE PROTECTION EPOXY FLOOR FINISH WITH COVERED CORNER EXISTING EXHAUST EXPRESS JOINT EXPOSED F FIRE SERVICES FLUSH BUTTON (CISTERN) FIRE BOOSTER VALVE FIBRE CEMENT FIRE CONTROL CENTRE FINISH CEILING LEVEL	PLT PP PRC PV R (R) RASS RC RD REP RES RF RFF RHS RHS	TRAFFIC ROAD MARKING PAINT PRE CAST CONCRETE PAVING R ROBE RECESSED RETURN AIR ROOF ACCESS SAFTEY SYSTEM REINFORCED CONCRETE ROLLER DOOR RECESSED EDGE PULL RESIDENTIAL REFRIGERATOR RESILIENT FLOOR FINISH RANGE HOOD RECTANGULAR HOLLOW SECTION RELATIVE LEVEL TO AHD
DW E EA EDB EFF EJ ELEC EM EN EPP EPP (EX) FF B V FC CL FF CC CR FC CU	EPOXY FLOOR FINISH EXPANSION JOINT SYSTEM ELECTRICAL SERVICE ENTRY MAT ENSUITE EDGE PROTECTION EPOXY FLOOR FINISH WITH COVERED CORNER EXISTING EXHAUST EXPRESS JOINT EXPOSED F FIRE SERVICES FLUSH BUTTON (CISTERN) FIRE BOOSTER VALVE FIBRE CEMENT FIRE CONTROL CENTRE FINISH CEILING LEVEL FIRE CONTROL CENTRE FAN COIL UNIT (AC)	PLT PP PRC PV R (R) RASS RC RD REP RES RF RHS RHS RL RTL RY	TRAFFIC ROAD MARKING PAINT PRE CAST CONCRETE PAVING R ROBE RECESSED RETURN AIR ROOF ACCESS SAFTEY SYSTEM REINFORCED CONCRETE ROLLER DOOR RECESSED EDGE PULL RESIDENTIAL REFRIGERATOR RESILIENT FLOOR FINISH RANGE HOOD RECTANGULAR HOLLOW SECTION RELATIVE LEVEL TO AHD RETAIL RECYCLING
DW E A EDB EFF EJ ELEC EM EN EP O (EXH EXJ) F F B V F C C C C F C C C C F C C C C F C C C C F C C C C F C C C C F C	EPOXY FLOOR FINISH EXPANSION JOINT SYSTEM ELECTRICAL SERVICE ENTRY MAT ENSUITE EDGE PROTECTION EPOXY FLOOR FINISH WITH COVERED CORNER EXISTING EXHAUST EXPRESS JOINT EXPOSED F FIRE SERVICES FLUSH BUTTON (CISTERN) FIRE BOOSTER VALVE FIBRE CEMENT FIRE CONTROL CENTRE FINISH CEILING LEVEL FIRE CONTROL CENTRE FAN COIL UNIT (AC) FIRE EGRESS PASSAGE FLOOR EDGE STRIP	PLT PP PRC PV R (R) RA RASS RC RD REP RES RF RH RHS RL RTL RY RWH RWO	TRAFFIC ROAD MARKING PAINT PRE CAST CONCRETE PAVING R ROBE RECESSED RETURN AIR ROOF ACCESS SAFTEY SYSTEM REINFORCED CONCRETE ROLLER DOOR RECESSED EDGE PULL RESIDENTIAL REFRIGERATOR RESILIENT FLOOR FINISH RANGE HOOD RECTANGULAR HOLLOW SECTION RELATIVE LEVEL TO AHD RETAIL RECYCLING RAIN WATER HEAD RAINWATER OUTLET
DW EABLEFJ ELEM EPPO (EXH EX) FFBC FFCC FFESX FFFFF FFFF FFFF FFF FFF FFF FFF FFF F	EPOXY FLOOR FINISH EXPANSION JOINT SYSTEM ELECTRICAL SERVICE ENTRY MAT ENSUITE EDGE PROTECTION EPOXY FLOOR FINISH WITH COVERED CORNER EXISTING EXHAUST EXPRESS JOINT EXPOSED F FIRE SERVICES FLUSH BUTTON (CISTERN) FIRE BOOSTER VALVE FIBRE CEMENT FIRE CONTROL CENTRE FINISH CEILING LEVEL FIRE CONTROL CENTRE FAN COIL UNIT (AC) FIRE EGRESS PASSAGE FLOOR EDGE STRIP FIRE EXTINGUISHER FINISH FLOOR LEVEL	PLT PP PRC PV R (R) RA RASS RC RD REP RES RF RH RHS RL RY RWH	TRAFFIC ROAD MARKING PAINT PRE CAST CONCRETE PAVING R ROBE RECESSED RETURN AIR ROOF ACCESS SAFTEY SYSTEM REINFORCED CONCRETE ROLLER DOOR RECESSED EDGE PULL RESIDENTIAL REFRIGERATOR RESILIENT FLOOR FINISH RANGE HOOD RECTANGULAR HOLLOW SECTION RELATIVE LEVEL TO AHD RETAIL RECYCLING RAIN WATER HEAD RAINWATER OUTLET
DW EADBF ELEC EN EPPO (EXXJP) F B B C C C C C C C C C C C C C C C C C	EPOXY FLOOR FINISH EXPANSION JOINT SYSTEM ELECTRICAL SERVICE ENTRY MAT ENSUITE EDGE PROTECTION EPOXY FLOOR FINISH WITH COVERED CORNER EXISTING EXHAUST EXPRESS JOINT EXPOSED F FIRE SERVICES FLUSH BUTTON (CISTERN) FIRE BOOSTER VALVE FIBRE CEMENT FIRE CONTROL CENTRE FINISH CEILING LEVEL FIRE CONTROL CENTRE FAN COIL UNIT (AC) FIRE EGRESS PASSAGE FLOOR EDGE STRIP FIRE EXTINGUISHER FINISH FLOOR LEVEL FIXED GLASS FINISHED GROUND LEVEL	PLT PP PRC PV R (R) RA RASS RC RD REP RES RF RH RHS RL RTL RY RWH RWO	TRAFFIC ROAD MARKING PAINT PRE CAST CONCRETE PAVING R ROBE RECESSED RETURN AIR ROOF ACCESS SAFTEY SYSTEM REINFORCED CONCRETE ROLLER DOOR RECESSED EDGE PULL RESIDENTIAL REFRIGERATOR RESILIENT FLOOR FINISH RANGE HOOD RECTANGULAR HOLLOW SECTION RELATIVE LEVEL TO AHD RETAIL RECYCLING RAIN WATER HEAD RAINWATER OUTLET
DW E A B E F J E E E E E E E E E E E E E E E E E	EPOXY FLOOR FINISH EXPANSION JOINT SYSTEM ELECTRICAL SERVICE ENTRY MAT ENSUITE EDGE PROTECTION EPOXY FLOOR FINISH WITH COVERED CORNER EXISTING EXHAUST EXPRESS JOINT EXPOSED F FIRE SERVICES FLUSH BUTTON (CISTERN) FIRE BOOSTER VALVE FIBRE CEMENT FIRE CONTROL CENTRE FINISH CEILING LEVEL FIRE CONTROL CENTRE FAN COIL UNIT (AC) FIRE EGRESS PASSAGE FLOOR EDGE STRIP FIRE EXTINGUISHER FINISH FLOOR LEVEL FIXED GLASS FINISHED GROUND LEVEL FIRE HYDRANT FIRE HYDRANT FIRE HYDRANT FIRE HYDRANT	PLT PP PRC PV R (R) RA RASS RC RD REP RES RF RH RHS RL RTL RY RWH RWO	TRAFFIC ROAD MARKING PAINT PRE CAST CONCRETE PAVING R ROBE RECESSED RETURN AIR ROOF ACCESS SAFTEY SYSTEM REINFORCED CONCRETE ROLLER DOOR RECESSED EDGE PULL RESIDENTIAL REFRIGERATOR RESILIENT FLOOR FINISH RANGE HOOD RECTANGULAR HOLLOW SECTION RELATIVE LEVEL TO AHD RETAIL RECYCLING RAIN WATER HEAD RAINWATER OUTLET
DW E A B E F J E E E E E E E E E E E E E E E E E	EPOXY FLOOR FINISH EXPANSION JOINT SYSTEM ELECTRICAL SERVICE ENTRY MAT ENSUITE EDGE PROTECTION EPOXY FLOOR FINISH WITH COVERED CORNER EXISTING EXHAUST EXPRESS JOINT EXPOSED F FIRE SERVICES FLUSH BUTTON (CISTERN) FIRE BOOSTER VALVE FIBRE CEMENT FIRE CONTROL CENTRE FINISH CEILING LEVEL FIRE CONTROL CENTRE FAN COIL UNIT (AC) FIRE EGRESS PASSAGE FLOOR EDGE STRIP FIRE EXTINGUISHER FINISH FLOOR LEVEL FIXED GLASS FINISHED GROUND LEVEL FIRE HYDRANT	PLT PP PRC PV R (R) RA RASS RC RD REP RES RF RH RHS RL RTL RY RWH RWO	TRAFFIC ROAD MARKING PAINT PRE CAST CONCRETE PAVING R ROBE RECESSED RETURN AIR ROOF ACCESS SAFTEY SYSTEM REINFORCED CONCRETE ROLLER DOOR RECESSED EDGE PULL RESIDENTIAL REFRIGERATOR RESILIENT FLOOR FINISH RANGE HOOD RECTANGULAR HOLLOW SECTION RELATIVE LEVEL TO AHD RETAIL RECYCLING RAIN WATER HEAD RAINWATER OUTLET
DW EADBF C (EXH.) PO CLRUPSXLGL BFFFFFFFFFFFFFFFFFFFFFFFFFFFFFFFFFFF	EPOXY FLOOR FINISH EXPANSION JOINT SYSTEM ELECTRICAL SERVICE ENTRY MAT ENSUITE EDGE PROTECTION EPOXY FLOOR FINISH WITH COVERED CORNER EXISTING EXHAUST EXPRESS JOINT EXPOSED F FIRE SERVICES FLUSH BUTTON (CISTERN) FIRE BOOSTER VALVE FIBRE CEMENT FIRE CONTROL CENTRE FINISH CEILING LEVEL FIRE CONTROL CENTRE FAN COIL UNIT (AC) FIRE EGRESS PASSAGE FLOOR EDGE STRIP FIRE EXTINGUISHER FINISH FLOOR LEVEL FIXED GLASS FINISHED GROUND LEVEL FIRE HYDRANT FIRE HYDRANT FIRE HYDRANT FIRE HOSE REEL FIRE ALARM CONTROL PANEL FLASHING	PLT PP PRC PV R (R) RA RASS RC RD REP RES RF RH RHS RL RTL RY RWH RWO	TRAFFIC ROAD MARKING PAINT PRE CAST CONCRETE PAVING R ROBE RECESSED RETURN AIR ROOF ACCESS SAFTEY SYSTEM REINFORCED CONCRETE ROLLER DOOR RECESSED EDGE PULL RESIDENTIAL REFRIGERATOR RESILIENT FLOOR FINISH RANGE HOOD RECTANGULAR HOLLOW SECTION RELATIVE LEVEL TO AHD RETAIL RECYCLING RAIN WATER HEAD RAINWATER OUTLET
DW EADBF C (EXXJP) B A B F C (EXXJP) B C C L R UP S X L B F F F F F F F F F F F F F F F F F F	EPOXY FLOOR FINISH EXPANSION JOINT SYSTEM ELECTRICAL SERVICE ENTRY MAT ENSUITE EDGE PROTECTION EPOXY FLOOR FINISH WITH COVERED CORNER EXISTING EXHAUST EXPRESS JOINT EXPOSED F FIRE SERVICES FLUSH BUTTON (CISTERN) FIRE BOOSTER VALVE FIBRE CEMENT FIRE CONTROL CENTRE FINISH CEILING LEVEL FIRE CONTROL CENTRE FAN COIL UNIT (AC) FIRE EGRESS PASSAGE FLOOR EDGE STRIP FIRE EXTINGUISHER FINISH FLOOR LEVEL FIXED GLASS FINISHED GROUND LEVEL FIRE HYDRANT FIRE HYDRANT FIRE HYDRANT BOOSTER FIRE HOSE REEL FIRE ALARM CONTROL PANEL FLASHING FIRE MIMIC PANEL FURNITURE	PLT PP PRC PV R (R) RA RASS RC RD REP RES RF RH RHS RL RTL RY RWH RWO	TRAFFIC ROAD MARKING PAINT PRE CAST CONCRETE PAVING R ROBE RECESSED RETURN AIR ROOF ACCESS SAFTEY SYSTEM REINFORCED CONCRETE ROLLER DOOR RECESSED EDGE PULL RESIDENTIAL REFRIGERATOR RESILIENT FLOOR FINISH RANGE HOOD RECTANGULAR HOLLOW SECTION RELATIVE LEVEL TO AHD RETAIL RECYCLING RAIN WATER HEAD RAINWATER OUTLET
OW LABOR CENTRAL CONTROL OF THE STREET OF TH	EPOXY FLOOR FINISH EXPANSION JOINT SYSTEM ELECTRICAL SERVICE ENTRY MAT ENSUITE EDGE PROTECTION EPOXY FLOOR FINISH WITH COVERED CORNER EXISTING EXHAUST EXPRESS JOINT EXPOSED F FIRE SERVICES FLUSH BUTTON (CISTERN) FIRE BOOSTER VALVE FIBRE CEMENT FIRE CONTROL CENTRE FINISH CEILING LEVEL FIRE CONTROL CENTRE FAN COIL UNIT (AC) FIRE EGRESS PASSAGE FLOOR EDGE STRIP FIRE EXTINGUISHER FINISH FLOOR LEVEL FIXED GLASS FINISHED GROUND LEVEL FIRE HYDRANT FIRE HYDRANT FIRE HYDRANT FIRE HOSE REEL FIRE ALARM CONTROL PANEL FLASHING FIRE MIMIC PANEL FUNCE FINCE FIRE RATED	PLT PP PRC PV R (R) RA RASS RC RD REP RES RF RH RHS RL RTL RY RWH RWO	TRAFFIC ROAD MARKING PAINT PRE CAST CONCRETE PAVING R ROBE RECESSED RETURN AIR ROOF ACCESS SAFTEY SYSTEM REINFORCED CONCRETE ROLLER DOOR RECESSED EDGE PULL RESIDENTIAL REFRIGERATOR RESILIENT FLOOR FINISH RANGE HOOD RECTANGULAR HOLLOW SECTION RELATIVE LEVEL TO AHD RETAIL RECYCLING RAIN WATER HEAD RAINWATER OUTLET
DW EADBF C (EXXJP) B A B F C (EXXJP) B C C L R UP S X L B F F F F F F F F F F F F F F F F F F	EPOXY FLOOR FINISH EXPANSION JOINT SYSTEM ELECTRICAL SERVICE ENTRY MAT ENSUITE EDGE PROTECTION EPOXY FLOOR FINISH WITH COVERED CORNER EXISTING EXHAUST EXPRESS JOINT EXPOSED F FIRE SERVICES FLUSH BUTTON (CISTERN) FIRE BOOSTER VALVE FIBRE CEMENT FIRE CONTROL CENTRE FINISH CEILING LEVEL FIRE CONTROL CENTRE FAN COIL UNIT (AC) FIRE EGRESS PASSAGE FLOOR EDGE STRIP FIRE EXTINGUISHER FINISH FLOOR LEVEL FIXED GLASS FINISHED GROUND LEVEL FIRE HYDRANT FIRE HYDRANT FIRE HYDRANT BOOSTER FIRE HOSE REEL FIRE ALARM CONTROL PANEL FLASHING FIRE MIMIC PANEL FURNITURE FENCE	PLT PP PRC PV R (R) RA RASS RC RD REP RES RF RH RHS RL RTL RY RWH RWO	TRAFFIC ROAD MARKING PAINT PRE CAST CONCRETE PAVING R ROBE RECESSED RETURN AIR ROOF ACCESS SAFTEY SYSTEM REINFORCED CONCRETE ROLLER DOOR RECESSED EDGE PULL RESIDENTIAL REFRIGERATOR RESILIENT FLOOR FINISH RANGE HOOD RECTANGULAR HOLLOW SECTION RELATIVE LEVEL TO AHD RETAIL RECYCLING RAIN WATER HEAD RAINWATER OUTLET

S SA SB SBT	S STORAGE SUPPLY AIR SPLASH BACK SEWER BOUNDRY TRAP
SCROL HOPES SINGUITY OF STATE	SQUARE HOLLOW SECTION SIMILAR SILICON JOINT SARKING SKYLIGHT SKIRTING SEALANT SAFETY HAZARD SINK STRUCTURAL OPENING SET OUT POINT STAIR PRESSURISATION STAIR PRESSURISATION RELIEF SPOUT SQUARE EDGE SEMI RECESSED STAINLESS STEEL SUB-SURFACE DRAINAGE SYSTEM STRUCTURAL SLAB LEVEL SHOWER SCREEN STAIR STEEL STAIR NOSING STUDY STORM WATER STORMWATER DRAIN STORMWATER PIT
(T) T TCE TD TDSP TE TFF TFW TGIS TGSI TH TNDH TOS TOW TPS TR TRA TRA TRA TYP.	T THERMAL TIMBER TERRACE TIMBER DECK TOWEL DISPENSER UNIT TOOLED EDGE TIMBER FLOOR TIMBER FLOOR FINISH TRADE FLOOR WASTE TACTILE INDICATORS TACTILE GROUND SURFACE INDICATOR THRESHOLD TUNDISH TOP OF HOB TOP OF SCREEN TOP OF WALL TAPSET TOWEL RAIL TENANT RETURN AIR TOILET ROLL HOLDER TENANT SUPPLY AIR TIMBER VENEER TYPICAL
U/G U/S UA UCT UG UNO UR US UT	U UNDERGROUND UNDERSIDE UNEQUAL ANGLE UNDER CUT UPPER GROUND UNLESS NOTED OTHERWISE URINAL UTILITY SPACE UNIT TYPE
V VIS VN VP	V VOID VISITOR VINYL VENT PIPE
WC WIR WM WP WPM WST WTM	W WC WALK IN ROBE WASHING MACHINE WEATHER PROOF WATERPROOF MEMBRANE SYSTEM WHEEL STOP WATERMETER



BALCONY

SHARED ZONE

AIR CONDITIONER CONDENSER UNIT

MASTERPLAN OUTLINE - SHOWN DOTTED

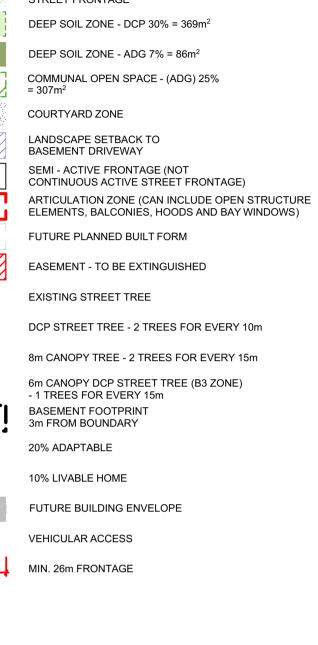
BOLLARD

A/C

- - - - SITE SETBACKS



PLANNING CONTROLS



GENERAL NOTES © FUSE ARCHITECTURE. •NO REPRODUCTION WITHOUT PERMISSION UNLESS NOTED OTHERWISE. • THIS DRAWING IS NOT FOR CONSTRUCTION.
• ALL DIMENSIONS AND LEVELS ARE TO BE CHECKED ON SITE PRIOR TO THE COMMENCEMENT OF WORK.
•INFORM FUSE ARCHITECTURE OF ANY •DISCREPANCIES FOR CLARIFICATION BEFORE PROCEEDING WITH WORK. •DRAWINGS ARE NOT TO BE SCALED. •USE ONLY FIGURED DIMENSIONS. REFER TO CONSULTANT DOCUMENTATION FOR FURTHER INFORMATION. 1944 HAMILTON

print date and time: Monday, 7 December 2020

NOTE:

NO STRUCTURAL OR SERVICE ENGINEERING INPUT OR COORDINATION HAS BEEN PROVIDED IN THE PREPARATION OF THE DRAWINGS. DRAWINGS CANNOT BE RELIED UPON FOR THE BASIS OF MARKETING SALES OR CONSTRUCTION QUOTATION.

@ 2:33 PM

LEGEND

PLANS AND DOCUMENTS referred to in the PDA **DEVELOPMENT APPROVAL**



Approval no: DEV2020/1165

9th December 2021 Date:

PRELIMINARY

REVISION ID	AMENDMENT	DATE
02	FOR INFORMATION	7/02/2020
05	PRELIMINARY	16/10/2020
06	PRELIMINARY	30/10/2020
A	ISSUE FOR DA	7/12/2020

FUSE ARCHITECTURE | URBAN DESIGN | INTERIOR DESIGN STUDIO 64 61 MARLBOROUGH STREET SURRY HILLS NSW 2010 MAIL@FUSEARCHITECTURE.COM.AU ABN 81 612 046 643 NOMINATED ARCHITECT RACHID ANDARY 8627



Level 1, 8 Knox Lane Double Bay NSW 2028

PROJECT	
HERCULES ST	REET
SITE ADDRESS	
19 HERCULES	ST HAMILTON, BRISBANE QLD 4000
JOB NO	
1944	
CHECKED	DRAWN

7/12/2020

PROJECT STATUS DEVELOPMENT APPLICATION

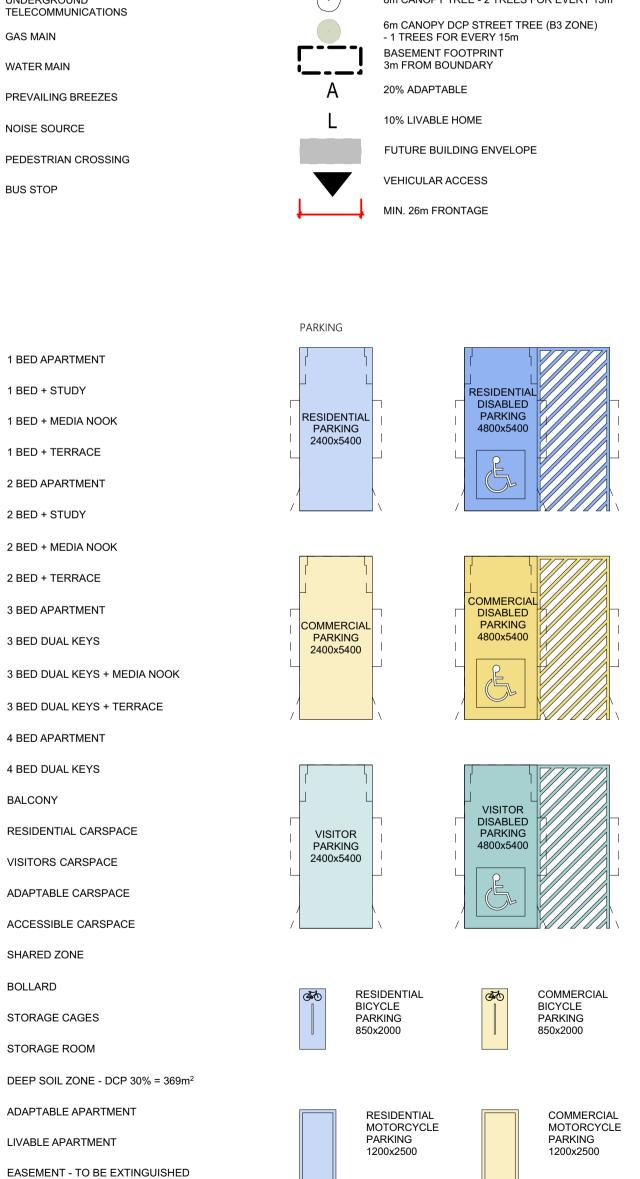
DRAWING TITLE LEGEND AND BASIX

SHEET NO.

DA 001

REVISION.

A3@50%



VISITOR

BICYCLE

PARKING

850x2000



GENERAL NOTES

© FUSE ARCHITECTURE.

•NO REPRODUCTION WITHOUT PERMISSION
UNLESS NOTED OTHERWISE.

•THIS DRAWING IS NOT FOR CONSTRUCTION.

•ALL DIMENSIONS AND LEVELS ARE TO BE CHECKED ON SITE
PRIOR TO THE COMMENCEMENT OF WORK.

•INFORM FUSE ARCHITECTURE OF ANY •DISCREPANCIES FOR
CLARIFICATION BEFORE PROCEEDING WITH WORK.

•DRAWINGS ARE NOT TO BE SCALED.

•USE ONLY FIGURED DIMENSIONS.

•REFER TO CONSULTANT DOCUMENTATION FOR FURTHER
INFORMATION.

file: 1944_HAMILTON

NO STRUCTURAL OR SERVICE ENGINEERING INPUT OR COORDINATION HAS BEEN PROVIDED IN THE PREPARATION OF THE DRAWINGS. DRAWINGS CANNOT BE RELIED UPON FOR THE BASIS OF MARKETING SALES OR CONSTRUCTION QUOTATION.

LEGEND

PLANS AND DOCUMENTS referred to in the PDA DEVELOPMENT APPROVAL

Approval no: DEV2020/1165

9th December 2021

PRELIMINARY

REVISION ID02

AMENDMENT
FOR INFORMATION PRELIMINARY

ISSUE FOR DA

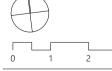
DATE 7/02/2020

FUSE ARCHITECTURE | URBAN DESIGN | INTERIOR DESIGN STUDIO 64 61 MARLBOROUGH STREET SURRY HILLS NSW 2010

MAIL@FUSEARCHITECTURE.COM.AU



Level 1, 8 Knox Lane Double Bay NSW 2028



HERCULES STREET SITE ADDRESS

19 HERCULES ST HAMILTON, BRISBANE QLD 4000

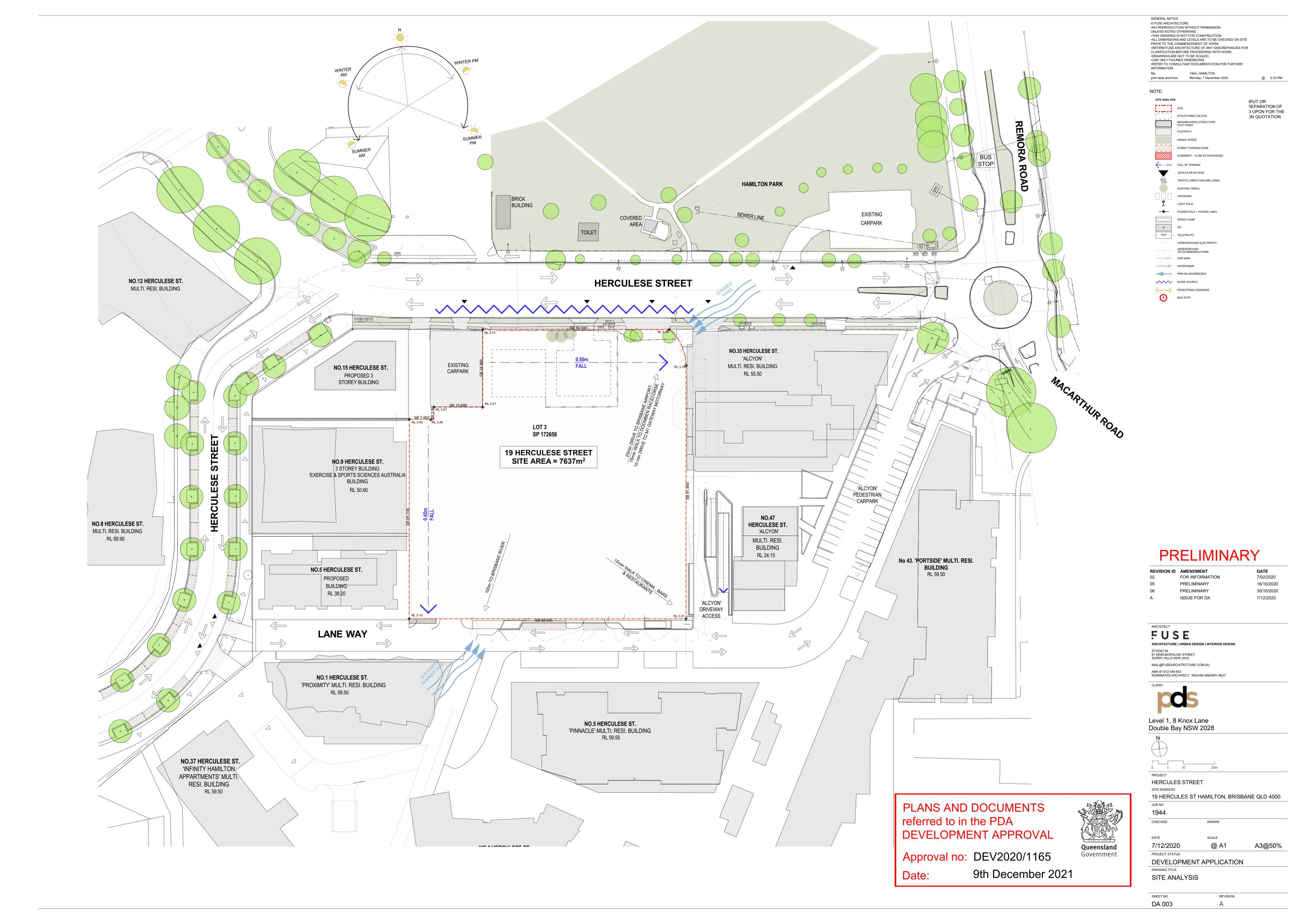
1944

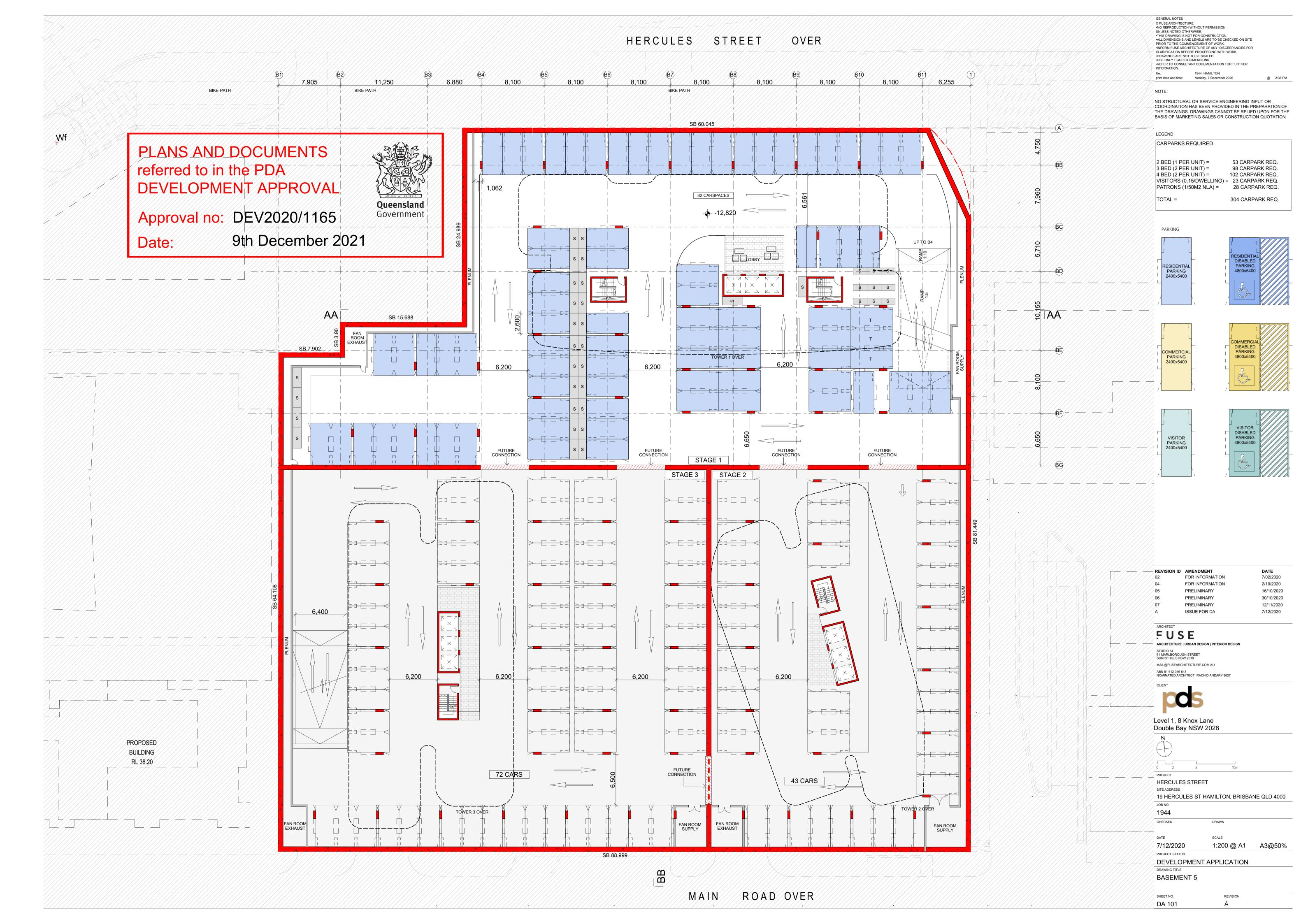
1:500 @ A1 A3@50%

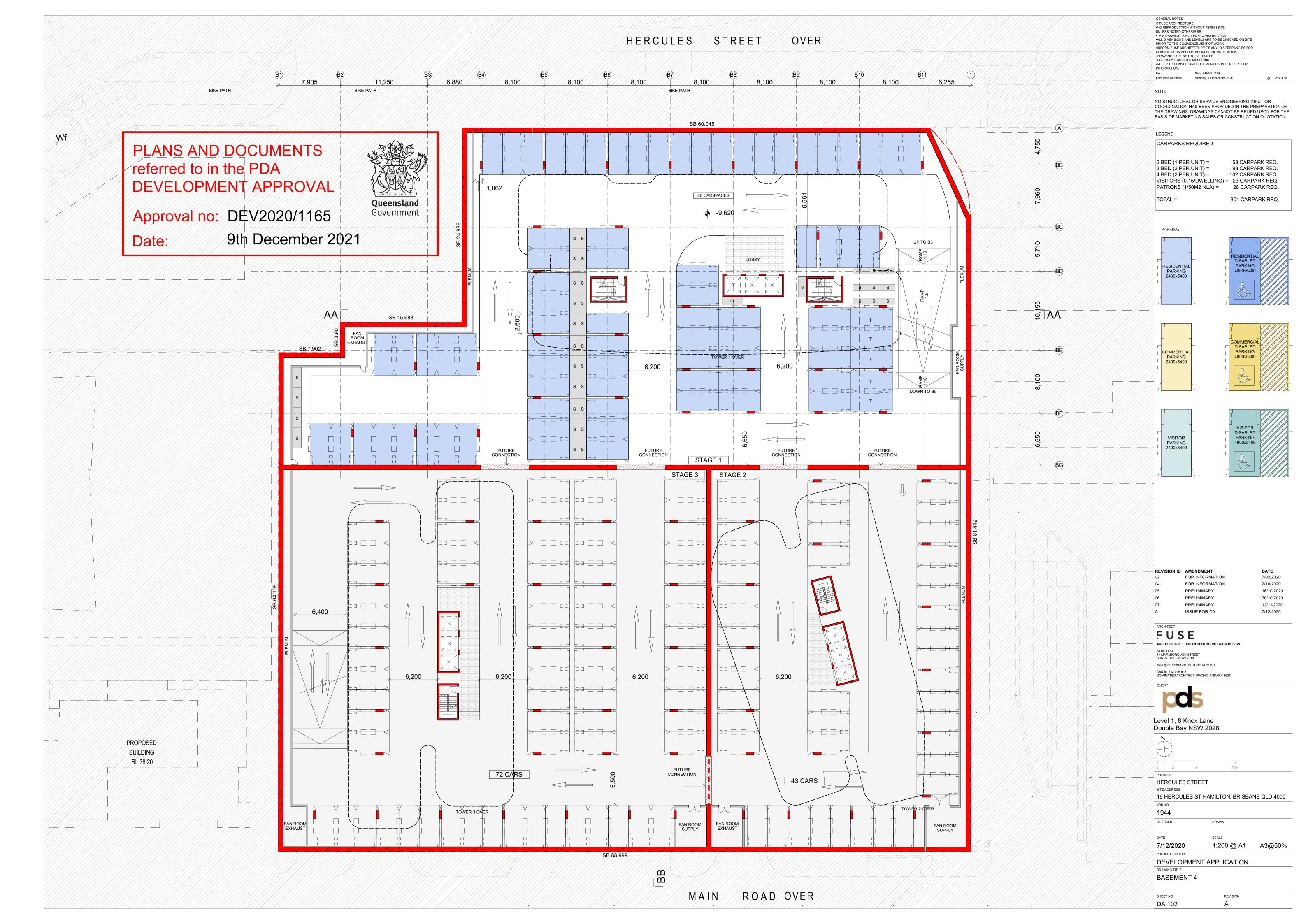
7/12/2020 PROJECT STATUS DEVELOPMENT APPLICATION

LOCATION PLAN

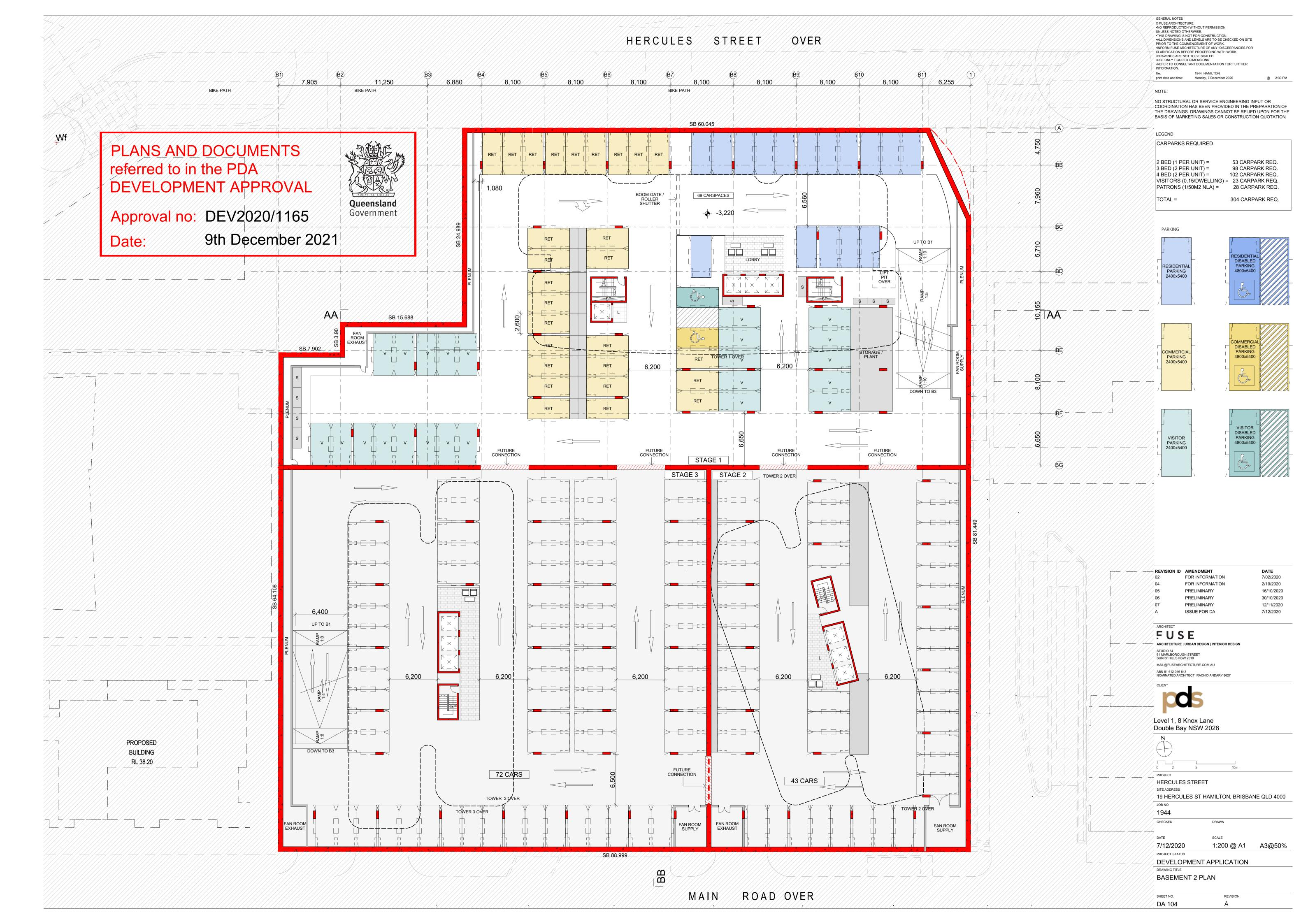
SHEET NO. REVISION. DA 002

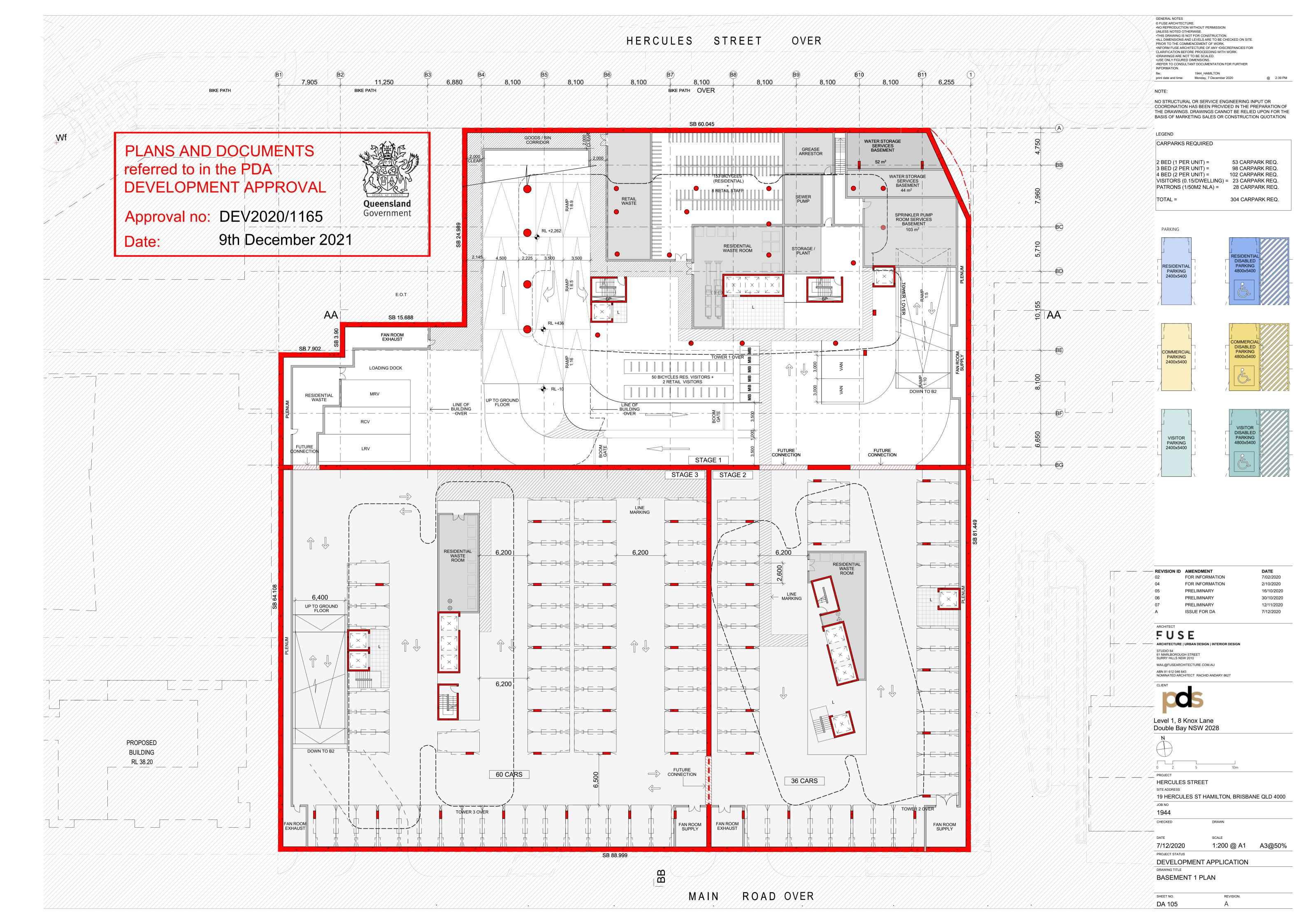


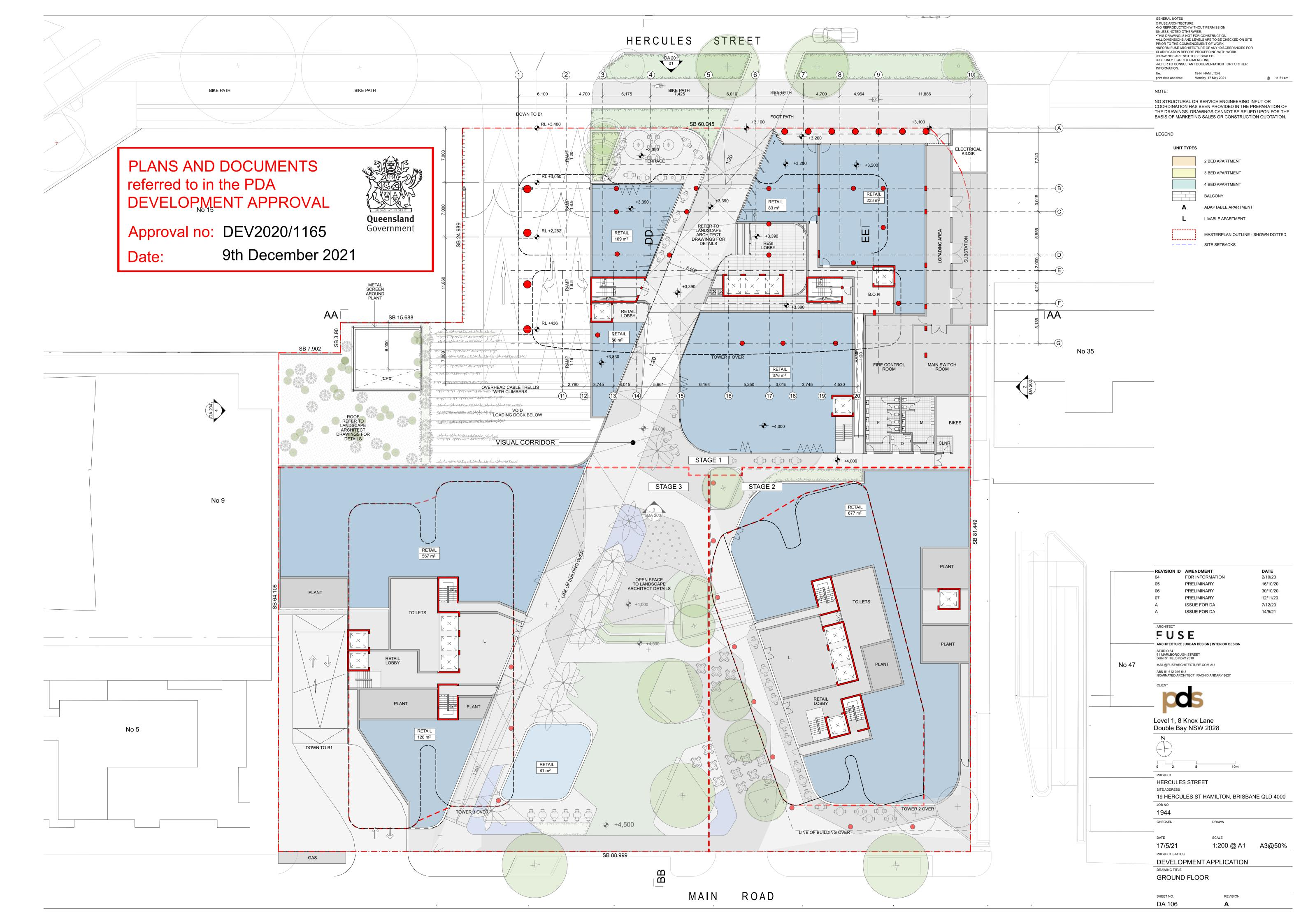


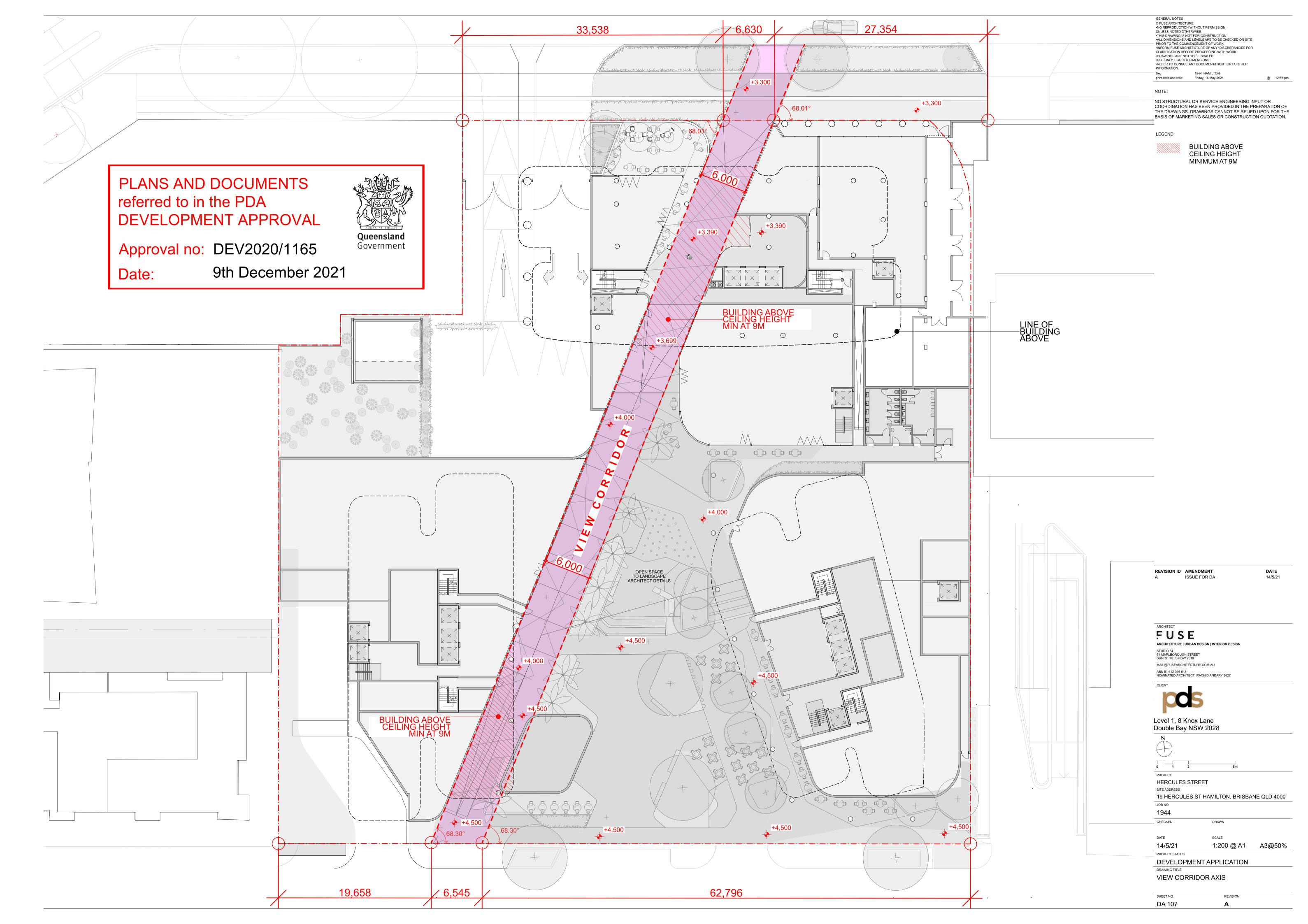


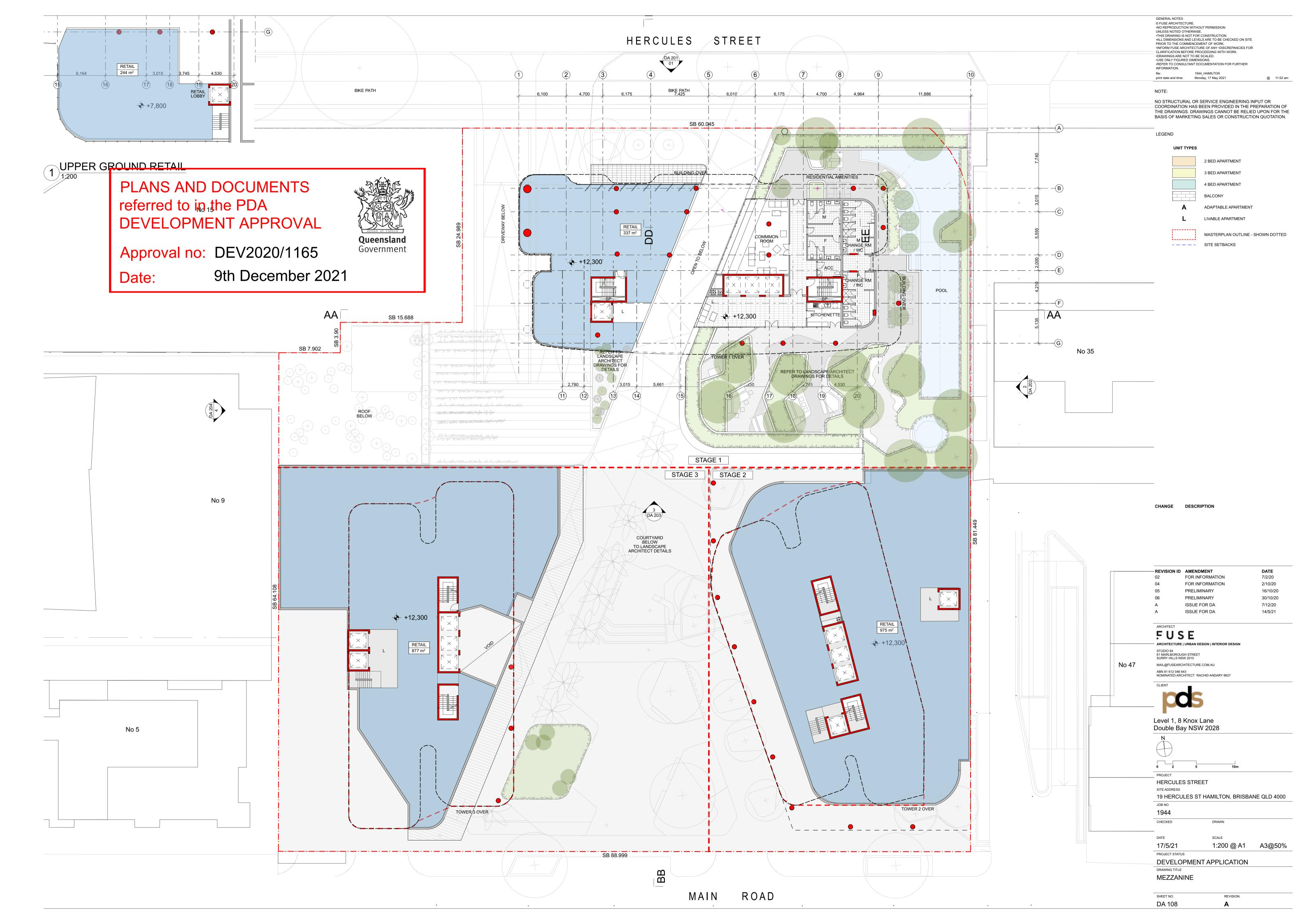


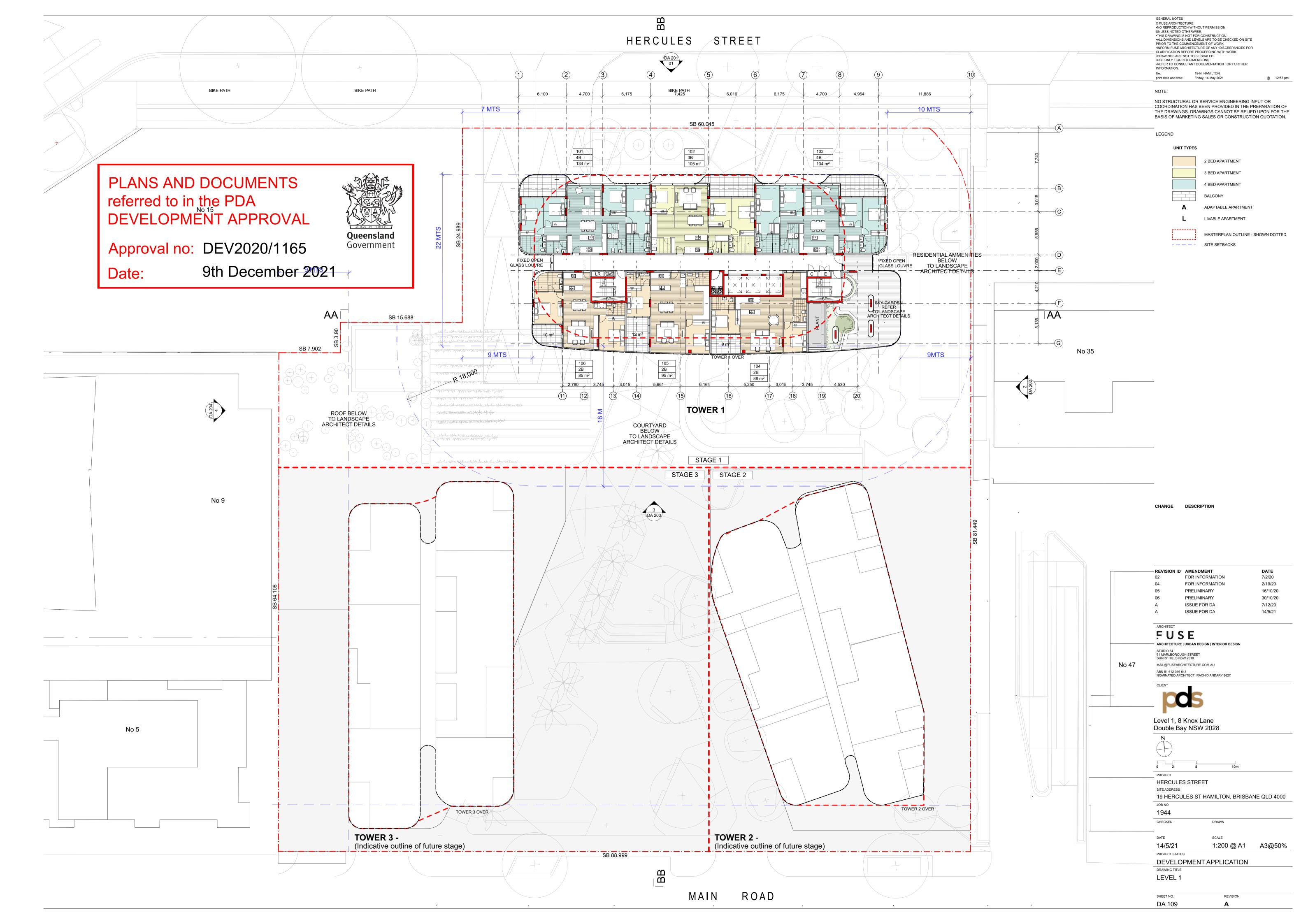


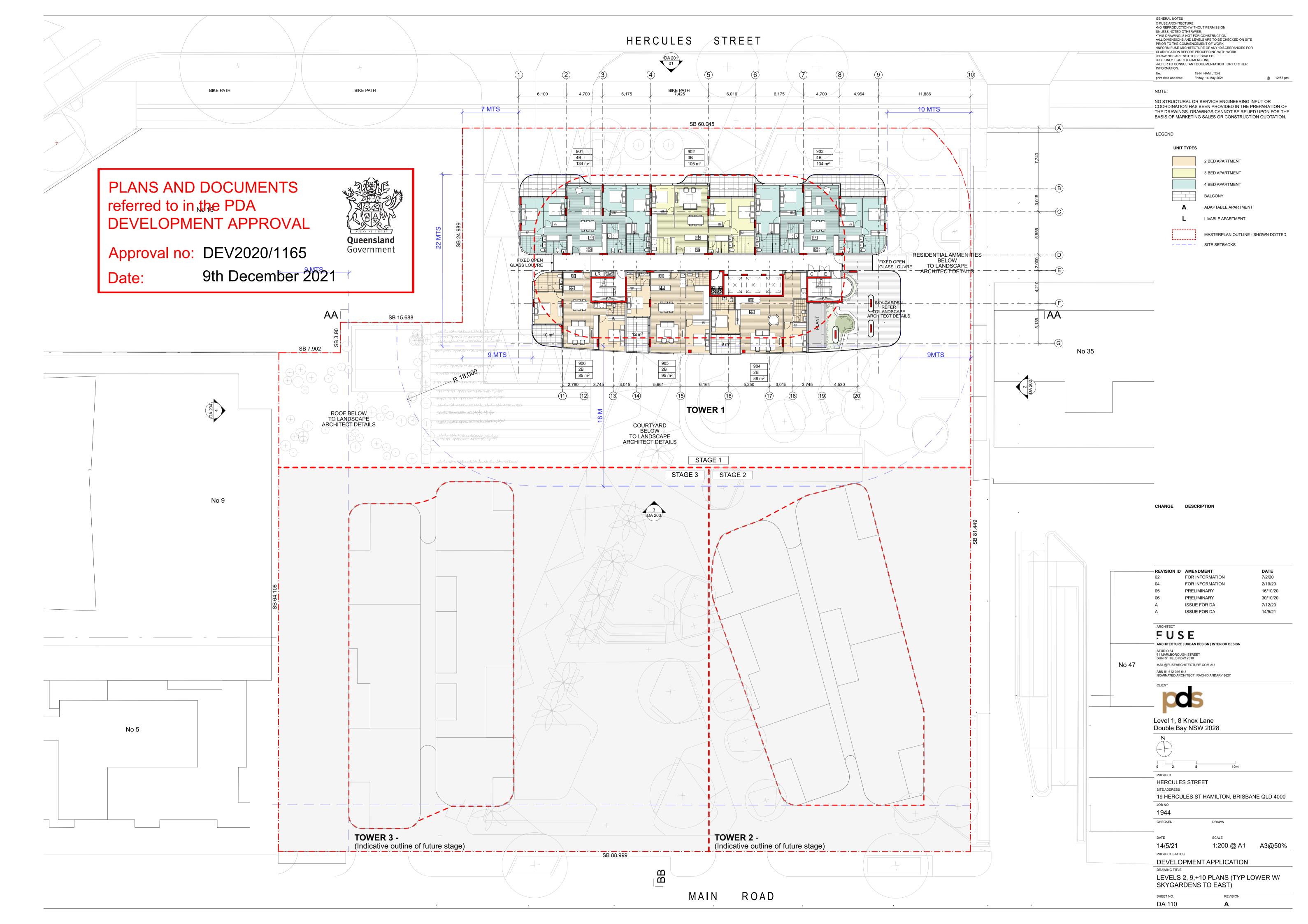


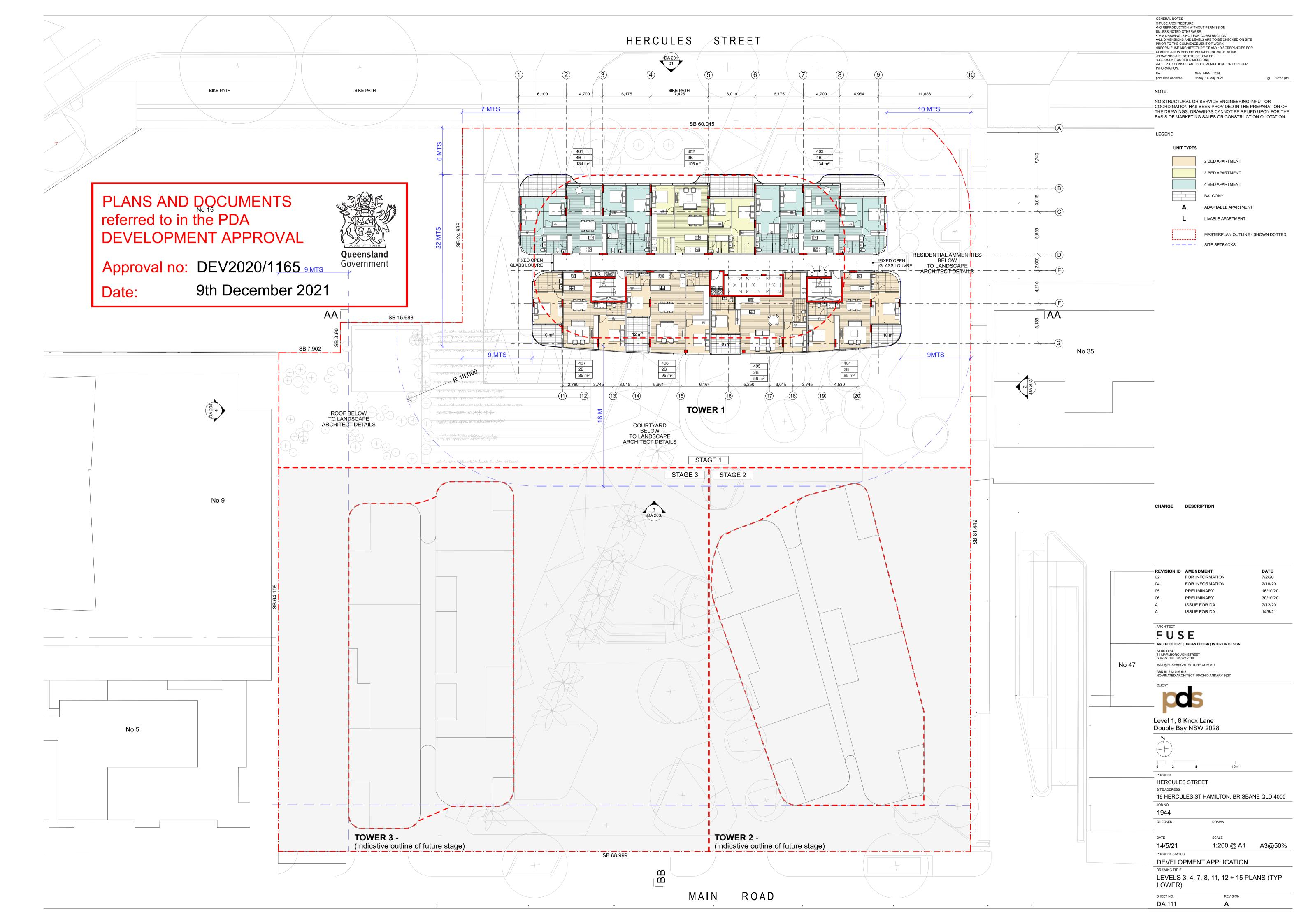


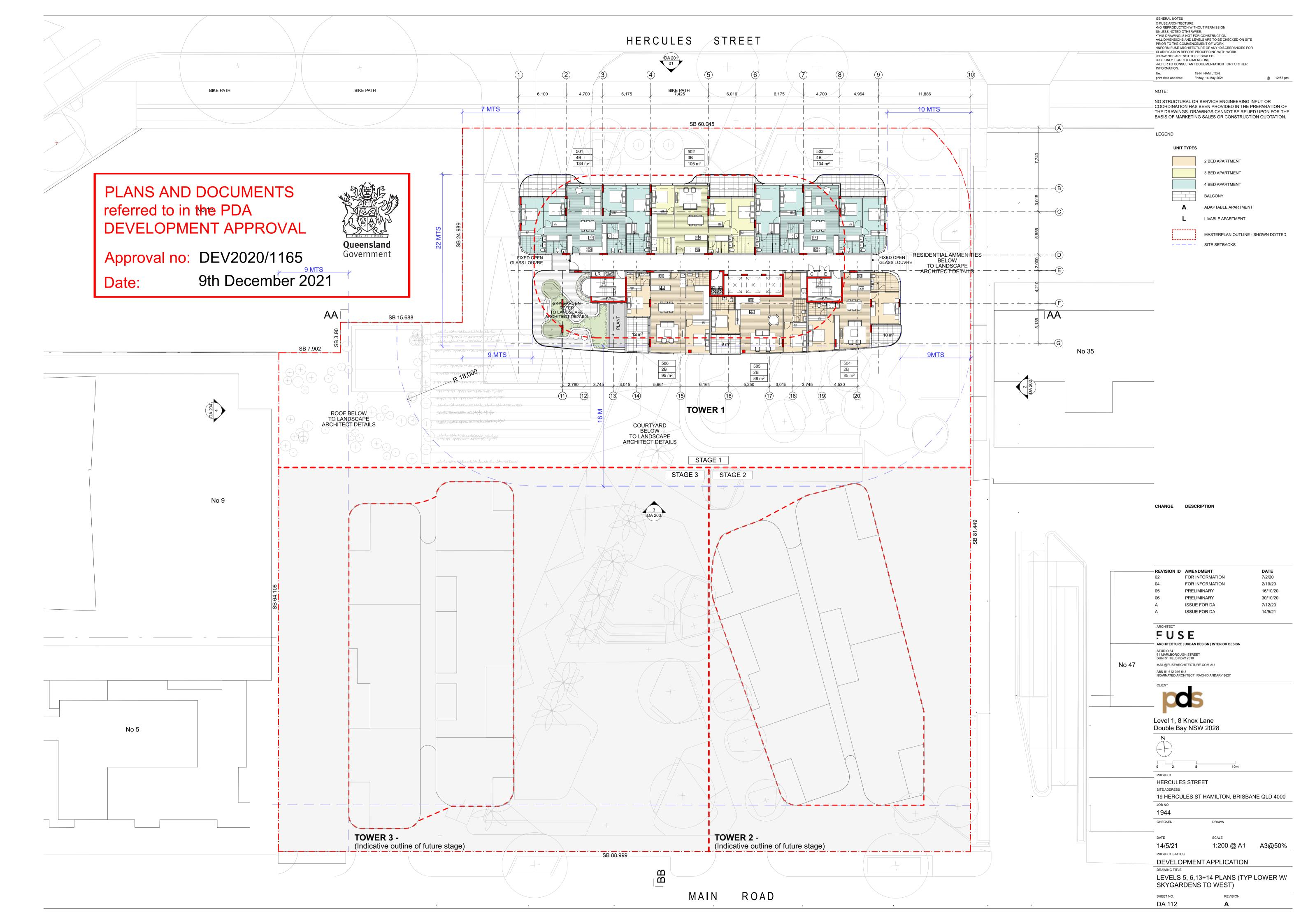


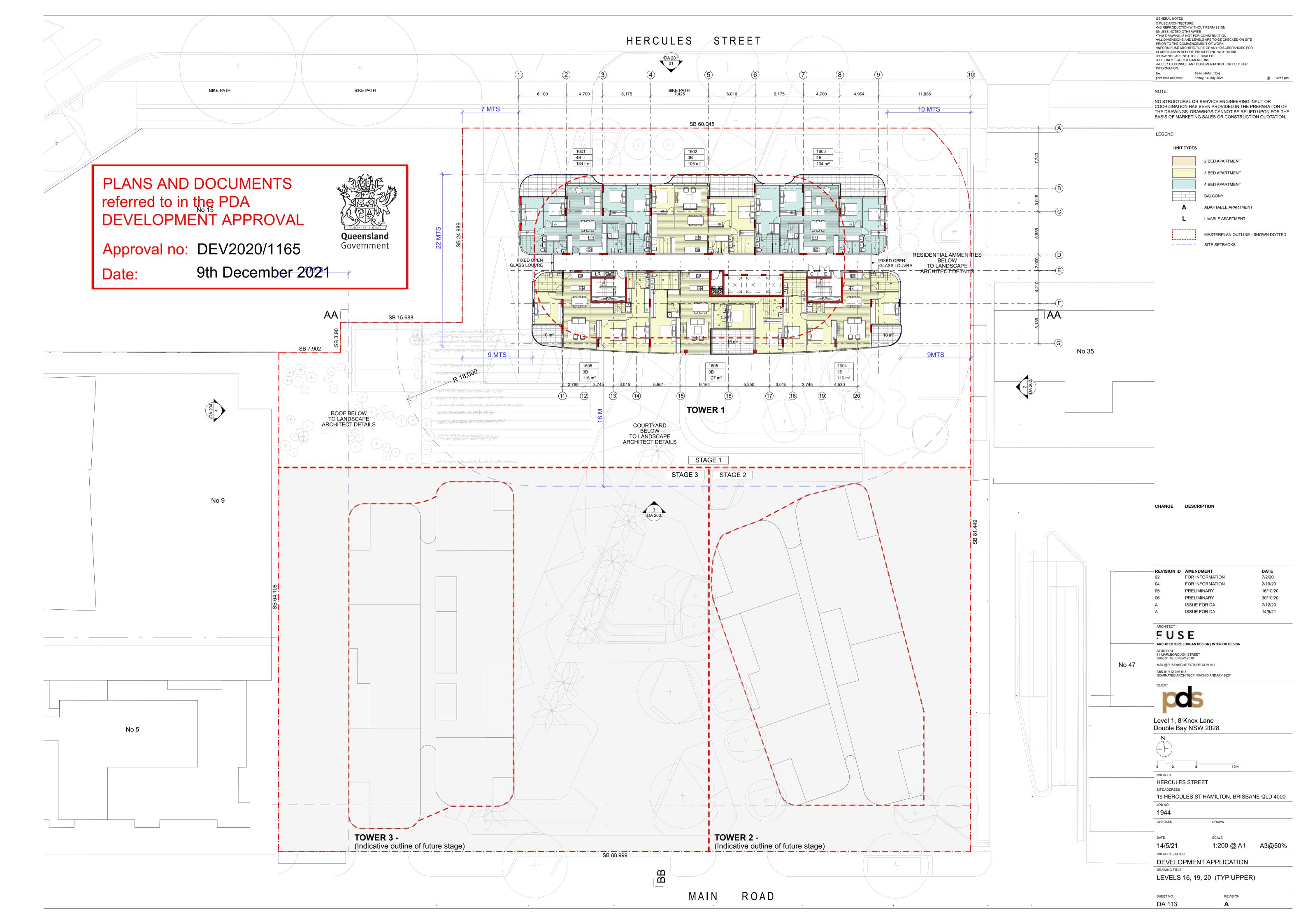


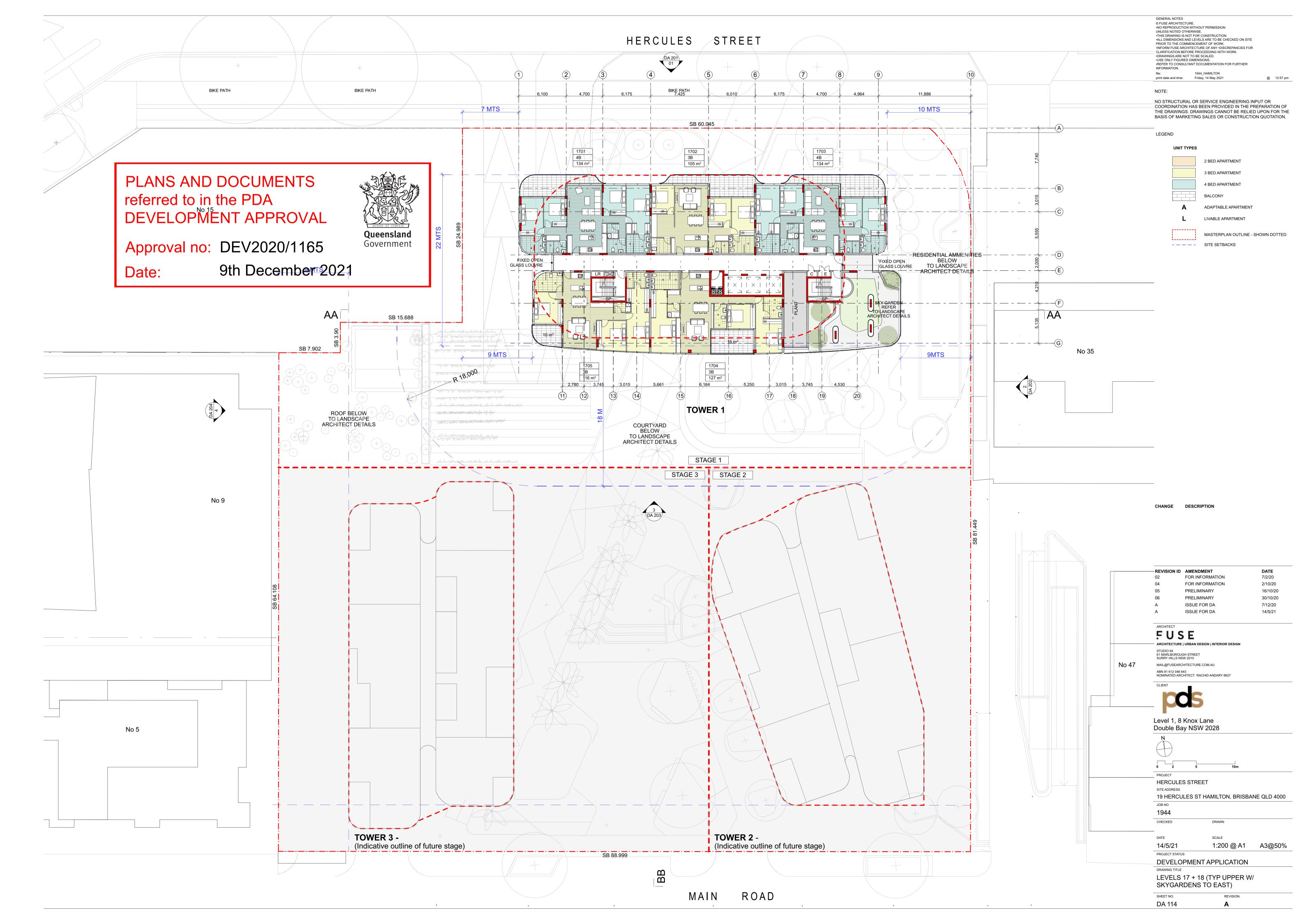


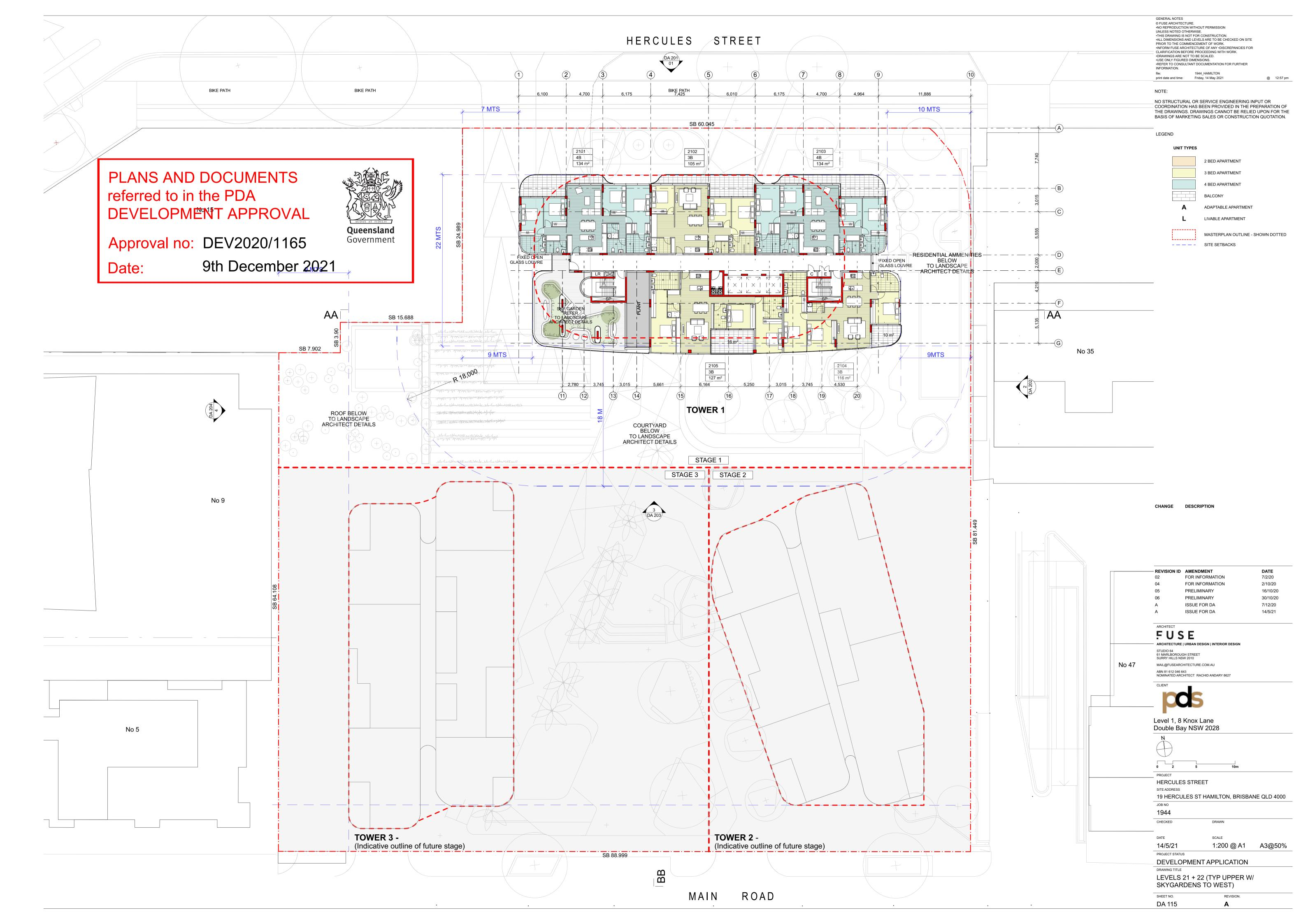


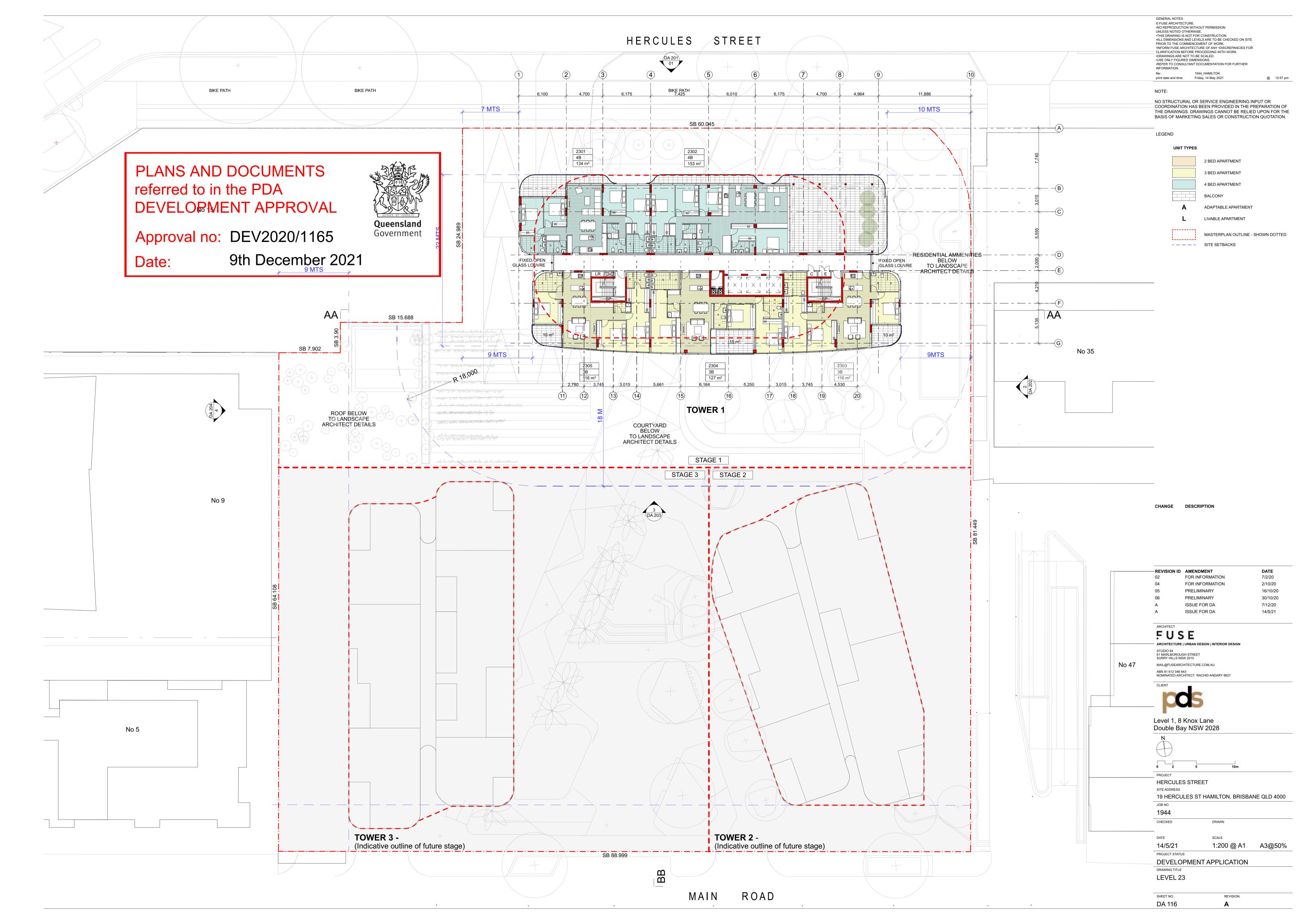


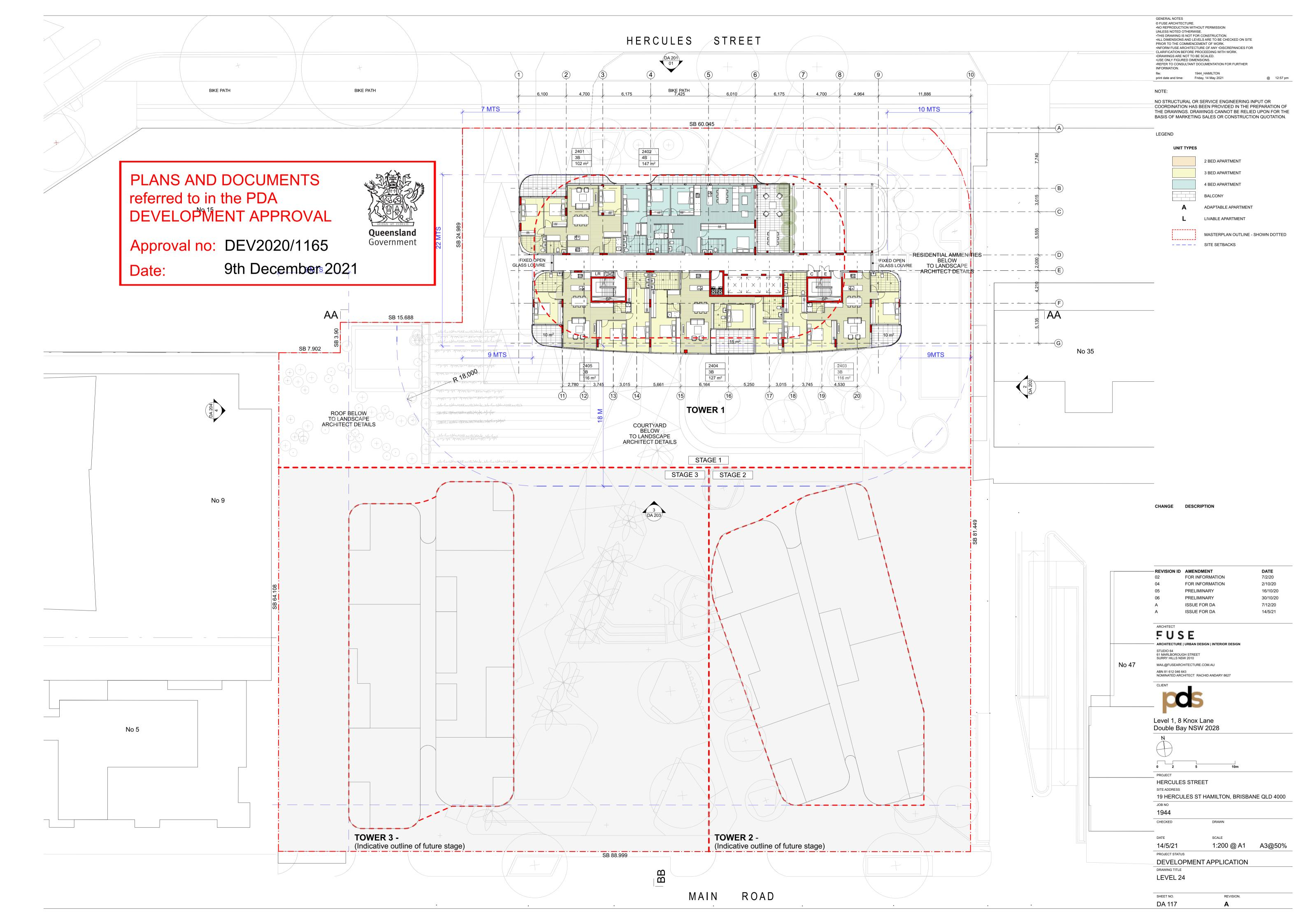


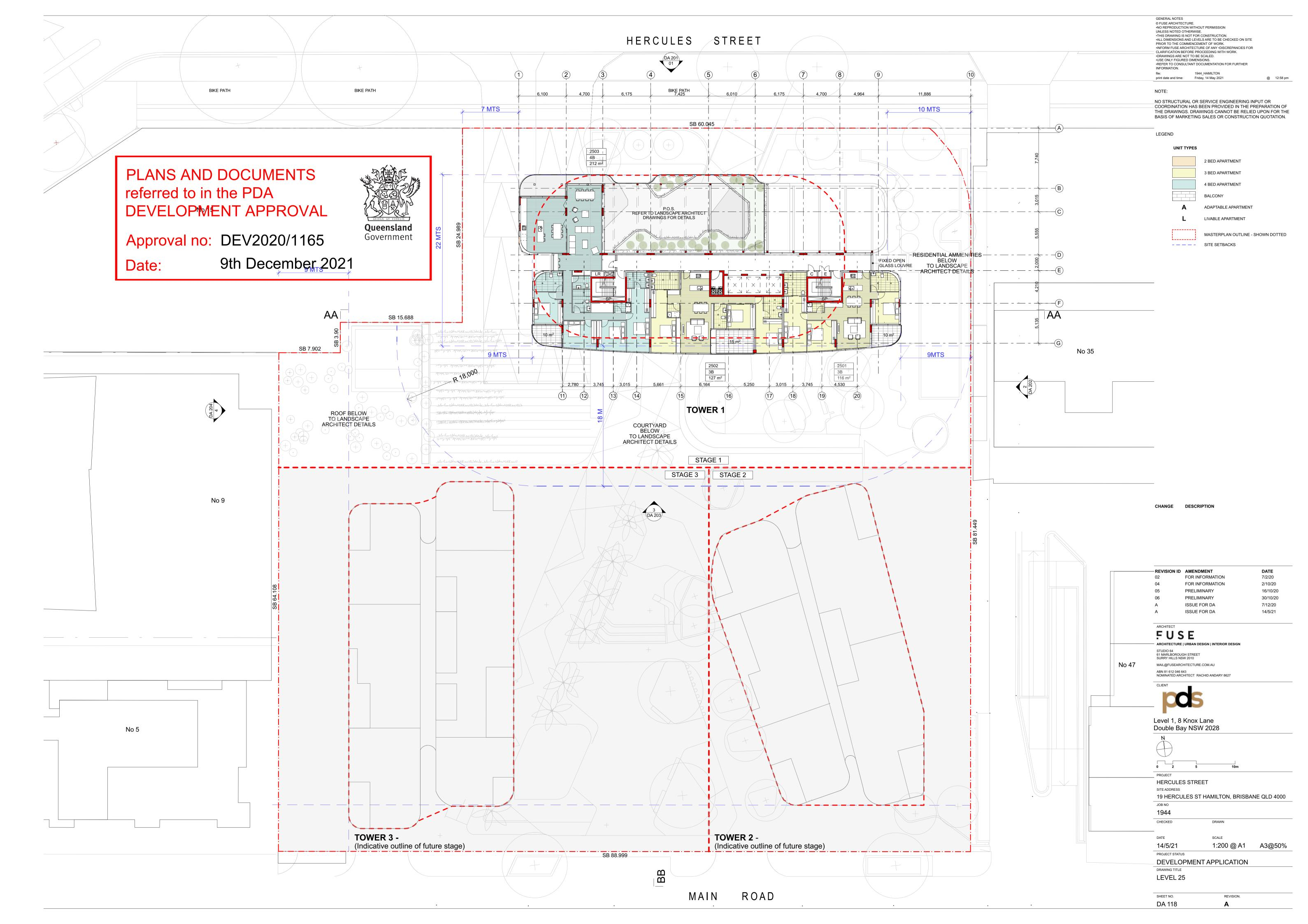


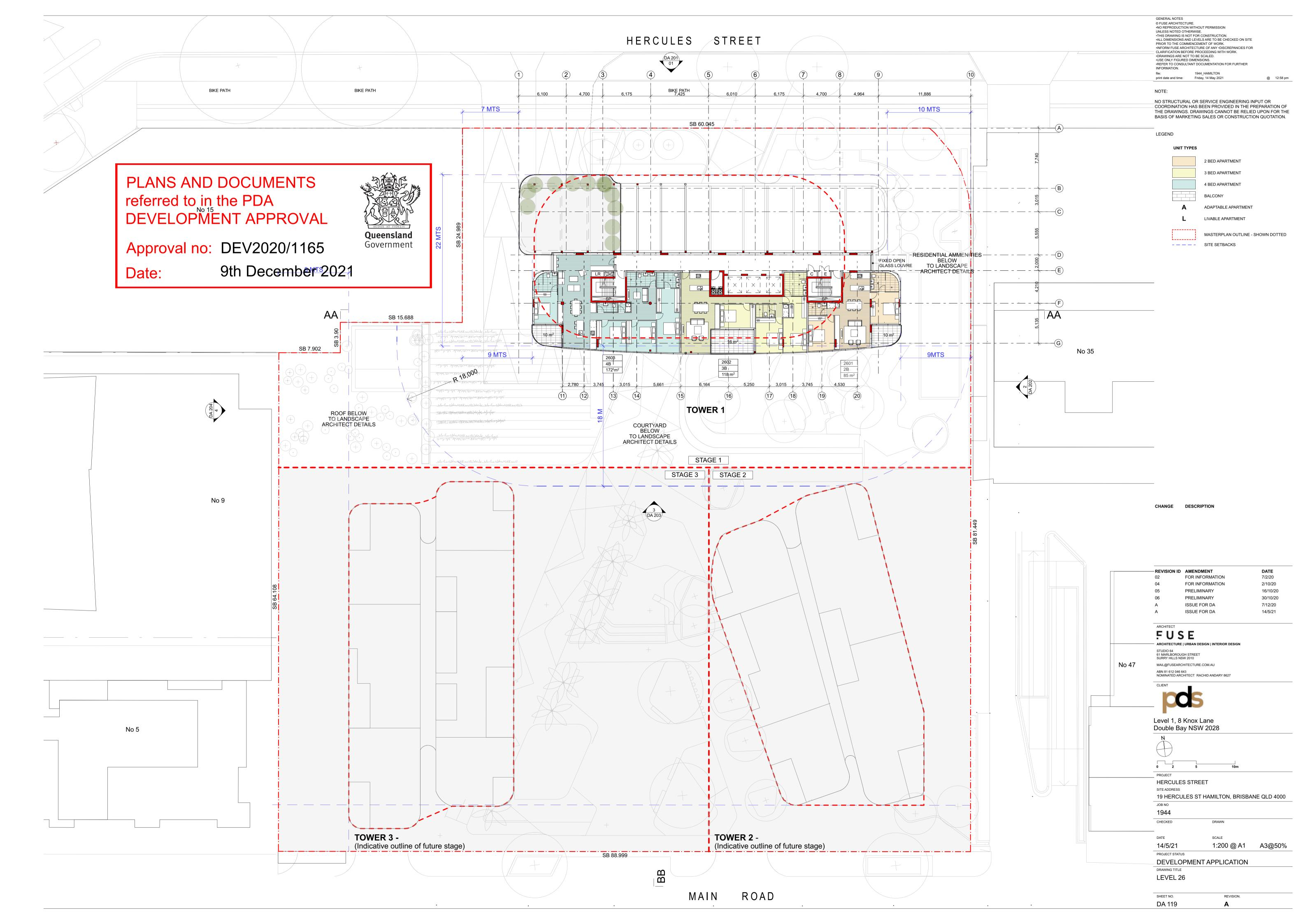


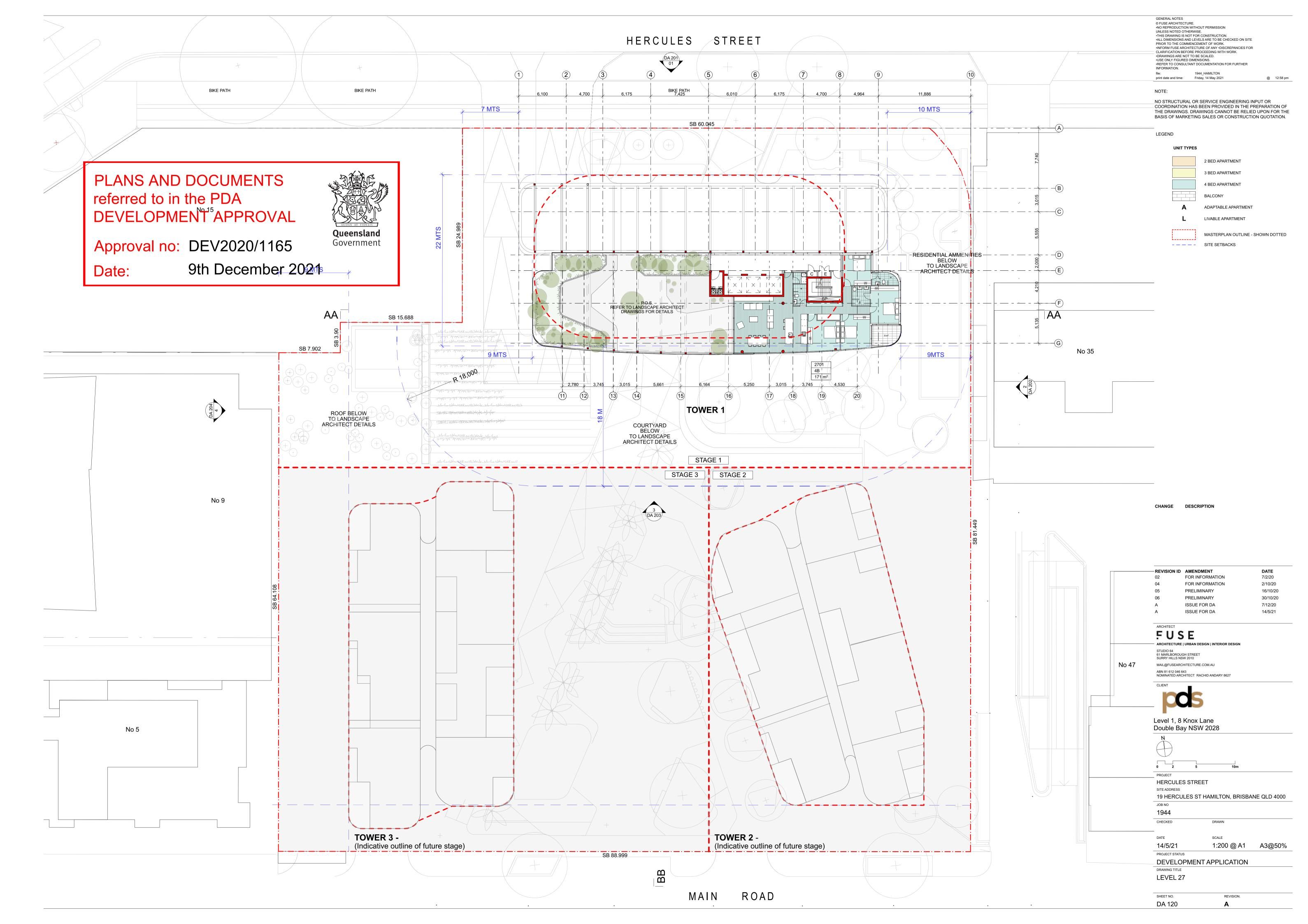


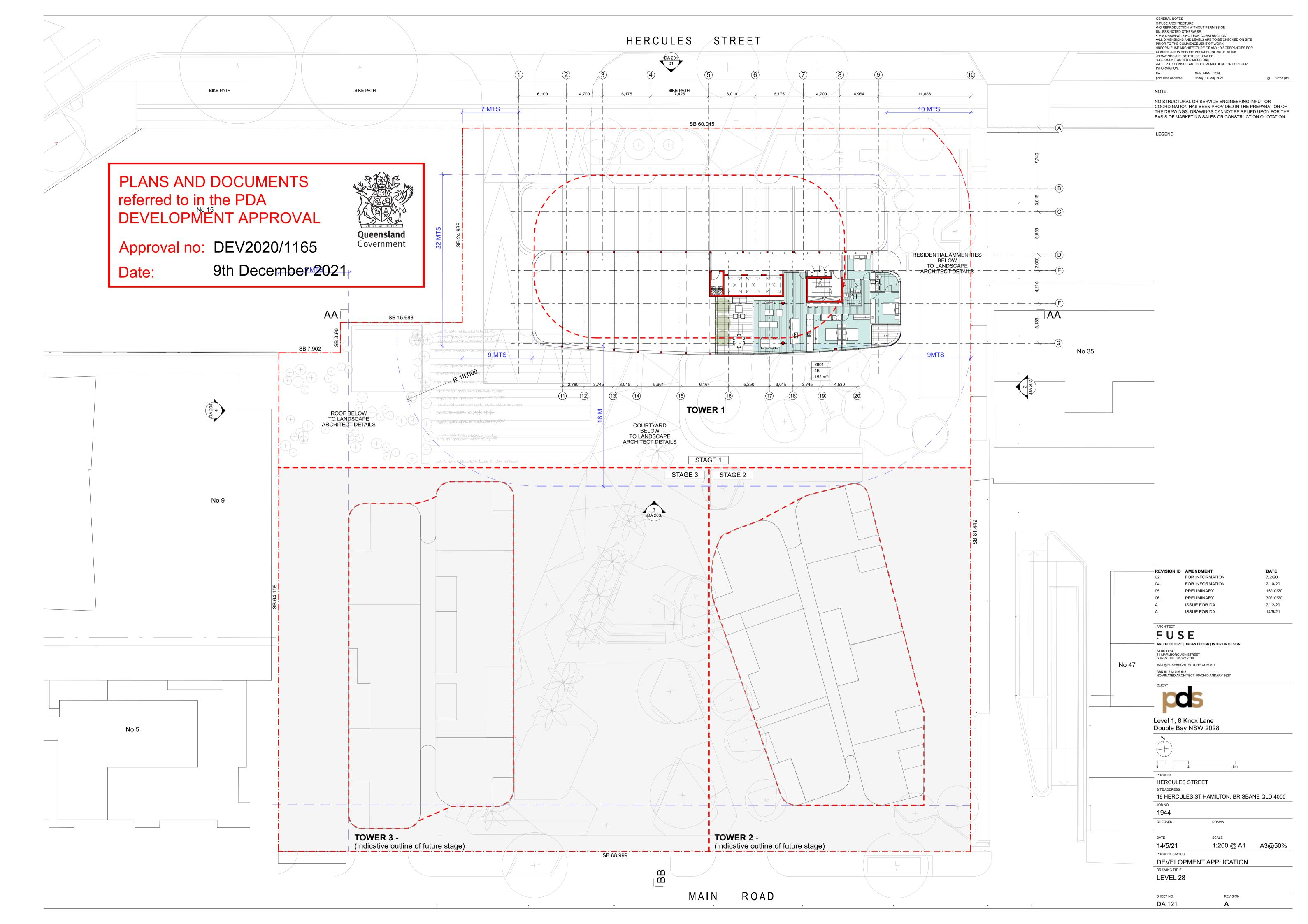


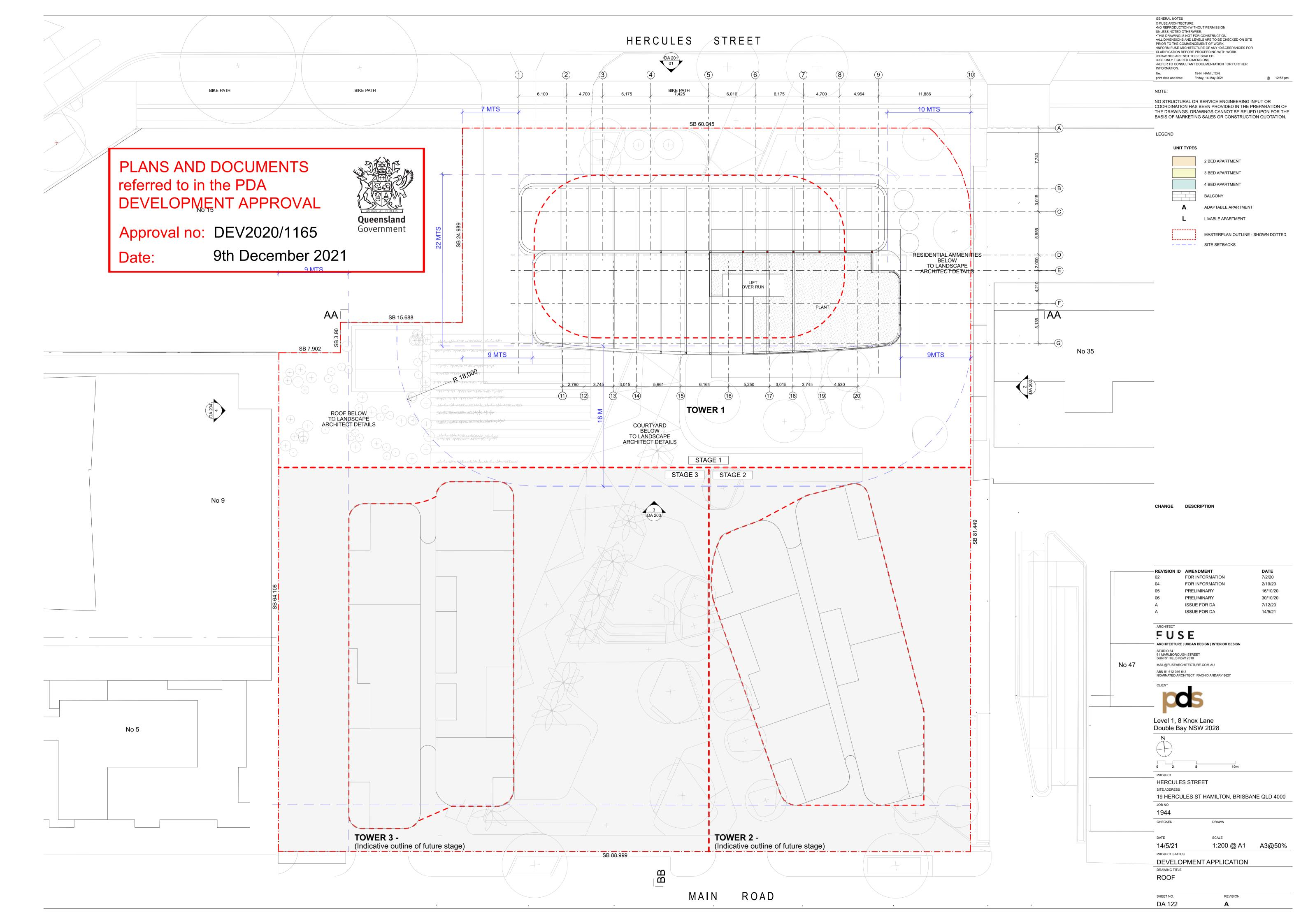









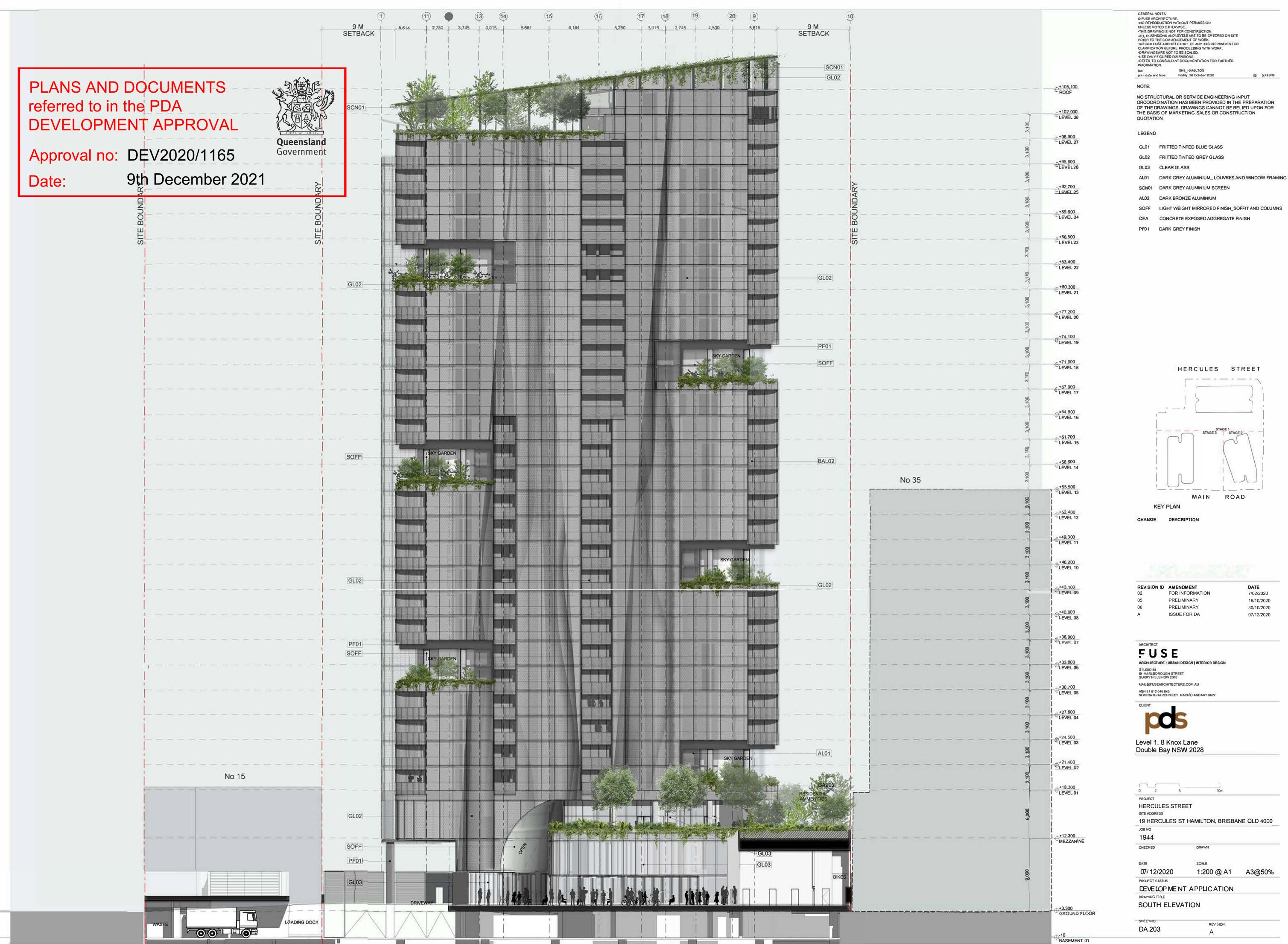








REVISION ID	AMENDMENT	DATE
02	FOR INFORMATION	7/02/2020
05	PRELIMINARY	16/10/2020
06	PRELIMINARY	30/10/2020
Α	ISSUE FOR DA	07/12/2020

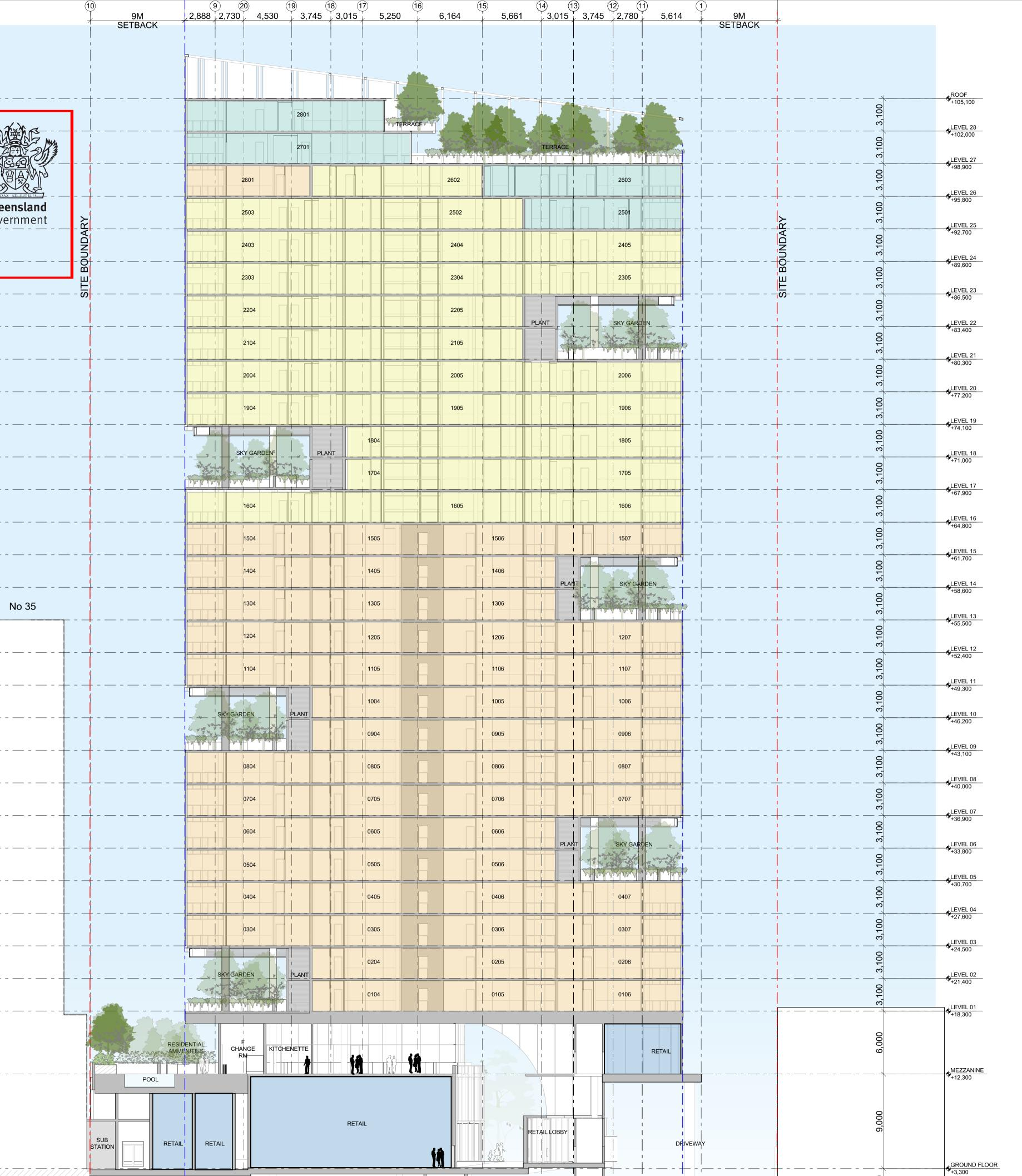




Approval no: DEV2020/1165

9th December 2021 Date:





BASEMENT 1

© FUSE ARCHITECTURE. •NO REPRODUCTION WITHOUT PERMISSION UNLESS NOTED OTHERWISE. UNLESS NOTED OTHERWISE.

•THIS DRAWING IS NOT FOR CONSTRUCTION.

•ALL DIMENSIONS AND LEVELS ARE TO BE CHECKED ON SITE PRIOR TO THE COMMENCEMENT OF WORK.

•INFORM FUSE ARCHITECTURE OF ANY •DISCREPANCIES FOR CLARIFICATION BEFORE PROCEEDING WITH WORK. •DRAWINGS ARE NOT TO BE SCALED. •USE ONLY FIGURED DIMENSIONS.

REFER TO CONSULTANT DOCUMENTATION FOR FURTHER INFORMATION.

print date and time: Monday, 7 December 2020

1944_HAMILTON

NO STRUCTURAL OR SERVICE ENGINEERING INPUT OR COORDINATION HAS BEEN PROVIDED IN THE PREPARATION OF THE DRAWINGS. DRAWINGS CANNOT BE RELIED UPON FOR THE BASIS OF MARKETING SALES OR CONSTRUCTION QUOTATION.

LEGEND

GL01 FRITTED TINTED BLUE GLASS

GL02 FRITTED TINTED GREY GLASS

DARK GREY ALUMINIUM_ LOUVRES AND WINDOW FRAMING

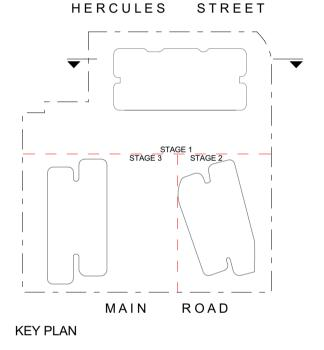
SCN01 DARK GREY ALUMINIUM SCREEN

DARK BRONZE ALUMINIUM

LIGHT WEIGHT MIRRORED FINISH_SOFFIT AND COLUMNS

CONCRETE EXPOSED AGGREGATE FINISH

PF01 DARK GREY FINISH



REVISION ID AMENDMENT FOR INFORMATION 7/02/2020 16/10/2020 PRELIMINARY PRELIMINARY 30/10/2020 ISSUE FOR DA 7/12/2020

FUSE ARCHITECTURE | URBAN DESIGN | INTERIOR DESIGN STUDIO 64 61 MARLBOROUGH STREET SURRY HILLS NSW 2010

MAIL@FUSEARCHITECTURE.COM.AU ABN 81 612 046 643 NOMINATED ARCHITECT RACHID ANDARY 8627



CHANGE DESCRIPTION

Level 1, 8 Knox Lane Double Bay NSW 2028


SECTION AA

SHEET NO.

DA 301

0 2 5	 10m	
PROJECT		
HERCULES STREET		
SITE ADDRESS		
19 HERCULES ST HA	MILTON, BRISBAN	NE QLD 4000
JOB NO		
1944		
CHECKED	DRAWN	
DATE	SCALE	
7/12/2020	1:200 @ A1	A3@50%
PROJECT STATUS		
DEVELOPMENT A	APPLICATION	
DRAWING TITLE		

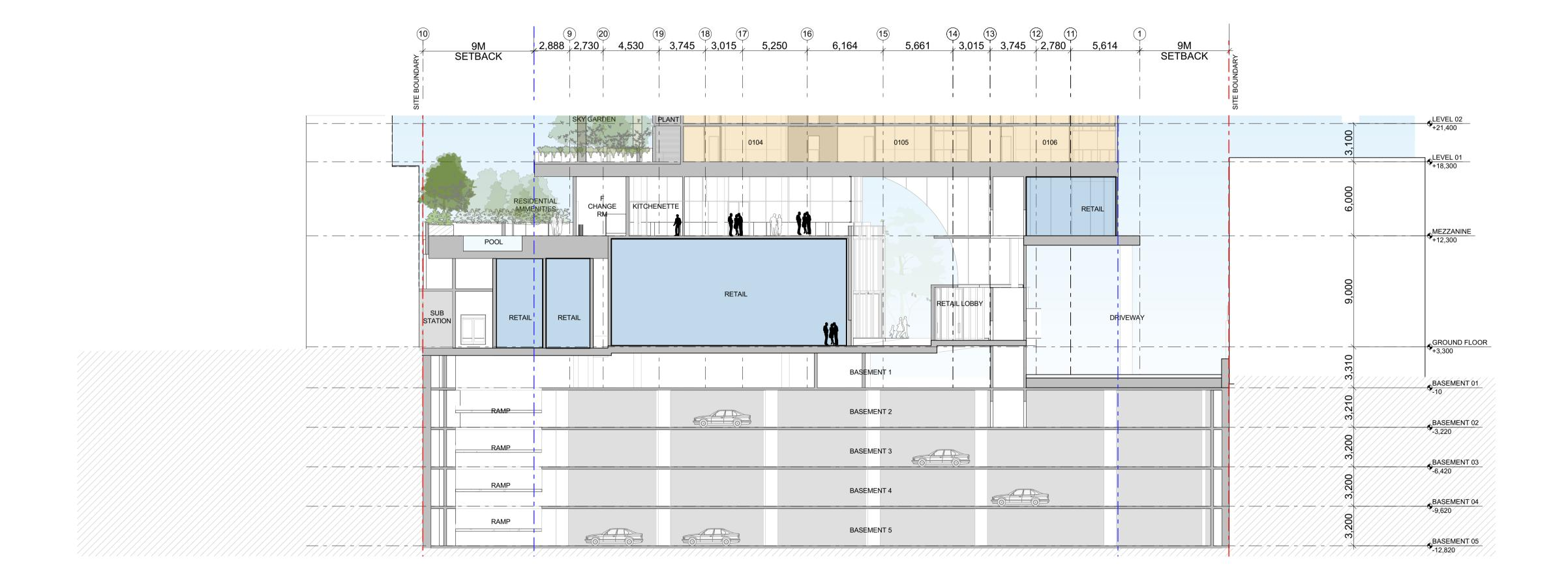
REVISION.





Approval no: DEV2020/1165

9th December 2021 Date:



© FUSE ARCHITECTURE. © FUSE ARCHITECTURE.

*NO REPRODUCTION WITHOUT PERMISSION
UNLESS NOTED OTHERWISE.

*THIS DRAWING IS NOT FOR CONSTRUCTION.

*ALL DIMENSIONS AND LEVELS ARE TO BE CHECKED ON SITE
PRIOR TO THE COMMENCEMENT OF WORK.

*INFORM FUSE ARCHITECTURE OF ANY *DISCREPANCIES FOR
CLARIFICATION BEFORE PROCEEDING WITH WORK.

*PRAWINGS ARE NOT TO BE SCALED.

*USE ONLY FIGURED DIMENSIONS.

•USE ONLY FIGURED DIMENSIONS. REFER TO CONSULTANT DOCUMENTATION FOR FURTHER INFORMATION. 1944 HAMILTON

print date and time: Monday, 7 December 2020

NO STRUCTURAL OR SERVICE ENGINEERING INPUT OR COORDINATION HAS BEEN PROVIDED IN THE PREPARATION OF THE DRAWINGS. DRAWINGS CANNOT BE RELIED UPON FOR THE BASIS OF MARKETING SALES OR CONSTRUCTION QUOTATION.

LEGEND

GL01 FRITTED TINTED BLUE GLASS

GL02 FRITTED TINTED GREY GLASS

GL03 CLEAR GLASS

DARK GREY ALUMINIUM_ LOUVRES AND WINDOW FRAMING

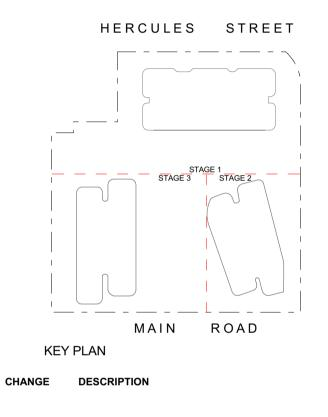
SCN01 DARK GREY ALUMINIUM SCREEN

AL02 DARK BRONZE ALUMINIUM

SOFF LIGHT WEIGHT MIRRORED FINISH_SOFFIT AND COLUMNS

CEA CONCRETE EXPOSED AGGREGATE FINISH

PF01 DARK GREY FINISH

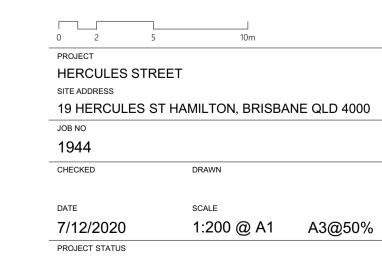


REVISION ID AMENDMENT ISSUE FOR DA 7/12/2020

FUSE ARCHITECTURE | URBAN DESIGN | INTERIOR DESIGN STUDIO 64 61 MARLBOROUGH STREET SURRY HILLS NSW 2010 MAIL@FUSEARCHITECTURE.COM.AU

ABN 81 612 046 643 NOMINATED ARCHITECT RACHID ANDARY 8627 CLIENT

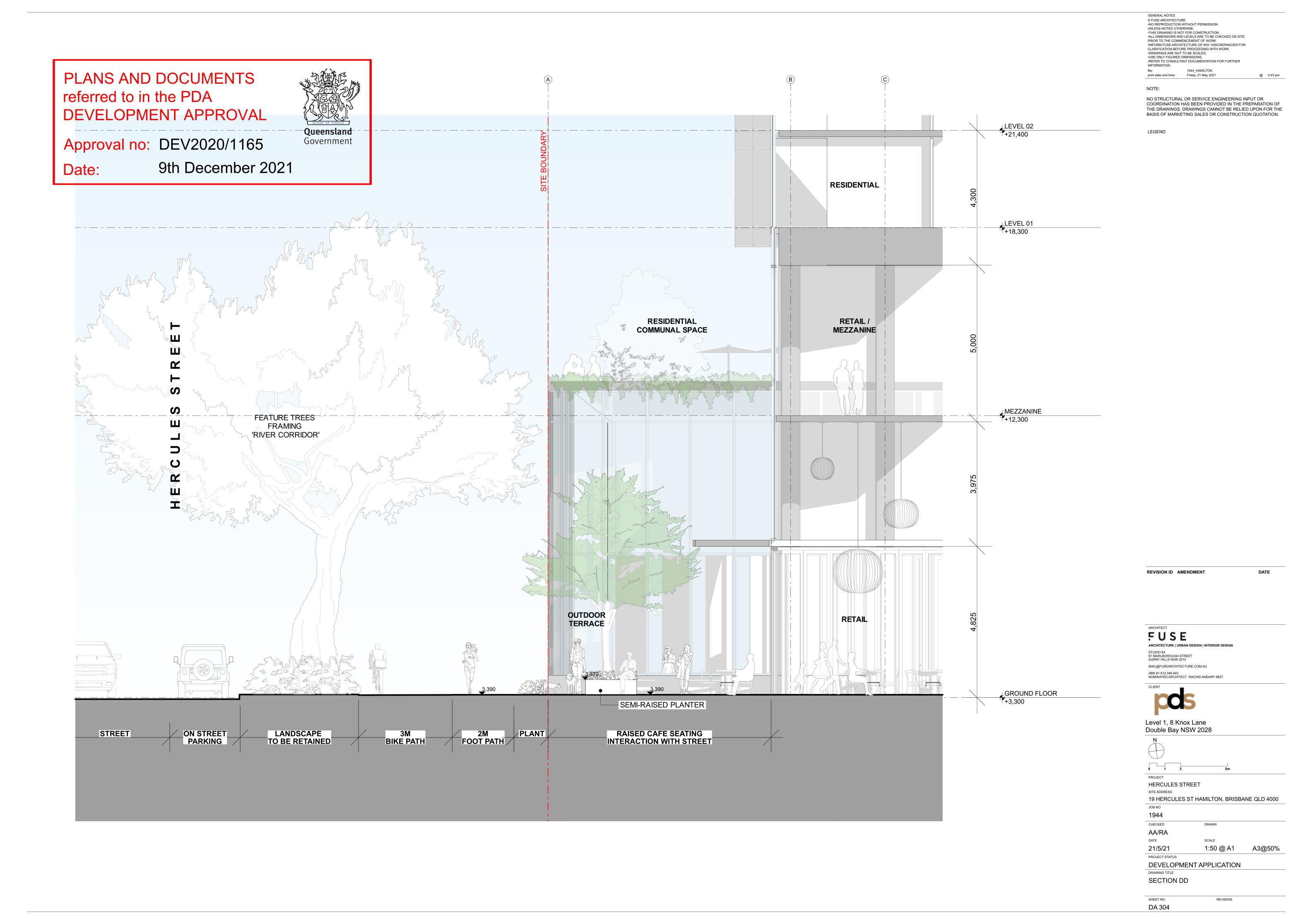
Level 1, 8 Knox Lane Double Bay NSW 2028

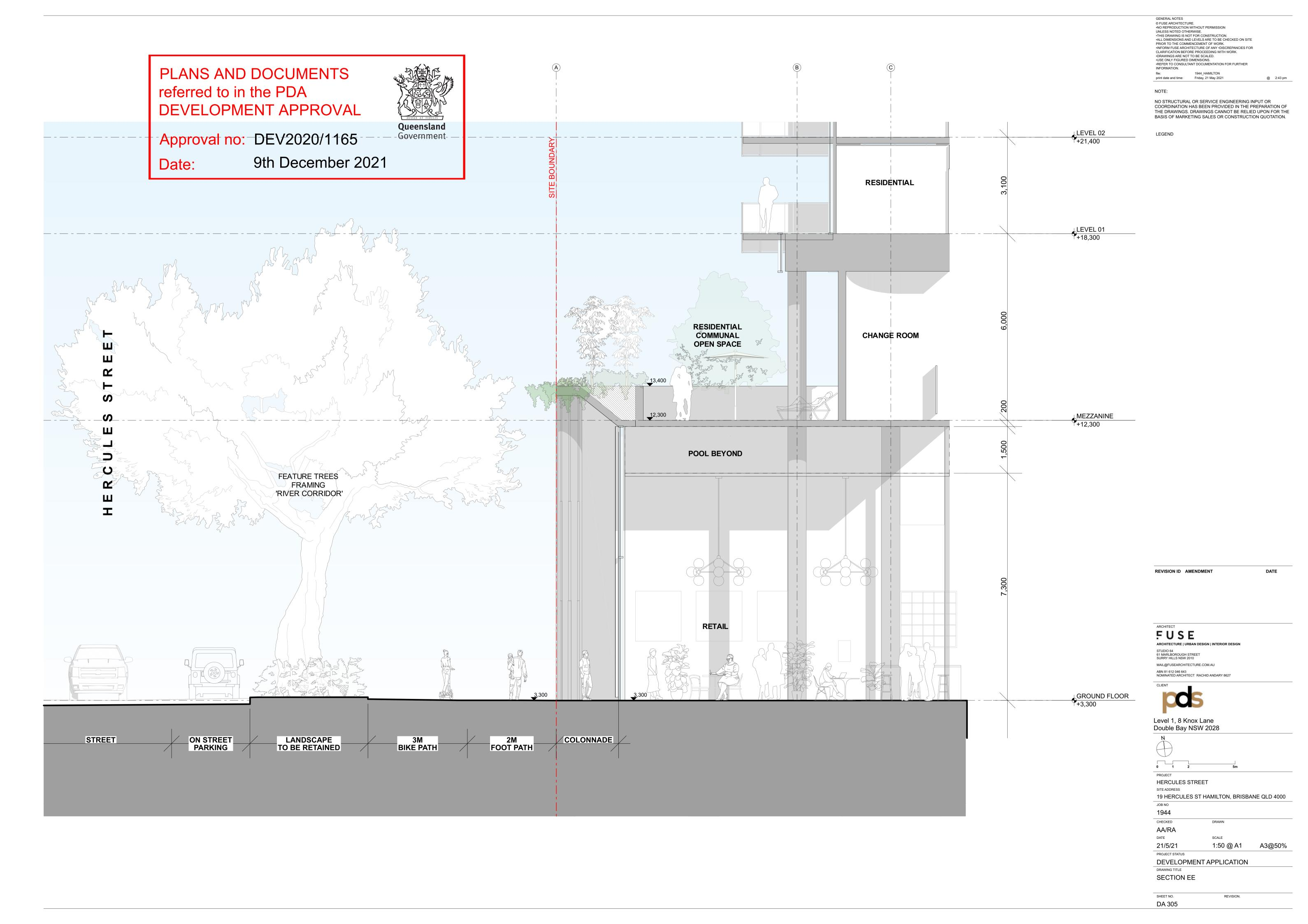


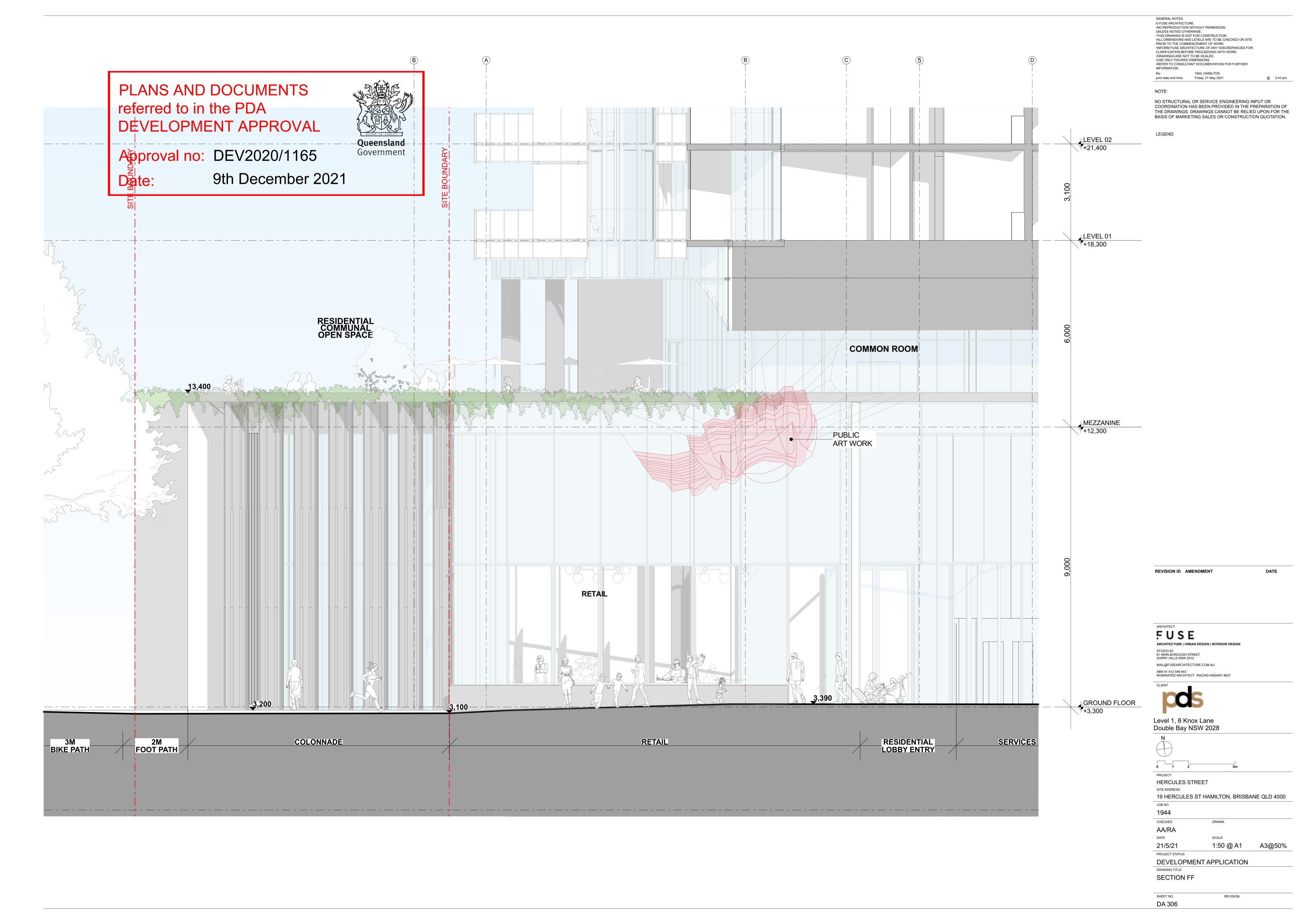
DEVELOPMENT APPLICATION DRAWING TITLE

SECTION CC

SHEET NO. REVISION. DA 303



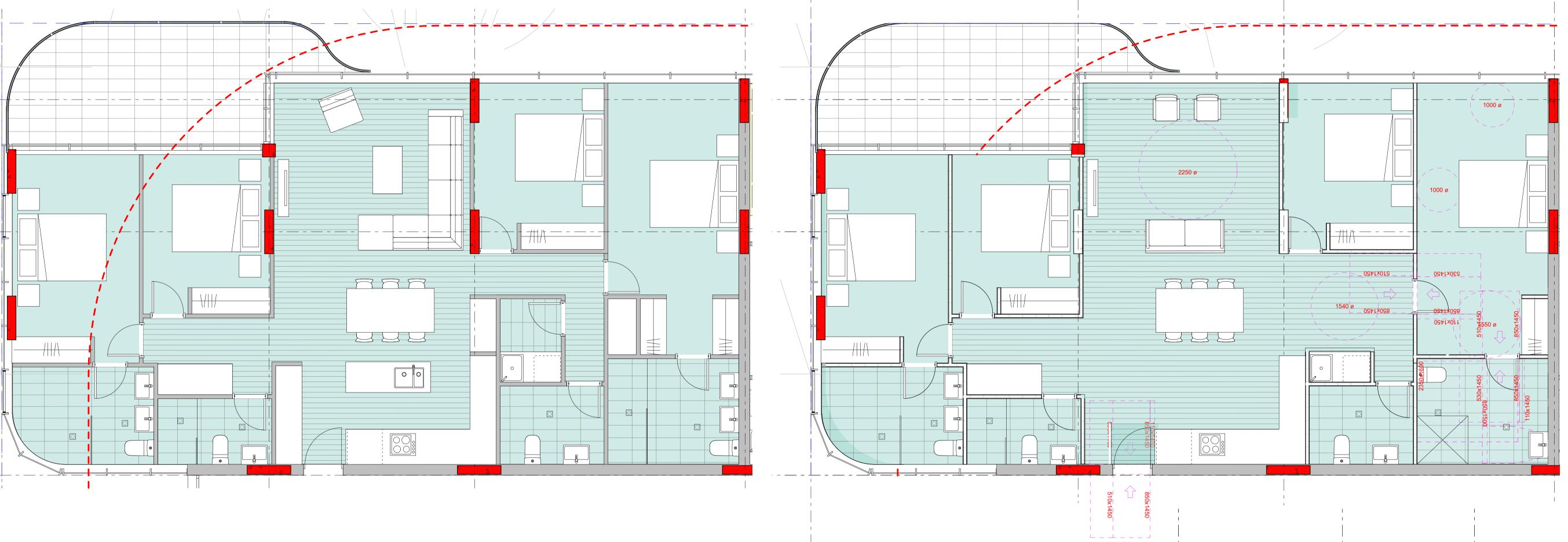




Queensland Government

Approval no: DEV2020/1165

9th December 2021 Date:



1 PRE ADAPTATION
1:50

POST ADAPTATION

1:50

GENERAL NOTES

© FUSE ARCHITECTURE.

*NO REPRODUCTION WITHOUT PERMISSION
UNLESS NOTED OTHERWISE.

*THIS DRAWING IS NOT FOR CONSTRUCTION.

*ALL DIMENSIONS AND LEVELS ARE TO BE CHECKED ON SITE
PRIOR TO THE COMMENCEMENT OF WORK.

*INFORM FUSE ARCHITECTURE OF ANY *DISCREPANCIES FOR
CLARIFICATION BEFORE PROCEEDING WITH WORK.

*PRAWINGS ARE NOT TO BE SCALED.

*USE ONLY FIGURED DIMENSIONS.

*REFER TO CONSULTANT DOCUMENTATION FOR FURTHER
INFORMATION.

file:

1944 HAMILTON

file: 1944_HAMILTON print date and time: Monday, 7 December 2020

NO STRUCTURAL OR SERVICE ENGINEERING INPUT OR COORDINATION HAS BEEN PROVIDED IN THE PREPARATION OF THE DRAWINGS. DRAWINGS CANNOT BE RELIED UPON FOR THE BASIS OF MARKETING SALES OR CONSTRUCTION QUOTATION.

LEGEND

VISION ID	AMENDMENT	DATE
	FOR INFORMATION	7/02/2020
	PRELIMINARY	16/10/2020
	PRELIMINARY	30/10/2020
	ISSUE FOR DA	7/12/2020

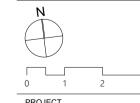
FUSE ARCHITECTURE | URBAN DESIGN | INTERIOR DESIGN

STUDIO 64 61 MARLBOROUGH STREET SURRY HILLS NSW 2010

MAIL@FUSEARCHITECTURE.COM.AU ABN 81 612 046 643 NOMINATED ARCHITECT RACHID ANDARY 8627



Level 1, 8 Knox Lane Double Bay NSW 2028



HERCULES STREET

19 HERCULES ST HAMILTON, BRISBANE QLD 4000

1944 CHECKED

7/12/2020 1:50 @ A1

DEVELOPMENT APPLICATION

ADAPTABLE UNIT

SHEET NO. DA 401

REVISION.

A3@50%



15 GFA - LEVEL 28

GFA - LEVEL 27
1:500

GFA - LEVEL 26

GENERAL NOTES © FUSE ARCHITECTURE. •NO REPRODUCTION WITHOUT PERMISSION UNLESS NOTED OTHERWISE. • THIS DRAWING IS NOT FOR CONSTRUCTION.
• ALL DIMENSIONS AND LEVELS ARE TO BE CHECKED ON SITE PRIOR TO THE COMMENCEMENT OF WORK.

INFORM FUSE ARCHITECTURE OF ANY IDISCREPANCIES FOR CLARIFICATION BEFORE PROCEEDING WITH WORK. •DRAWINGS ARE NOT TO BE SCALED. •USE ONLY FIGURED DIMENSIONS.

REFER TO CONSULTANT DOCUMENTATION FOR FURTHER INFORMATION.

1944 HAMILTON Monday, 7 December 2020

NO STRUCTURAL OR SERVICE ENGINEERING INPUT OR COORDINATION HAS BEEN PROVIDED IN THE PREPARATION OF THE DRAWINGS. DRAWINGS CANNOT BE RELIED UPON FOR THE BASIS OF MARKETING SALES OR CONSTRUCTION QUOTATION.

RESIDENTIAL GFA		Areas GFA RETAIL	
LEVEL	TOTAL m2	LEVEL	TOTAL m2
LEVEL 01	746	GROUND FLOOR	851
LEVEL 02	746	M2	244
LEVEL 03	835	MEZZANINE	337
LEVEL 04	835		1,432 m²
LEVEL 05	748		
LEVEL 06	748		
LEVEL 07	835	TOTAL GFA: 21	,530 SQM
LEVEL 08	835		
LEVEL 09	746		
LEVEL 10	746		
LEVEL 11	835		
LEVEL 12	835		
LEVEL 13	748		
LEVEL 14	748		
LEVEL 15	835		
LEVEL 16	842		
LEVEL 17	724		
LEVEL 18	724		
LEVEL 19	842		
LEVEL 20	842		
LEVEL 21	723		
LEVEL 22	723		
LEVEL 23	752		
LEVEL 24	712		
LEVEL 25	537		
LEVEL 26	455		
LEVEL 27	208		
LEVEL 28	191		
	20,096 m²		

REVISION ID	AMENDMENT	DATE
02	FOR INFORMATION	7/02/2020
05	PRELIMINARY	16/10/2020
06	PRELIMINARY	30/10/2020
Α	ISSUE FOR DA	7/12/2020

FUSE

STUDIO 64 61 MARLBOROUGH STREET SURRY HILLS NSW 2010



Level 1, 8 Knox Lane Double Bay NSW 2028

PLANS AND DOCUMENTS referred to in the PDA **DEVELOPMENT APPROVAL**

Approval no: DEV2020/1165

9th December 2021 Date:

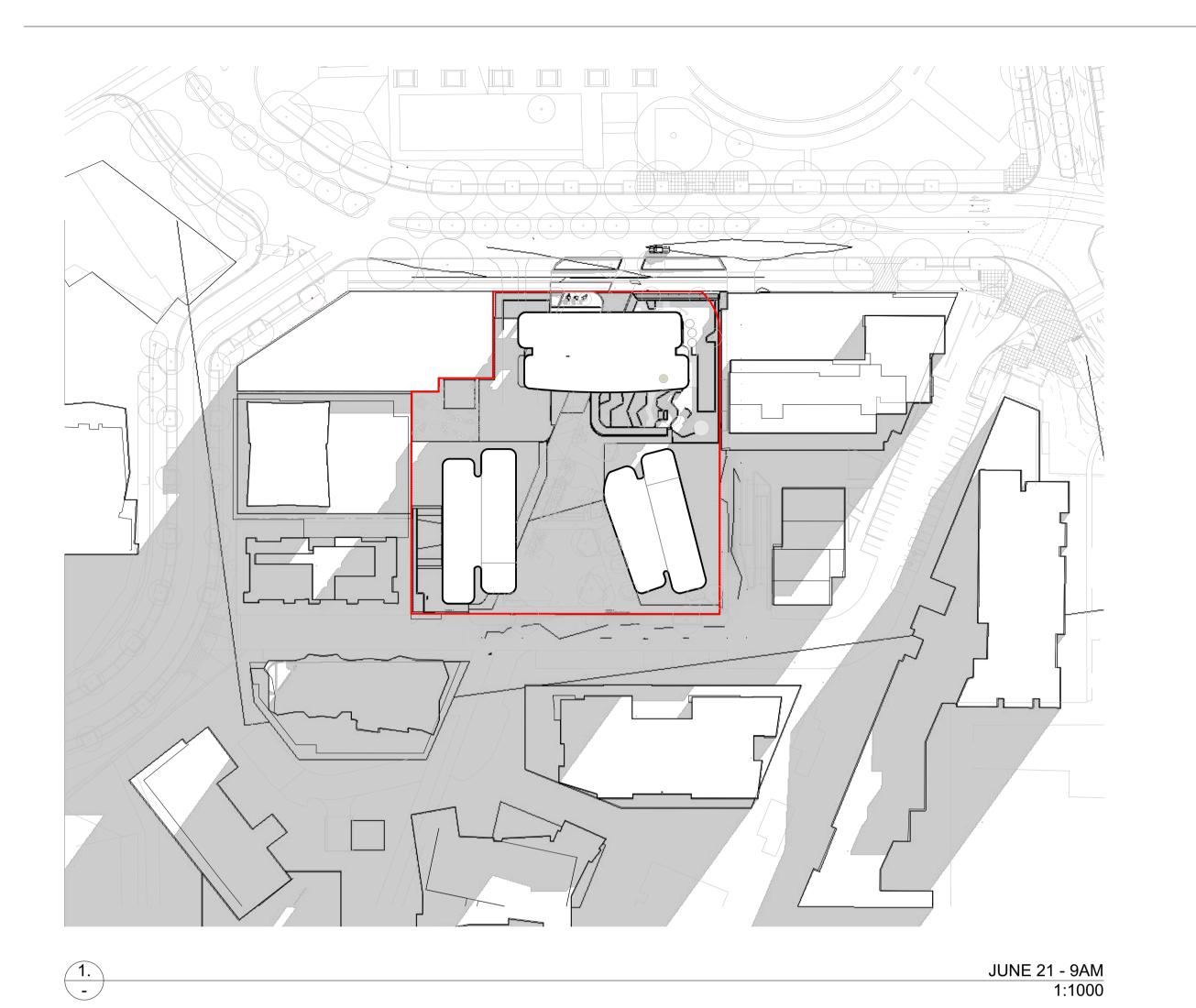


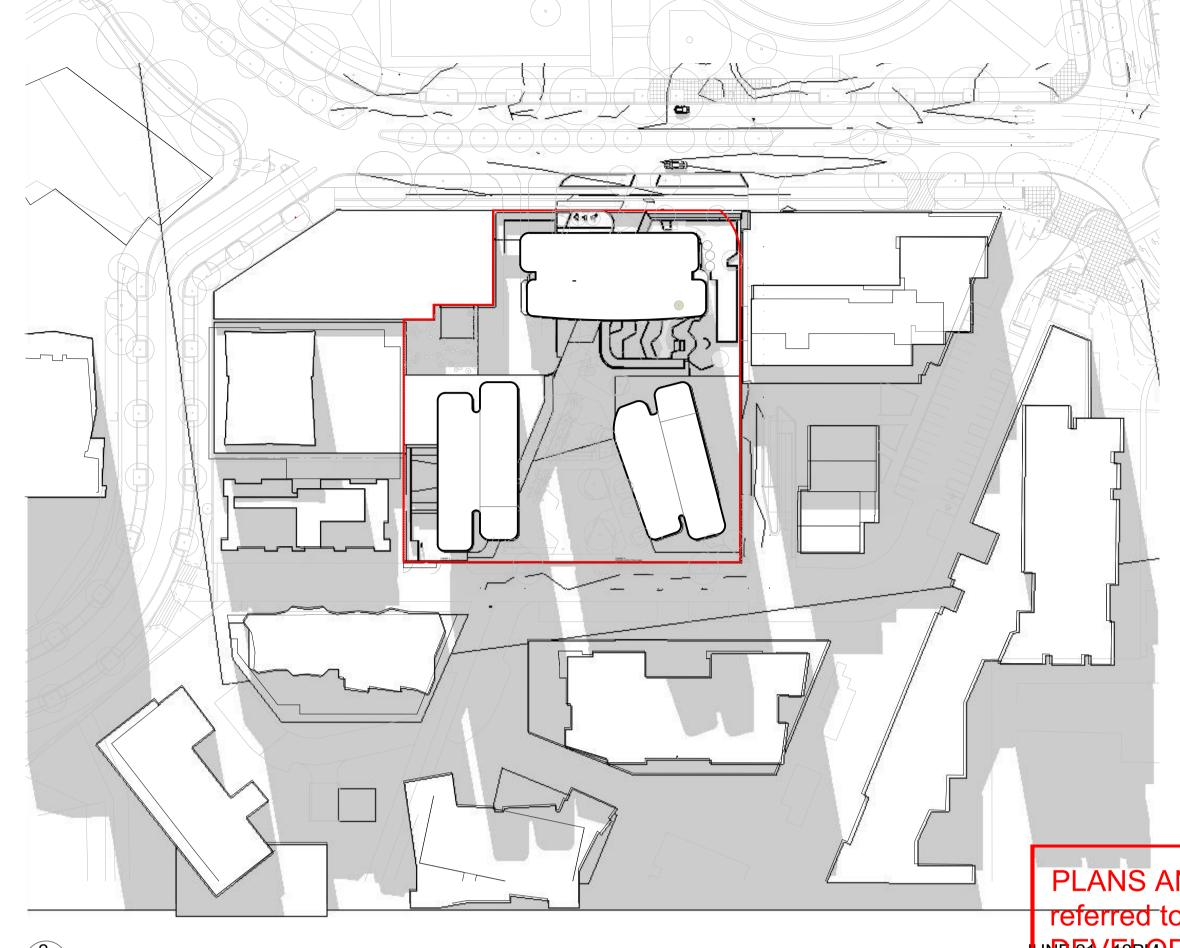
PROJECT	
HERCULES STREET	
SITE ADDRESS	
19 HERCULES ST HAMILTON	, BRISBANE QLD
JOB NO	
1944	
CHECKED DRAWN	

1:500 @ A1 7/12/2020

DEVELOPMENT APPLICATION AREA CALCULATIONS DIAGRAMS

REVISION. DA 402





GENERAL NOTES

© FUSE ARCHITECTURE.

*NO REPRODUCTION WITHOUT PERMISSION
UNLESS NOTED OTHERWISE.

*THIS DRAWING IS NOT FOR CONSTRUCTION.

*ALL DIMENSIONS AND LEVELS ARE TO BE CHECKED ON SITE
PRIOR TO THE COMMENCEMENT OF WORK.

*INFORM FUSE ARCHITECTURE OF ANY DISCREPANCIES FOR
CLARIFICATION BEFORE PROCEEDING WITH WORK.

*DRAWINGS ARE NOT TO BE SCALED.

*USE ONLY FIGURED DIMENSIONS.

*REFER TO CONSULTANT DOCUMENTATION FOR FURTHER
INFORMATION.

file:

1944_HAMILTON file: 1944_HAMILTON print date and time: Monday, 7 December 2020

NO STRUCTURAL OR SERVICE ENGINEERING INPUT OR COORDINATION HAS BEEN PROVIDED IN THE PREPARATION OF THE DRAWINGS. DRAWINGS CANNOT BE RELIED UPON FOR THE BASIS OF MARKETING SALES OR CONSTRUCTION QUOTATION.

Queensland Government

LEGEND

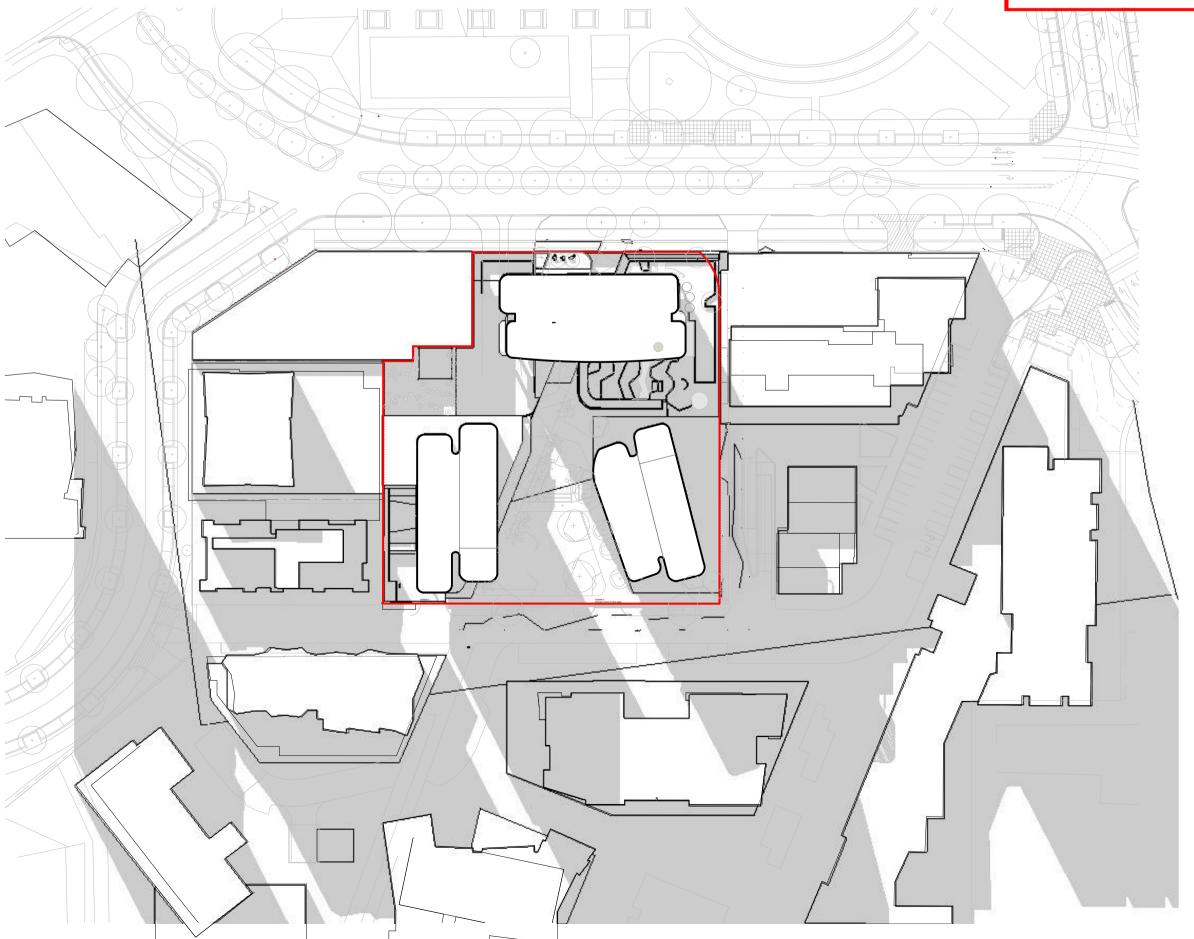
PLANS AND DOCUMENTS referred to in the PDA JUNDENT APPROVAL
1:1000

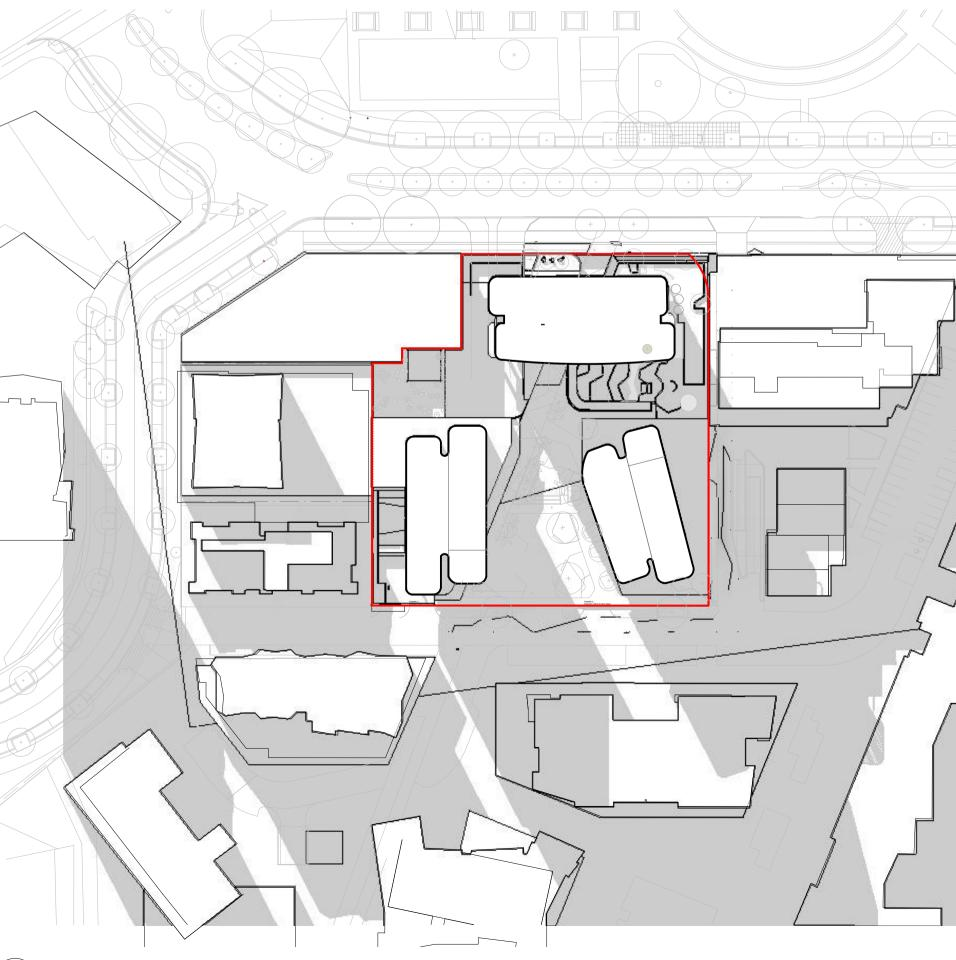
Approval no: DEV2020/1165

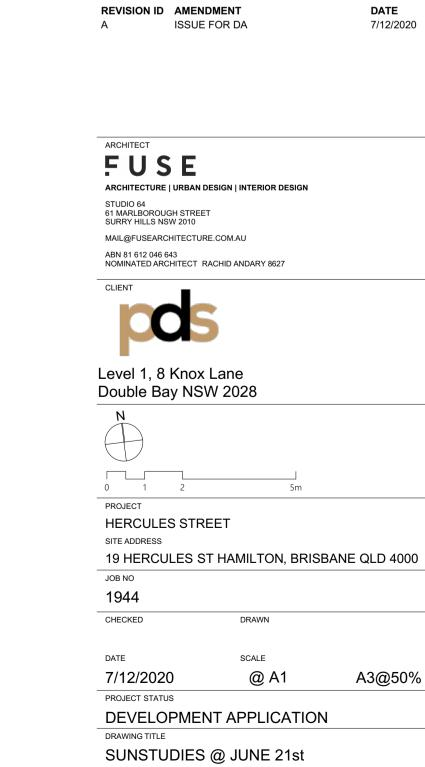
JUNE 21 - 1PM

1:1000

9th December 2021 Date:



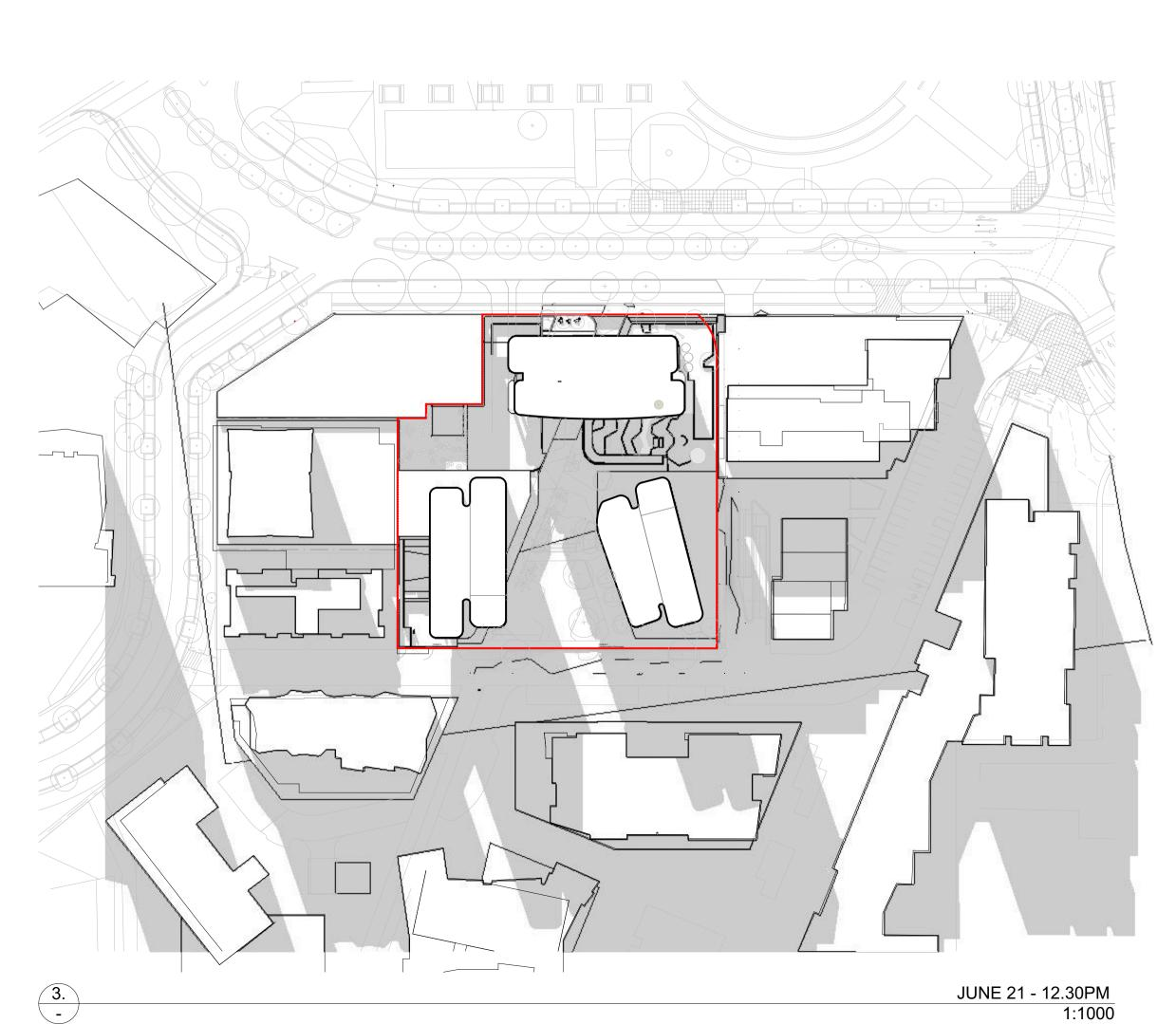


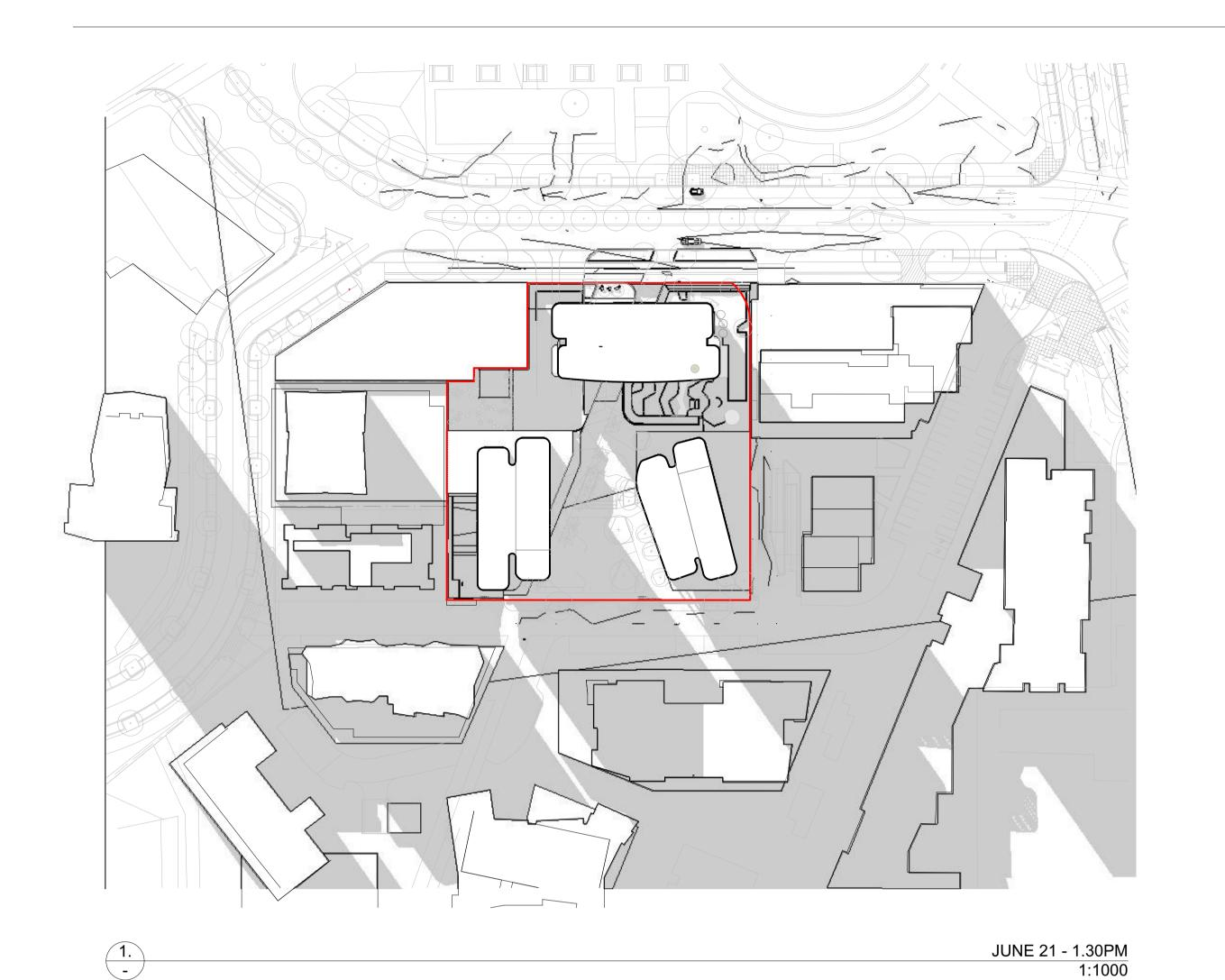


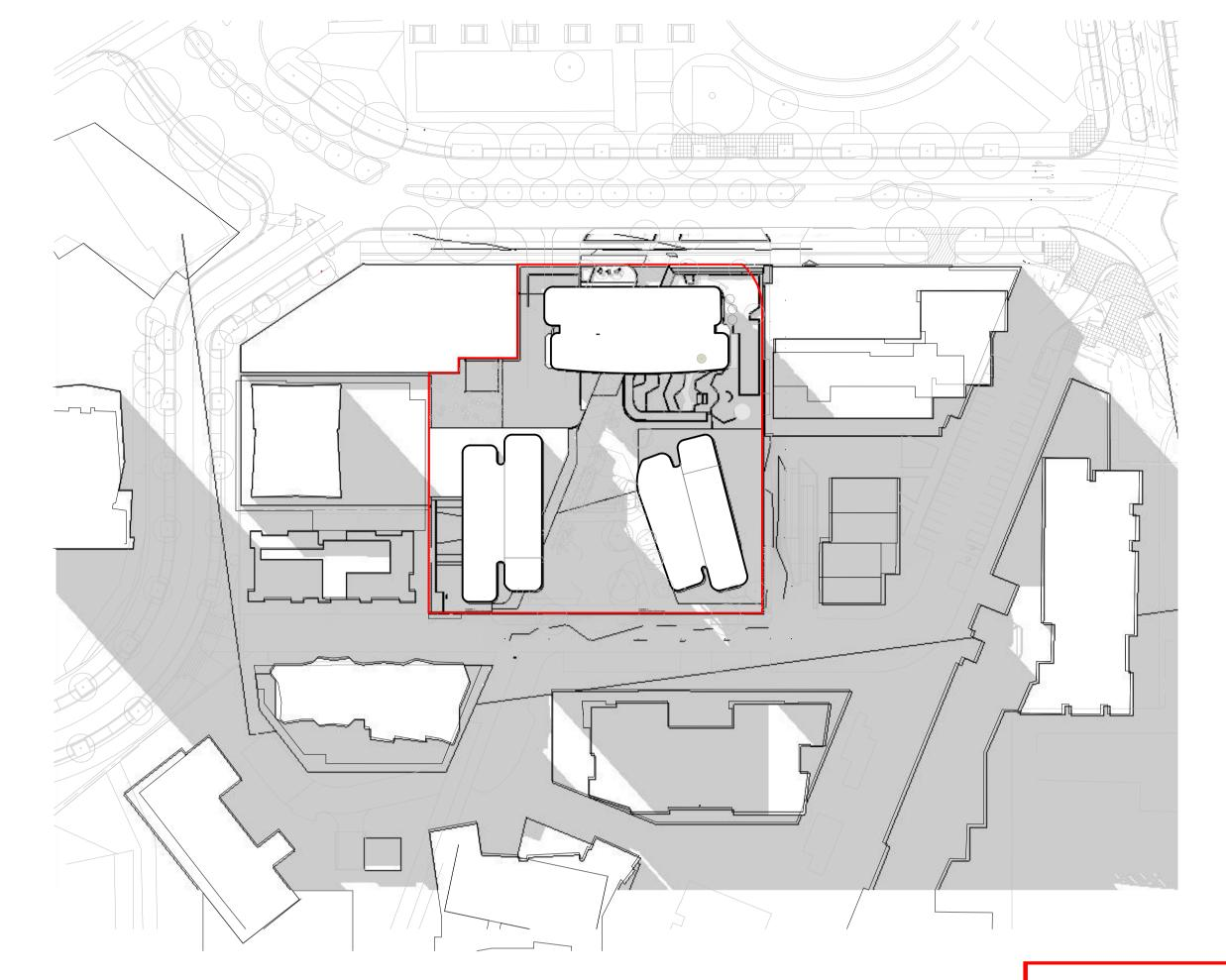
REVISION.

SHEET NO.

DA 403







GENERAL NOTES

© FUSE ARCHITECTURE.

*NO REPRODUCTION WITHOUT PERMISSION
UNLESS NOTED OTHERWISE.

*THIS DRAWING IS NOT FOR CONSTRUCTION.

*ALL DIMENSIONS AND LEVELS ARE TO BE CHECKED ON SITE
PRIOR TO THE COMMENCEMENT OF WORK.

*INFORM FUSE ARCHITECTURE OF ANY DISCREPANCIES FOR
CLARIFICATION BEFORE PROCEEDING WITH WORK.

*DRAWINGS ARE NOT TO BE SCALED.

*USE ONLY FIGURED DIMENSIONS.

*REFER TO CONSULTANT DOCUMENTATION FOR FURTHER
INFORMATION.

file:

1944_HAMILTON

file: 1944_HAMILTON print date and time: Monday, 7 December 2020

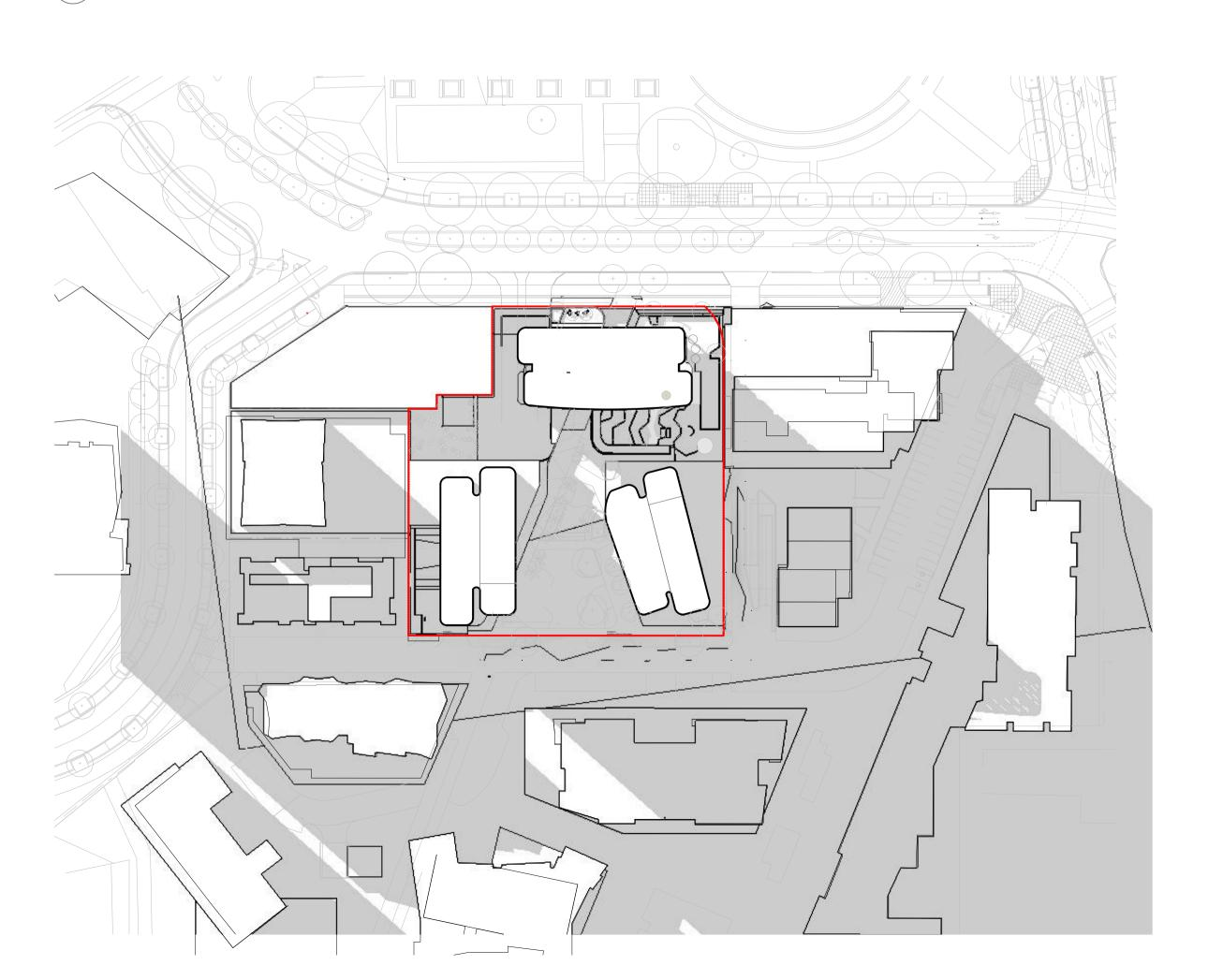
NO STRUCTURAL OR SERVICE ENGINEERING INPUT OR COORDINATION HAS BEEN PROVIDED IN THE PREPARATION OF THE DRAWINGS. DRAWINGS CANNOT BE RELIED UPON FOR THE BASIS OF MARKETING SALES OR CONSTRUCTION QUOTATION.

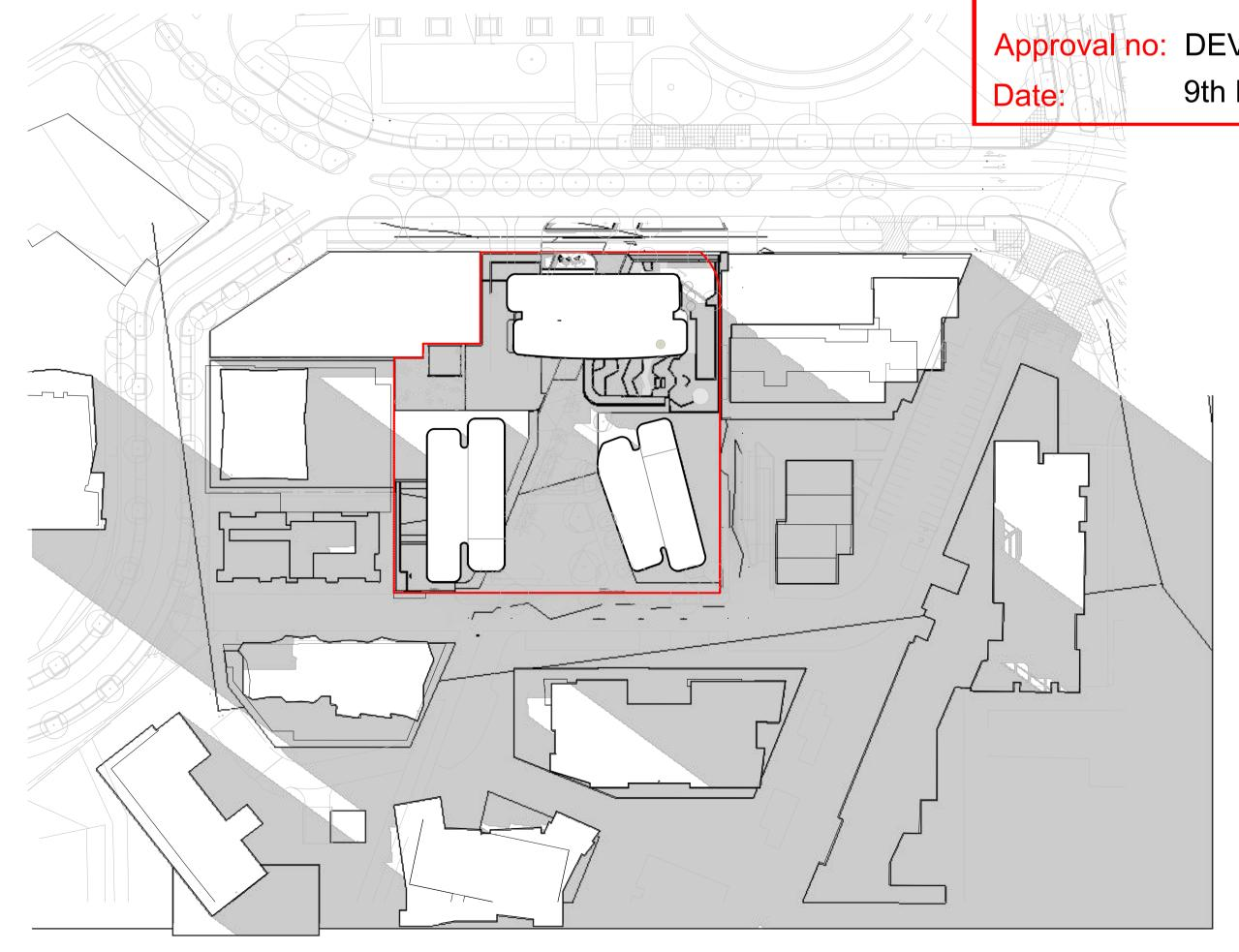
LEGEND

PUNAMSPAND DOCUMENTS
referred to in the PDA DEVELOPMENT APPROVAL

Approval no: DEV2020/1165

9th December 2021





FUSE STUDIO 64 61 MARLBOROUGH STREET SURRY HILLS NSW 2010 MAIL@FUSEARCHITECTURE.COM.AU ABN 81 612 046 643 NOMINATED ARCHITECT RACHID ANDARY 8627 Level 1, 8 Knox Lane Double Bay NSW 2028 HERCULES STREET 19 HERCULES ST HAMILTON, BRISBANE QLD 4000 1944 CHECKED 7/12/2020 PROJECT STATUS DEVELOPMENT APPLICATION

REVISION IDA MENDMENT
ISSUE FOR DA

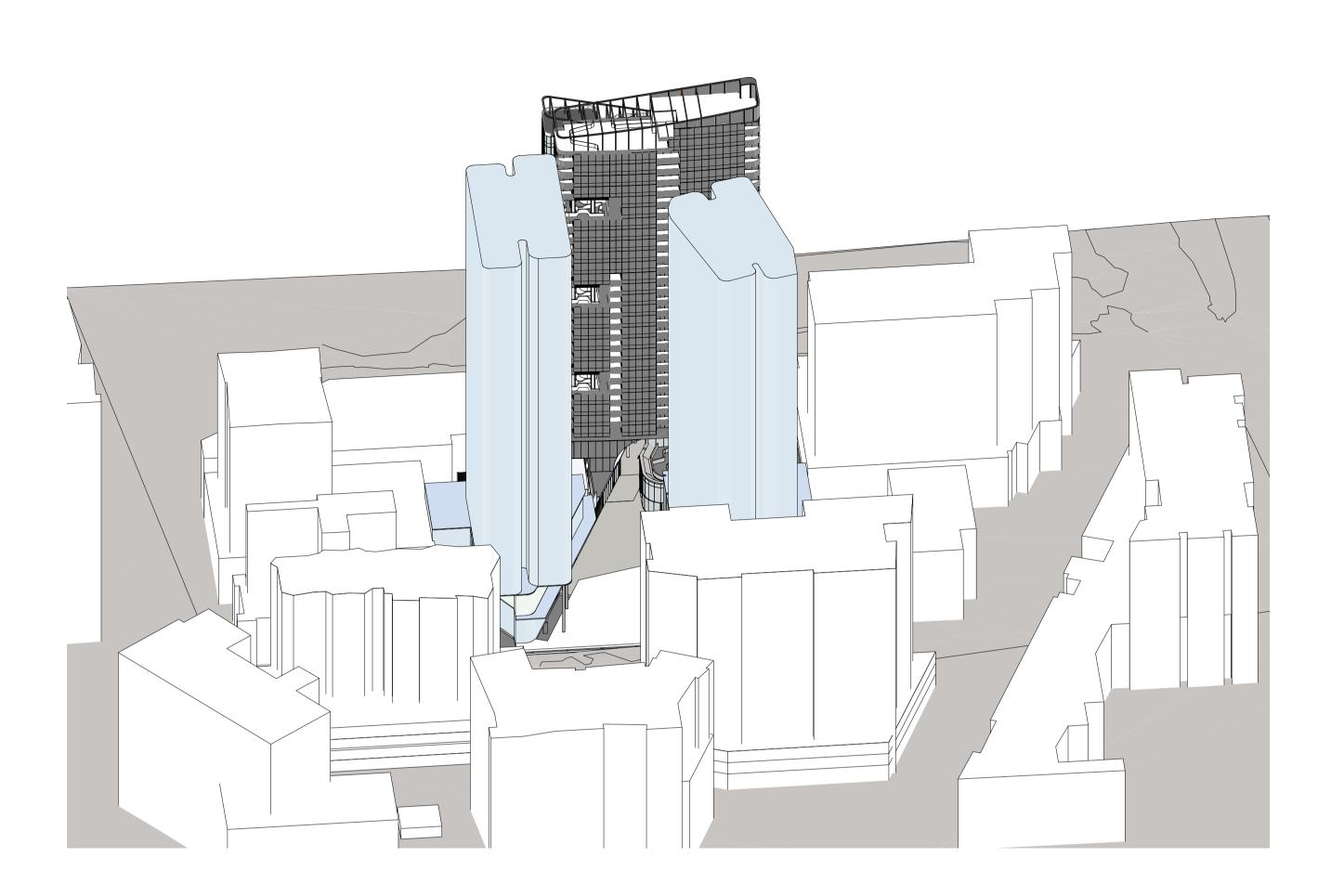
DATE 7/12/2020

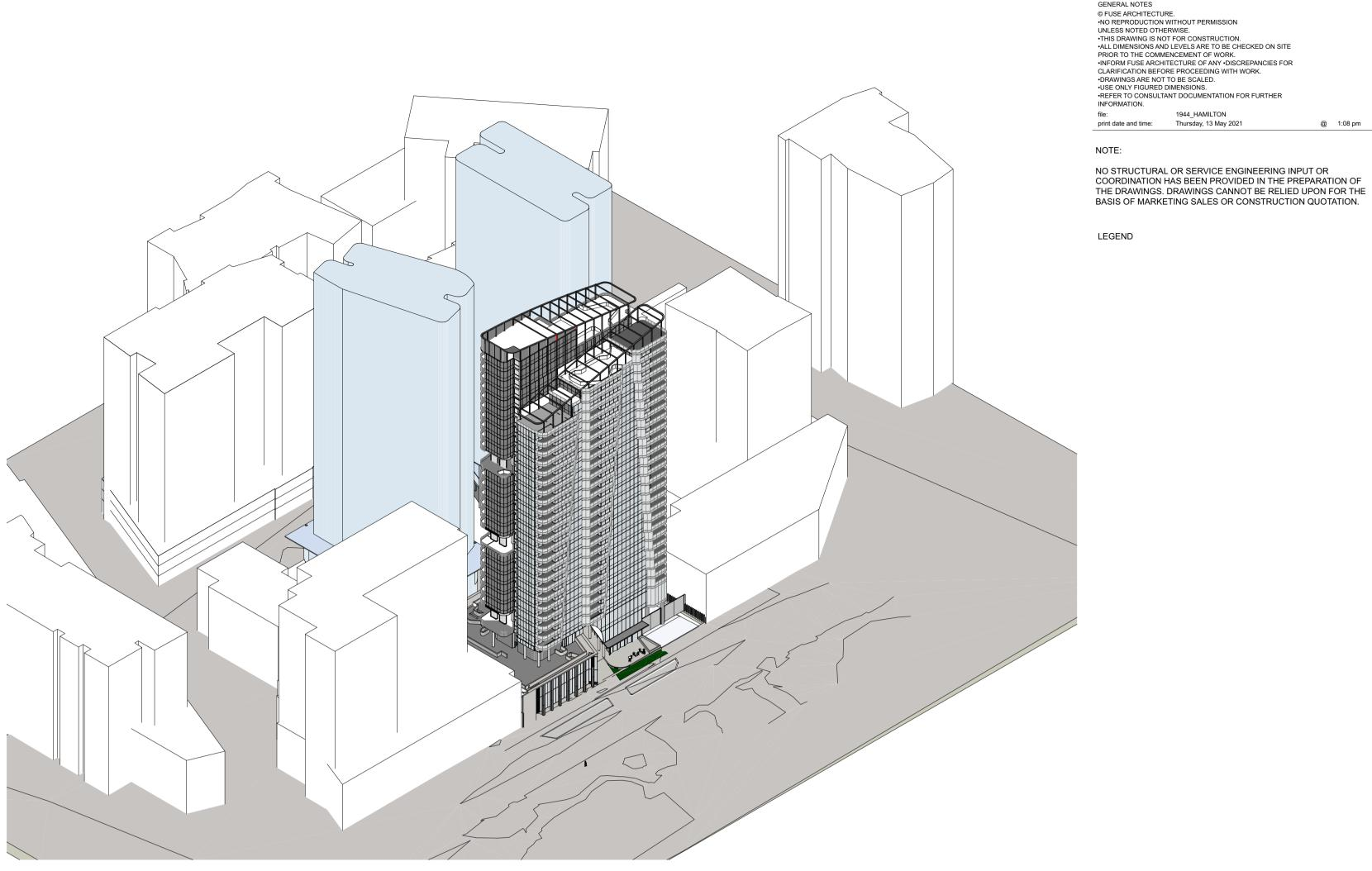
JUNE 21 - 2.30PM

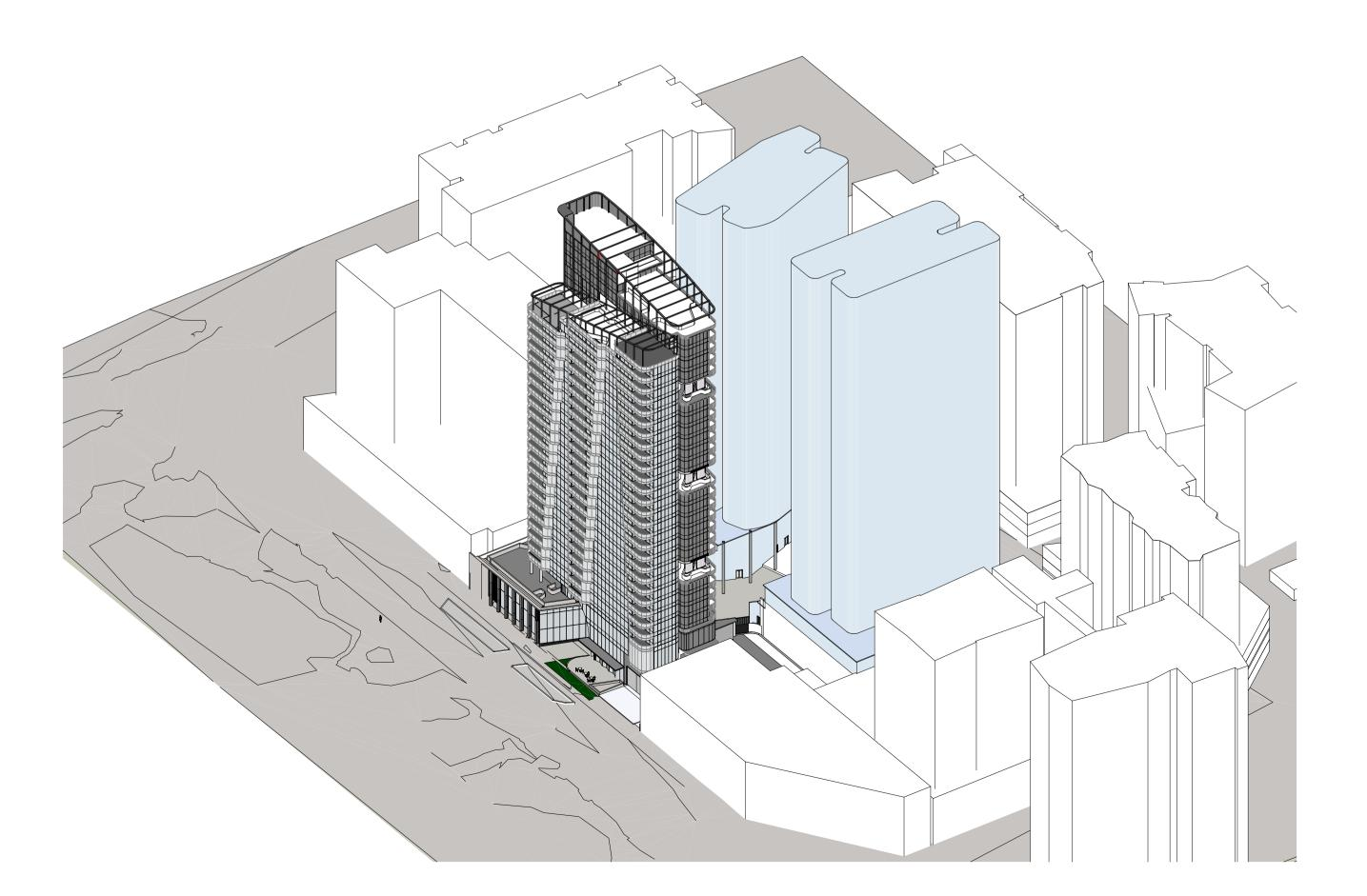
1:1000

JUNE 21 - 3PM 1:1000 SUNSTUDIES @ JUNE 21st

SHEET NO. REVISION. DA 404







Approval no: DEV2020/1165

9th December 2021 Date:



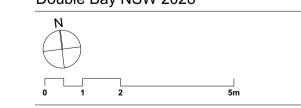
REVISION ID AMENDMENT

GENERAL NOTES

FUSE STUDIO 64 61 MARLBOROUGH STREET SURRY HILLS NSW 2010



Level 1, 8 Knox Lane Double Bay NSW 2028



HERCULES STREET

19 HERCULES ST HAMILTON, BRISBANE QLD 4000

13/5/21 1:1000 @ A1 A3@50%

DEVELOPMENT APPLICATION

CONTEXTUAL RELATIONSHIP

DA 405

